



Masonite in the UK has brought together a collection of industryleading manufacturers to offer an inspirational range of internal and external doors and doorset solutions that will help you define the contemporary spaces of today and tomorrow. Whether you're looking for latest trends, the most practical fittings or the most realistic price point, with Masonite there is no compromise.



It's not just a door. It's a first impression. It's a key piece of furniture. It's a connection to the world.

That's why at Masonite, we don't compromise.

Inspiring designs made by experienced manufacturers.

Ready to help you define your space.

# About Us7Doors8+ Portfolio Premium Veneer12+ Premdor Standard Veneer18+ Premdor Moulded24+ Premdor Moulded Glazed34+ Premdor Paint Grade44+ Premdor External Flush47+ Premdor Glazed Fire Doors48Internal Doorsets | DorFab56External Doorsets | DorFab66French and Folding Doorsets82Technical Information90




### Product Categories

Masonite in the UK offer a wide range of products for every application designed with your needs in mind.

Use this quick reference guide to browse our product categories to help you find the right product solution to get your project started.

Portfolio Premium Veneer








### Premdor Paint Grade Premdor External Flush





P38

P39

P42

P40 & P41



Premdor Glazed Fire Doors



### Innovation and Experience

Spanning over 90 years, our heritage in design and manufacturing gives us the skill and expertise we need to explore new ways of working in the commercial, residential and leisure sectors. By showcasing the latest production innovations whilst maintaining our reputation for service and delivery excellence, we can continue to shape and lead the manufacturing industry.

### The Masonite UK Family

We've brought the industry expertise of leading manufacturers under one roof.

### **Internal Doors**

Premdor<sup>®</sup> Doors

**Portfolio** Premium Veneer Doors

**DorFab** Internal & Apartment Entrance Doorsets

### **External Doors**

**Door-Stop International**<sup>®</sup> Composite Doorsets

Solidor<sup>®</sup> Composite Doorsets

# Defining Doors

Doors are one of the prime design elements in a home, office or commercial building.



PORTFOLIO PREMIUM VENEER

### PREMDOR STANDARD VENEER

PREMDOR MOULDED

P24

Our doors offer the versatility and high-quality finish you'd expect from a market-leading brand. Veneered, moulded, glazed or pre-hung doorsets ready to express your individual style.



### PREMDOR MOULDED GLAZED

P34

### PREMDOR PAINT GRADE DOORS

P44



# Restyling your interior? The first step is research.

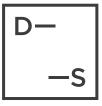
With so many inspiring interiors out there along with masses of information on the latest styles and trends, what once was an exciting prospect can quickly transform into a daunting task.

That's where we can help.

With no plan and products, there's no progress. Offering instant access to interior design expertise, Defining Spaces provides the guidance you need to explore your way through each trend.

Get the latest trend insights in the form of blogs, videos and carefully curated images. Most importantly, find out how you can 'get the look' and apply it to your space with exclusive access to featured products and how to buy. With every month unlocking additional assets for each trend launched throughout the year, we will help you to bring inspiration home.

# Get inspired and visit defining-spaces.co.uk



Defining Spaces







### Portfolio Premium Veneer

Portfolio is a range of interior doors made with the idea of 'more' in mind. With veneers hand-crafted in Italy and finished doors manufactured in the UK, Portfolio doors are designed to bring more original ideas, more personality as well as more innovative tones, textures and moods to interior spaces.

#### 14 Portfolio

**Durador** Vertical



# **Oak** Vertical



Oak 2 Stile



	Door Size
j	926 x 2040 x 40mm Standard Metric
	826 x 2040 x 40mm Standard Metric
	726 x 2040 x 40mm Standard Metric
	626 x 2040 x 40mm Standard Metric
	526 x 2040 x 40mm Standard Metric
	426 x 2040 x 40mm Standard Metric
	864 x 1981 x 35mm (2'10" x 6'6")
	838 x 1981 x 35mm (2'9" x 6'6")
	813 x 2032 x 35mm (2'8" x 6'8")
	762 x 1981 x 35mm (2'6" x 6'6")
	711 x 1981 x 35mm (2'4" x 6'6")
	686 x 1981 x 35mm (2'3" x 6'6")
	610 x 1981 x 35mm (2'0" x 6'6")
	533 x 1981 x 35mm (1'9" x 6'6")
	457 x 1981 x 35mm (1'6" x 6'6")

Durador Vertical	Oak Vertical	Oak 2 Stile
Code	Code	Code
71129	-	-
71138	-	-
71137	-	-
71136	-	-
71135	-	-
71134	-	-
71177	-	-
71114	-	-
71139	-	-
71111	-	-
71115	-	-
71116	-	-
71117	-	-
71118	-	-
71119	-	-

Door Size
926 x 2040 x 40mm Standard Metric
826 x 2040 x 40mm Standard Metric
726 x 2040 x 40mm Standard Metric
626 x 2040 x 40mm Standard Metric
526 x 2040 x 40mm Standard Metric
426 x 2040 x 40mm Standard Metric
864 x 1981 x 35mm (2'10" x 6'6")
838 x 1981 x 35mm (2'9" x 6'6")
813 x 2032 x 35mm (2'8" x 6'8")
762 x 1981 x 35mm (2'6" x 6'6")
711 x 1981 x 35mm (2'4" x 6'6")
686 x 1981 x 35mm (2'3" x 6'6")
610 x 1981 x 35mm (2'0" x 6'6")
533 x 1981 x 35mm (1'9" x 6'6")
457 x 1981 x 35mm (1'6" x 6'6")

FD30 Fireshield	Door Size
es	926 x 2040 x 44mm Standard Metric
.È	826 x 2040 x 44mm Standard Metric
0	726 x 2040 x 44mm Standard Metric
03(	626 x 2040 x 44mm Standard Metric
	526 x 2040 x 44mm Standard Metric
	426 x 2040 x 44mm Standard Metric
	914 x 1981 x 44mm (3'0" x 6'6")
	864 x 1981 x 44mm (2'10" x 6'6")
	838 x 1981 x 44mm (2'9" x 6'6")
	813 x 2032 x 44mm (2'8" x 6'8")
	762 x 1981 x 44mm (2'6" x 6'6")
	711 x 1981 x 44mm (2'4" x 6'6")
	686 x 1981 x 44mm (2'3" x 6'6")
	610 x 1981 x 44mm (2'0" x 6'6")
	533 x 1981 x 44mm (1'9" x 6'6")
	457 x 1981 x 44mm (1'6" x 6'6")

Code	Code	Code
-	58629	32629
-	58638	32638
-	58637	32637
-	58636	32636
-	58635	-
-	58634	-
-	58677	32677
-	58614	32614
-	58669	32639
-	58611	31611
-	58662	-
-	58616	32616
-	58617	32617
-	58618	-
-	58619	-

Code	Code	Code
71229	58029	32729
71238	58038	32738
71237	58037	32737
71236	58036	32736
71235	58035	-
71234	58034	-
71278	58078	-
71277	58077	32777
71214	58014	32714
71239	58069	32739
71211	58011	22611
71215	58062	-
71216	58016	32716
71217	58017	32717
71218	58018	-
71219	58019	-

Firemaster	Door Size	Code
E	926 x 2040 x 54mm Standard Metric	71329
ire	826 x 2040 x 54mm Standard Metric	71338
	726 x 2040 x 54mm Standard Metric	71337
60	626 x 2040 x 54mm Standard Metric	71336
$\Box$	838 x 1981 x 54mm (2'9" x 6'6")	71314
ш	813 x 2032 x 54mm (2'8" x 6'8")	71339
	762 x 1981 x 54mm (2'6" x 6'6")	71311
	686 x 1981 x 54mm (2'3" x 6'6")	71316

ode	Code	Code
329	61329	32829
338	61338	32838
337	61337	32837
336	61336	32836
314	61314	32814
339	61369	32839
1311	61311	32811
316	61316	32816

Walnut Vertical



Walnut 2 Stile



		Walnut Vertical	Walnut 2 Stile
Solid Core	Door Size	Code	Code
σ	926 x 2040 x 40mm Standard Metric	62529	33229
0	826 x 2040 x 40mm Standard Metric	62538	33238
S	726 x 2040 x 40mm Standard Metric	62537	33237
	626 x 2040 x 40mm Standard Metric	62536	33236
	526 x 2040 x 40mm Standard Metric	62535	-
	426 x 2040 x 40mm Standard Metric	62534	-
	864 x 1981 x 35mm (2'10" x 6'6")	62577	33277
	838 x 1981 x 35mm (2'9" x 6'6")	62514	33214
	813 x 2032 x 35mm (2'8" x 6'8")	62569	33239
	762 x 1981 x 35mm (2'6" x 6'6")	62511	33211
	711 x 1981 x 35mm (2'4" x 6'6")	62562	-
	686 x 1981 x 35mm (2'3" x 6'6")	62516	33216
	610 x 1981 x 35mm (2'0" x 6'6")	62517	33217
	533 x 1981 x 35mm (1'9" x 6'6")	62518	-
	457 x 1981 x 35mm (1'6" x 6'6")	62519	-
<b>=</b> D30 Fireshield	Door Size	Code	Code
es	926 x 2040 x 44mm Standard Metric	62629	34829
	826 x 2040 x 44mm Standard Metric	62638	34838
Ē	726 x 2040 x 44mm Standard Metric	62637	34837
30	626 x 2040 x 44mm Standard Metric	62636	34836
	526 x 2040 x 44mm Standard Metric	62635	-
	426 x 2040 x 44mm Standard Metric	62634	-
	914 x 1981 x 44mm (3'0" x 6'6")	62678	-
	864 x 1981 x 44mm (2'10" x 6'6")	62677	34877
	004 X 1901 X 4411111 (2 10 X 0 0 )		
	838 x 1981 x 44mm (2'9" x 6'6")	62614	34814
	· · · · ·		
	838 x 1981 x 44mm (2'9" x 6'6")	62614	34814
	838 x 1981 x 44mm (2'9" x 6'6") 813 x 2032 x 44mm (2'8" x 6'8")	62614 62669	34814 34839
	838 x 1981 x 44mm (2'9" x 6'6") 813 x 2032 x 44mm (2'8" x 6'8") 762 x 1981 x 44mm (2'6" x 6'6")	62614 62669 62611	34814 34839
	838 x 1981 x 44mm (2'9" x 6'6") 813 x 2032 x 44mm (2'8" x 6'8") 762 x 1981 x 44mm (2'6" x 6'6") 711 x 1981 x 44mm (2'4" x 6'6")	62614 62669 62611 62662	34814 34839 34811 -
	838 x 1981 x 44mm (2'9" x 6'6")         813 x 2032 x 44mm (2'8" x 6'8")         762 x 1981 x 44mm (2'6" x 6'6")         711 x 1981 x 44mm (2'4" x 6'6")         686 x 1981 x 44mm (2'3" x 6'6")	62614 62669 62611 62662 62616	34814 34839 34811 - 34816
	838 x 1981 x 44mm (2'9" x 6'6")         813 x 2032 x 44mm (2'8" x 6'8")         762 x 1981 x 44mm (2'6" x 6'6")         711 x 1981 x 44mm (2'4" x 6'6")         686 x 1981 x 44mm (2'3" x 6'6")         610 x 1981 x 44mm (2'0" x 6'6")	62614 62669 62611 62662 62616 62617	34814 34839 34811 - 34816 34817
	838 x 1981 x 44mm (2'9" x 6'6")         813 x 2032 x 44mm (2'8" x 6'8")         762 x 1981 x 44mm (2'6" x 6'6")         711 x 1981 x 44mm (2'4" x 6'6")         686 x 1981 x 44mm (2'3" x 6'6")         610 x 1981 x 44mm (2'0" x 6'6")         533 x 1981 x 44mm (1'9" x 6'6")	62614 62669 62611 62662 62616 62617 62618	34814 34839 34811 - 34816 34817

astei	Door Size	Code
E	926 x 2040 x 54mm Standard Metric	64029
Fire	826 x 2040 x 54mm Standard Metric	64038
	726 x 2040 x 54mm Standard Metric	64037
00	626 x 2040 x 54mm Standard Metric	64036
Õ	838 x 1981 x 54mm (2'9" x 6'6")	64014
Ш	813 x 2032 x 54mm (2'8" x 6'8")	64069
	762 x 1981 x 54mm (2'6" x 6'6")	64011
	686 x 1981 x 54mm (2'3" x 6'6")	64016

Code	Code
64029	39529
64038	39538
64037	39537
64036	39536
64014	39514
64069	39539
64011	39511
64016	39516
64014 64069 64011	39514 39539 39511

### 16 Portfolio

Light Grey Horizontal





Light Grey 4 Line Horizontal



Solid Core	Door Size
Ŭ	
0	926 x 2040 x 40mm Standard Metric
0	826 x 2040 x 40mm Standard Metric
0)	726 x 2040 x 40mm Standard Metric
	626 x 2040 x 40mm Standard Metric
	526 x 2040 x 40mm Standard Metric
	426 x 2040 x 40mm Standard Metric
	864 x 1981 x 35mm (2'10" x 6'6")
	838 x 1981 x 35mm (2'9" x 6'6")
	813 x 2032 x 35mm (2'8" x 6'8")
	762 x 1981 x 35mm (2'6" x 6'6")
	711 x 1981 x 35mm (2'4" x 6'6")
	686 x 1981 x 35mm (2'3" x 6'6")
	610 x 1981 x 35mm (2'0" x 6'6")
	533 x 1981 x 35mm (1'9" x 6'6")
	457 x 1981 x 35mm (1'6" x 6'6")
FD30 Fireshield	Door Size
Ē	
es	926 x 2040 x 44mm Standard Metric
i, L	826 x 2040 x 44mm Standard Metric
0	726 x 2040 x 44mm Standard Metric
03	626 x 2040 x 44mm Standard Metric
Ш	526 x 2040 x 44mm Standard Metric

926 x 2040 x 44mm Standard Metric
826 x 2040 x 44mm Standard Metric
726 x 2040 x 44mm Standard Metric
626 x 2040 x 44mm Standard Metric
526 x 2040 x 44mm Standard Metric
426 x 2040 x 44mm Standard Metric
914 x 1981 x 44mm (3'0" x 6'6")
864 x 1981 x 44mm (2'10" x 6'6")
838 x 1981 x 44mm (2'9" x 6'6")
813 x 2032 x 44mm (2'8" x 6'8")
762 x 1981 x 44mm (2'6" x 6'6")
711 x 1981 x 44mm (2'4" x 6'6")
686 x 1981 x 44mm (2'3" x 6'6")
610 x 1981 x 44mm (2'0" x 6'6")
533 x 1981 x 44mm (1'9" x 6'6")
457 x 1981 x 44mm (1'6" x 6'6")

Firemaster	Door Size
Ĕ	926 x 2040 x 54mm Standard Metric
ΪŤΘ	826 x 2040 x 54mm Standard Metric
	726 x 2040 x 54mm Standard Metric
60	626 x 2040 x 54mm Standard Metric
$\Box$	838 x 1981 x 54mm (2'9" x 6'6")
Ш	813 x 2032 x 54mm (2'8" x 6'8")
	762 x 1981 x 54mm (2'6" x 6'6")
	686 x 1981 x 54mm (2'3" x 6'6")

Code	Code	Code
88729	88129	88029
88738	88138	88038
88737	88137	88037
88736	88136	88036
88735	-	88035
88734	-	88034
88778	-	-
88777	88177	88077
88714	88114	88014
88769	88169	88069
88711	88111	88011
88715	-	88015
88716	88116	88016
88717	88117	88017
88718	-	88018
88719	-	88019

\_

Code	Code	Code
85729	85129	83929
85738	85138	83938
85737	85137	83937
85736	85136	83936
85714	85114	83914
85769	85169	83969
85711	85111	83911
85716	85116	83916

Light Grey Light Grey Horizontal 2 Stile

Light Grey 4 Line Horizontal

Code	Code
89529	89429
89538	89438
89537	89437
89536	89436
-	89435
-	89434
89577	89477
89514	89414
89569	89469
89511	89411
	89415
89516	89416
89517	89417
-	89418

Charcoal Grey Horizontal



Charcoal Grey 4 Line Horizontal



~	
Solid Core	Door Size
Ŭ	
0	926 x 2040 x 40mm Standard Metric
0	826 x 2040 x 40mm Standard Metric
0)	726 x 2040 x 40mm Standard Metric
	626 x 2040 x 40mm Standard Metric
	526 x 2040 x 40mm Standard Metric
	426 x 2040 x 40mm Standard Metric
	864 x 1981 x 35mm (2'10" x 6'6")
	838 x 1981 x 35mm (2'9" x 6'6")
	813 x 2032 x 35mm (2'8" x 6'8")
	762 x 1981 x 35mm (2'6" x 6'6")
	711 x 1981 x 35mm (2'4" x 6'6")
	686 x 1981 x 35mm (2'3" x 6'6")
	610 x 1981 x 35mm (2'0" x 6'6")
	533 x 1981 x 35mm (1'9" x 6'6")
	457 x 1981 x 35mm (1'6" x 6'6")
FD30 Fireshield	Door Size
es	926 x 2040 x 44mm Standard Metric
Ē	826 x 2040 x 44mm Standard Metric
0	726 x 2040 x 44mm Standard Metric
Ň	626 x 2040 x 44mm Standard Metric
	526 x 2040 x 44mm Standard Metric

826 x 2040 x 44mm Standard Metric
726 x 2040 x 44mm Standard Metric
626 x 2040 x 44mm Standard Metric
526 x 2040 x 44mm Standard Metric
426 x 2040 x 44mm Standard Metric
914 x 1981 x 44mm (3'0" x 6'6")
864 x 1981 x 44mm (2'10" x 6'6")
838 x 1981 x 44mm (2'9" x 6'6")
813 x 2032 x 44mm (2'8" x 6'8")
762 x 1981 x 44mm (2'6" x 6'6")
711 x 1981 x 44mm (2'4" x 6'6")
686 x 1981 x 44mm (2'3" x 6'6")
610 x 1981 x 44mm (2'0" x 6'6")
533 x 1981 x 44mm (1'9" x 6'6")
457 x 1981 x 44mm (1'6" x 6'6")

Code	Code
88529	87929
88538	87938
88537	87937
88536	87936
88535	87935
88534	 87934
88578	 87978
88577	 87977
88514	 87914
88569	 87969
88511	 87911
88515	87915
88516	 87916
88517	87917
88518	 87918
88519	87919

aster	Door Size	Code	Code
E	926 x 2040 x 54mm Standard Metric	85529	83829
Firem	826 x 2040 x 54mm Standard Metric	85538	83838
FD60 F	726 x 2040 x 54mm Standard Metric	85537	83837
	626 x 2040 x 54mm Standard Metric	85536	83836
	838 x 1981 x 54mm (2'9" x 6'6")	85514	83814
	813 x 2032 x 54mm (2'8" x 6'8")	85569	83869
	762 x 1981 x 54mm (2'6" x 6'6")	85511	83811
	686 x 1981 x 54mm (2'3" x 6'6")	85516	83816

Charcoal Grey Horizontal

\_

\_

\_

\_

\_

Charcoal Grey 4 Line Horizontal Code

Code	Code
89929	89329
89938	89338
89937	89337
89936	89336
89935	89335
89934	89334
89977	89377
89914	89314
89969	89369
89911	89311
89915	89315
89916	89316
89917	89317
89918	89318
89919	89319





## Standard Veneer

Simple and elegant, veneered doors have the ability to complement any interior.

Combining design and expert craftmanship Premdor veneered doors are created by hand-laying high-quality natural timber veneers over both faces of the doors core, whilst also concealing the edges. Steamed Beech





Standard Core	Door Size
D	926 x 2040 x 40mm Standard Metric
da	826 x 2040 x 40mm Standard Metric
U U	726 x 2040 x 40mm Standard Metric
to to	626 x 2040 x 40mm Standard Metric
0)	526 x 2040 x 40mm Standard Metric
	426 x 2040 x 40mm Standard Metric
	864 x 1981 x 35mm (2'10" x 6'6")
	838 x 1981 x 35mm (2'9" x 6'6")
	813 x 2032 x 35mm (2'8" x 6'8")
	762 x 1981 x 35mm (2'6" x 6'6")
	711 x 1981 x 35mm (2'4" x 6'6")
	686 x 1981 x 35mm (2'3" x 6'6")
	610 x 1981 x 35mm (2'0" x 6'6")
	533 x 1981 x 35mm (1'9" x 6'6")
	457 x 1981 x 35mm (1'6" x 6'6")
eld	Door Size

Steamed Beech	Koto	Anegre
Code	Code	Code
17029	18429	15129
17038	18438	15138
17037	18437	15137
17036	18436	15136
17035	18435	15135
17034	18434	15134
17077	18477	15177
17014	18414	15114
17039	18439	15139
17011	18411	15111
17015	18415	15115
17016	18416	15116
17017	18417	15117
17018	18418	15118
17019	18419	15119

Door Size
926 x 2040 x 44mm Standard Metric
826 x 2040 x 44mm Standard Metric
726 x 2040 x 44mm Standard Metric
626 x 2040 x 44mm Standard Metric
526 x 2040 x 44mm Standard Metric
426 x 2040 x 44mm Standard Metric
914 x 1981 x 44mm (3'0" x 6'6")
864 x 1981 x 44mm (2'10" x 6'6")
838 x 1981 x 44mm (2'9" x 6'6")
813 x 2032 x 44mm (2'8" x 6'8")
762 x 1981 x 44mm (2'6" x 6'6")
711 x 1981 x 44mm (2'4" x 6'6")
686 x 1981 x 44mm (2'3" x 6'6")
610 x 1981 x 44mm (2'0" x 6'6")
533 x 1981 x 44mm (1'9" x 6'6")
457 x 1981 x 44mm (1'6" x 6'6")

457 x 1981 x 44mm (1'6" x 6'6")
Door Size
926 x 2040 x 54mm Standard Metric
826 x 2040 x 54mm Standard Metric
726 x 2040 x 54mm Standard Metric
626 x 2040 x 54mm Standard Metric
838 x 1981 x 54mm (2'9" x 6'6")
813 x 2032 x 54mm (2'8" x 6'8")
762 x 1981 x 54mm (2'6" x 6'6")
686 x 1981 x 54mm (2'3" x 6'6")

FD60 Firemaster

Code	Code	Code
10829	29429	29829
10838	29438	29838
10837	29437	29837
10836	29436	29836
10835	29435	29835
10834	29434	29834
10878	29478	29878
10877	29477	29877
10866	29414	29814
10865	29469	29869
10864	29411	29811
10815	29462	29862
10867	29416	29816
10863	29417	29817
10818	29418	29818
10819	29419	29819

Code	Code	Code
18929	18029	17929
18938	18038	17938
18937	18037	17937
18936	18036	17936
18914	18014	17914
18939	18039	17939
18911	18011	17911
18916	18016	17916

Anegre



Innova<sup>®</sup> White Oak 1 Panel



~		
Dre	Door Size	Code
ŭ		
Solid Core	926 x 2040 x 40mm Standard Metric	95329
0	826 x 2040 x 40mm Standard Metric	95338
S	726 x 2040 x 40mm Standard Metric	95337
	626 x 2040 x 40mm Standard Metric	95336
	526 x 2040 x 40mm Standard Metric	-
	426 x 2040 x 40mm Standard Metric	-
	864 x 1981 x 35mm (2'10" x 6'6")	-
	838 x 1981 x 35mm (2'9" x 6'6")	95314
	813 x 2032 x 35mm (2'8" x 6'8")	-
	762 x 1981 x 35mm (2'6" x 6'6")	95311
	711 x 1981 x 35mm (2'4" x 6'6")	-
	686 x 1981 x 35mm (2'3" x 6'6")	95316
	610 x 1981 x 35mm (2'0" x 6'6")	95317
	533 x 1981 x 35mm (1'9" x 6'6")	-
	457 x 1981 x 35mm (1'6" x 6'6")	-
0	Door Size	Code
=D30 Fireshield		Source
es	926 x 2040 x 44mm Standard Metric	91029
i.	826 x 2040 x 44mm Standard Metric	91038
0	726 x 2040 x 44mm Standard Metric	91037
3	626 x 2040 x 44mm Standard Metric	91036
	526 x 2040 x 44mm Standard Metric	

Door Size	Code
926 x 2040 x 44mm Standard Metric	91029
826 x 2040 x 44mm Standard Metric	91038
726 x 2040 x 44mm Standard Metric	91037
626 x 2040 x 44mm Standard Metric	91036
526 x 2040 x 44mm Standard Metric	-
426 x 2040 x 44mm Standard Metric	-
914 x 1981 x 44mm (3'0" x 6'6")	-
864 x 1981 x 44mm (2'10" x 6'6")	-
838 x 1981 x 44mm (2'9" x 6'6")	91014
813 x 2032 x 44mm (2'8" x 6'8")	-
762 x 1981 x 44mm (2'6" x 6'6")	91011
711 x 1981 x 44mm (2'4" x 6'6")	-
686 x 1981 x 44mm (2'3" x 6'6")	91016
610 x 1981 x 44mm (2'0" x 6'6")	91017
533 x 1981 x 44mm (1'9" x 6'6")	-
457 x 1981 x 44mm (1'6" x 6'6")	-

Innova® White Oak 1 Panel



# American Black Walnut



Sapele



	ASII
Door Size	Code
926 x 2040 x 40mm Standard Metric	17029
826 x 2040 x 40mm Standard Metric	17038
726 x 2040 x 40mm Standard Metric	17037
626 x 2040 x 40mm Standard Metric	17036
526 x 2040 x 40mm Standard Metric	17035
426 x 2040 x 40mm Standard Metric	17034
864 x 1981 x 35mm (2'10" x 6'6")	17077
838 x 1981 x 35mm (2'9" x 6'6")	17014
813 x 2032 x 35mm (2'8" x 6'8")	17039
762 x 1981 x 35mm (2'6" x 6'6")	17011
711 x 1981 x 35mm (2'4" x 6'6")	17015
686 x 1981 x 35mm (2'3" x 6'6")	17016
610 x 1981 x 35mm (2'0" x 6'6")	17017
533 x 1981 x 35mm (1'9" x 6'6")	17018
457 x 1981 x 35mm (1'6" x 6'6")	17019
381 x 1981 x 35mm (1'3" x 6'6")	
Door Size	Code
926 x 2040 x 44mm Standard Metric	27029
826 x 2040 x 44mm Standard Metric	27038
726 x 2040 x 44mm Standard Metric	27037
626 x 2040 x 44mm Standard Metric	27036
526 x 2040 x 44mm Standard Metric	27035
426 x 2040 x 44mm Standard Metric	27034
807 x 2000 x 44mm Standard Metric	-
914 x 1981 x 44mm (3'0" x 6'6")	27078
864 x 1981 x 44mm (2'10" x 6'6")	27077
838 x 1981 x 44mm (2'9" x 6'6")	27014
813 x 2032 x 44mm (2'8" x 6'8")	27069
762 x 1981 x 44mm (2'6" x 6'6")	27011
711 x 1981 x 44mm (2'4" x 6'6")	27062
686 x 1981 x 44mm (2'3" x 6'6")	27016
610 x 1981 x 44mm (2'0" x 6'6")	27017
533 x 1981 x 44mm (1'9" x 6'6")	27018
457 x 1981 x 44mm (1'6" x 6'6")	27019
Door Size	Code
926 x 2040 x 44mm Standard Metric	81315
826 x 2040 x 44mm Standard Metric	81312
726 x 2040 x 44mm Standard Metric	81309
626 x 2040 x 44mm Standard Metric	81309
526 x 2040 x 44mm Standard Metric	81303
426 x 2040 x 44mm Standard Metric	81301
846 x 1981 x 44mm (2'10" x 6'6")	81314
838 x 1981 x 44mm (2'9" x 6'6")	81313
813 x 2032 x 44mm (2'8" x 6'8")	81311
762 x 1981 x 44mm (2'6" x 6'6")	81310
711 x 1981 x 44mm (2'4" x 6'6")	81308
686 x 1981 x 44mm (2'3" x 6'6")	81307
610 x 1981 x 44mm (2'0" x 6'6")	81305
533 x 1981 x 44mm (1'9" x 6'6")	81304
457 x 1981 x 44mm (1'6" x 6'6")	81304
	0.1
Door Size	Code
926 x 2040 x 54mm Standard Metric	15829
826 x 2040 x 54mm Standard Metric	15838
726 x 2040 x 54mm Standard Metric	15837
626 x 2040 x 54mm Standard Metric	15836
838 x 1981 x 54mm (2'9" x 6'6")	
	15839
813 x 2032 x 54mm (2'8" x 6'8")	
	<u>15811</u>

29	12535	18129
58	12534	18138
37	12533	18137
56	12532	
5	12531	18135
54	12530	18134
7	12529	18177
4	12528	18114
59	12527	18139
11	12526	18111
5	12525	18115
6	12524	18116
7	12523	18117
8	12522	18118
9	12521	18119
	-	18120
le	Code	Code
29	12565	29129
38	12562	29138
37	12559	29137
36	12556	29136
35	12553	29135
34	12551	29134
	-	29148
78	12566	29178
77	12564	29177
14	12563	29114
59	12561	29139
11	12560	29111
52	12558	29115
16	12557	29116
17	12555	29117
18	12554	29118
19	12552	29119
	12002	
	Codo	Codo
le	Code	Code
5	81586	
2	81583	-
)9	81580	-
)6	81577	-
)3	81574	
01	81572	-
4	81585	-
3	81584	-
11	81582	-
0	81581	-
)8	81579	-
)7	81578	-
)5	81576	
	0.070	
	Q1575	_
)4	81575	-
)4	81575 81573	-
)4 )2	81573	-
)4 )2		Code
)4 )2 le	81573	-
04 02 le	81573 Code	Code
04 02 le 29 58	81573 Code 12587 12586	- Code 26429 26438
04 02 le 29 58 57	81573 Code 12587 12586 12585	- <b>Code</b> 26429 26438 26437
04 02 1e 29 58 57 56	81573 Code 12587 12586 12585 12584	- <b>Code</b> 26429 26438 26437 26436
04 02 1 <b>e</b> 03 03 03 03 03 04 04	81573 <b>Code</b> 12587 12586 12585 12584 12573	- <b>Code</b> 26429 26438 26437 26436 26414
04 02 19 58 57 56 4 59	81573 Code 12587 12586 12585 12584 12573 12572	- <b>Code</b> 26429 26438 26437 26436 26414 26439
04 02 1 <b>e</b> 03 03 03 03 03 04 04	81573 <b>Code</b> 12587 12586 12585 12584 12573	- <b>Code</b> 26429 26438 26437 26436 26414
04 02 19 58 57 56 4 59	81573 Code 12587 12586 12585 12584 12573 12572	- <b>Code</b> 26429 26438 26437 26436 26414 26439
14 12 19 19 18 18 10 11	81573 <b>Code</b> 12587 12586 12585 12584 12573 12572 12571	- <b>Code</b> 26429 26438 26437 26436 26414 26439 26411

American Black Walnut

Sapele

European Ash

American White Oak

# American White Oak



e	Door Size	Code
Standard Core		
9	926 x 2040 x 40mm Standard Metric	15329
p	826 x 2040 x 40mm Standard Metric	15338
<u>a</u>	726 x 2040 x 40mm Standard Metric	15337
ŭ	626 x 2040 x 40mm Standard Metric	15336
ťa	526 x 2040 x 40mm Standard Metric	15335
Ś	426 x 2040 x 40mm Standard Metric	15334
	864 x 1981 x 35mm (2'10" x 6'6")	15377
	838 x 1981 x 35mm (2'9" x 6'6")	15314
	813 x 2032 x 35mm (2'8" x 6'8")	15339
	762 x 1981 x 35mm (2'6" x 6'6")	15311
	711 x 1981 x 35mm (2'4" x 6'6")	15315
	686 x 1981 x 35mm (2'3" x 6'6")	15316
	610 x 1981 x 35mm (2'0" x 6'6")	15317
	533 x 1981 x 35mm (1'9" x 6'6")	15318
	457 x 1981 x 35mm (1'6" x 6'6")	15319
Solid Core	Door Size	Code
ů	864 x 1981 x 35mm (2'10" x 6'6")	15408
5	838 x 1981 x 35mm (2'9" x 6'6")	15407
ile	813 x 2032 x 35mm (2'8" x 6'8")	15406
SC	762 x 1981 x 35mm (2'6" x 6'6")	15405
27	686 x 1981 x 35mm (2'3" x 6'6")	15404
	610 x 1981 x 35mm (2'0" x 6'6")	15403
	533 x 1981 x 35mm (1'9" x 6'6")	15402
	457 x 1981 x 35mm (1'6" x 6'6")	15401
	381 x 1981 x 35mm (1'3" x 6'6")	15400
σ		
FD30 Fireshield	Door Size	Code
ï	926 x 2040 x 44mm Standard Metric	25329
es	826 x 2040 x 44mm Standard Metric	25338
<u> </u>	726 x 2040 x 44mm Standard Metric	25337
ш	626 x 2040 x 44mm Standard Metric	25336
30	526 x 2040 x 44mm Standard Metric	25335
$\Box$	426 x 2040 x 44mm Standard Metric	25334
Ш	914 x 1981 x 44mm (3'0" x 6'6")	25378
	864 x 1981 x 44mm (2'10" x 6'6")	25377
	838 x 1981 x 44mm (2'9" x 6'6")	25314
	813 x 2032 x 44mm (2'8" x 6'8")	25369
	762 x 1981 x 44mm (2'6" x 6'6")	25311
	711 x 1981 x 44mm (2'4" x 6'6")	25362
	686 x 1981 x 44mm (2'3" x 6'6")	25316
	610 x 1981 x 44mm (2'0" x 6'6")	25363
	533 x 1981 x 44mm (1'9" x 6'6")	25318
	457 x 1981 x 44mm (1'6" x 6'6")	25319
FD30 Fireshield Framed Construction	Door Size	Code
Jct	926 x 2040 x 44mm Standard Metric	81515
tru	826 x 2040 x 44mm Standard Metric	81512
SUC	726 x 2040 x 44mm Standard Metric	81509
ő	626 x 2040 x 44mm Standard Metric	81506
0	526 x 2040 x 44mm Standard Metric	81503
ш	426 x 2040 x 44mm Standard Metric	81501
ra La	864 x 1981 x 44mm (2'10" x 6'6")	81514
ш 70	838 x 1981 x 44mm (2'9" x 6'6")	81513
ele	813 x 2032 x 44mm (2'8" x 6'8")	81511
shi	762 x 1981 x 44mm (2'6" x 6'6")	81510
ire	711 x 1981 x 44mm (2'4" x 6'6")	81508
Ш	686 x 1981 x 44mm (2'3" x 6'6")	81507
30	610 x 1981 x 44mm (2'0" x 6'6")	81505
Ê	533 x 1981 x 44mm (1'9" x 6'6")	81504
	457 x 1981 x 44mm (1'6" x 6'6")	81502
er	Door Size	Code
FD60 Firemaster	926 x 2040 x 54mm Standard Metric	10929
Ца	826 x 2040 x 54mm Standard Metric	10929
e	726 x 2040 x 54mm Standard Metric	10937
2	626 x 2040 x 54mm Standard Metric	10936
Ц	838 x 1981 x 54mm (2'9" x 6'6")	10914
90 00	813 x 2032 x 54mm (2'8" x 6'8")	10939
Õ	762 x 1981 x 54mm (2'6" x 6'6")	10911
Ш	686 x 1981 x 54mm (2'3" x 6'6")	10916





# Moulded

The moulded door, a timeless classic. Suitable for any home, its versatility gives you the opportunity to make your interior yours.

Our speciality, a moulded door can come in all shapes and sizes, whether it be the standard 4 panel textured, or contemporary ladder design.



**1 Panel** Smooth





See P88



See P90

		Ladder Smooth	1 Panel Smooth
Standard Core	Door Size	Code	Code
Ŭ	926 x 2040 x 40mm Standard Metric	49229	46129
õ	826 x 2040 x 40mm Standard Metric	49238	46138
lar	726 x 2040 x 40mm Standard Metric	49237	46137
С С	626 x 2040 x 40mm Standard Metric	49236	46136
ta	526 x 2040 x 40mm Standard Metric	-	46135
Ś	914 x 1981 x 35mm (3'0" x 6'6")	49280	46180
	864 x 1981 x 35mm (2'10" x 6'6") 838 x 1981 x 35mm (2'9" x 6'6")	<u>49277</u> 49214	46177 46114
	813 x 2032 x 35mm (2'8" x 6'8")	49239	46139
	762 x 1981 x 35mm (2'6" x 6'6")	49211	46111
	711 x 1981 x 35mm (2'4" x 6'6")	49215	46115
	686 x 1981 x 35mm (2'3" x 6'6")	49216	46116
	610 x 1981 x 35mm (2'0" x 6'6")	49217	46117
	533 x 1981 x 35mm (1'9" x 6'6")	-	46118
	457 x 1981 x 35mm (1'6" x 6'6")		46119
Semi Solid	Door Size	Code	Code
0	926 x 2040 x 40mm Standard Metric	49629	53029
	826 x 2040 x 40mm Standard Metric	49638	53038
E	726 x 2040 x 40mm Standard Metric	49637	53037
Š	626 x 2040 x 40mm Standard Metric	49636	53036
	526 x 2040 x 40mm Standard Metric		53035
	914 x 1981 x 35mm (3'0" x 6'6")	49680	53080
	864 x 1981 x 35mm (2'10" x 6'6")	49677	53077
	838 x 1981 x 35mm (2'9" x 6'6")	49614	53014
	762 x 1981 x 35mm (2'6" x 6'6")	49611	53011
	<u>686 x 1981 x 35mm (2'3" x 6'6")</u> 610 x 1981 x 35mm (2'0" x 6'6")	<u>49616</u> 49617	53016 53017
	533 x 1981 x 35mm (1'9" x 6'6")	49017	53017
	457 x 1981 x 35mm (1'6" x 6'6")	-	53019
$\overline{0}$	D 8!	Quala	
Safe 'N' Sound	Door Size	Code	Code
0	926 x 2040 x 40mm Standard Metric 826 x 2040 x 40mm Standard Metric	<u>    52929    </u> 52938	66329 66338
-	726 x 2040 x 40mm Standard Metric	52937	66337
Ž	626 x 2040 x 40mm Standard Metric	52936	66336
Ð	526 x 2040 x 40mm Standard Metric	-	66335
ä	914 x 1981 x 35mm (3'0" x 6'6")	52980	66380
0)	864 x 1981 x 35mm (2'10" x 6'6")	52977	66377
	838 x 1981 x 35mm (2'9" x 6'6")	52914	66314
	762 x 1981 x 35mm (2'6" x 6'6")	52911	66311
	686 x 1981 x 35mm (2'3" x 6'6")	52916	66316
	610 x 1981 x 35mm (2'0" x 6'6")	52917	66317
	533 x 1981 x 35mm (1'9" x 6'6") 457 x 1981 x 35mm (1'6" x 6'6")		66318 66319
~			
FD30 Fireshield	Door Size	Code	Code
i L	926 x 2040 x 44mm Standard Metric	49329	46229
ě	826 x 2040 x 44mm Standard Metric	49338	46238
.≧	726 x 2040 x 44mm Standard Metric 626 x 2040 x 44mm Standard Metric	49337	46237
$\overline{\mathbf{O}}$	526 x 2040 x 44mm Standard Metric	49336	46236 46235
Ň	914 x 1981 x 44mm (3'0" x 6'6")	49380	46280
	864 x 1981 x 44mm (2'10" x 6'6")	49377	46277
	838 x 1981 x 44mm (2'9" x 6'6")	49314	46214
	813 x 2032 x 44mm (2'8" x 6'8")	49339	46239
	762 x 1981 x 44mm (2'6" x 6'6")	49311	46211
	711 x 1981 x 44mm (2'4" x 6'6")	49315	46215
	686 x 1981 x 44mm (2'3" x 6'6")	49316	46216
	610 x 1981 x 44mm (2'0" x 6'6")	49317	46217
	533 x 1981 x 44mm (1'9" x 6'6")		46218
	_457 x 1981 x 44mm (1'6" x 6'6")		46219
FD60 Firemaster	Door Size	Code	Code
as	926 x 2040 x 54mm Standard Metric	49429	13303
Ē	826 x 2040 x 54mm Standard Metric	49438	13304
P	726 x 2040 x 54mm Standard Metric	49437	13305
і.	626 x 2040 x 54mm Standard Metric	49436	13306
0	914 x 1981 x 54mm (3'0" x 6'6")	49480	13313
00	838 x 1981 x 54mm (2'9" x 6'6")	49414	13289
Ľ	813 x 2032 x 54mm (2'8" x 6'8") 762 x 1981 x 54mm (2'6" x 6'6")	49439 49411	13300 13301
	686 x 1981 x 54mm (2'3" x 6'6")	49411	13302

686 x 1981 x 54mm (2'3" x 6'6")





# Vertical 5 Panel Textured





See P88



See P90

		Horizontal	Vertical
		4 Line	5 Panel
		Smooth	Textured
<b>a</b> \			
Standard Core	Door Size	Code	Code
0			
0	926 x 2040 x 40mm Standard Metric	46329	37529
σ	826 x 2040 x 40mm Standard Metric	46338	37538
J.C.	726 x 2040 x 40mm Standard Metric	46337	37537
<del></del>			37536
Ĕ	626 x 2040 x 40mm Standard Metric	46336	
a	526 x 2040 x 40mm Standard Metric	46335	-
ъ	914 x 1981 x 35mm (3'0" x 6'6")	46380	37580
0)	864 x 1981 x 35mm (2'10" x 6'6")	46377	37577
	838 x 1981 x 35mm (2'9" x 6'6")	46314	37514
	813 x 2032 x 35mm (2'8" x 6'8")	46339	37539
	762 x 1981 x 35mm (2'6" x 6'6")	46311	37511
	711 x 1981 x 35mm (2'4" x 6'6")	46315	37515
	686 x 1981 x 35mm (2'3" x 6'6")	46316	37516
	610 x 1981 x 35mm (2'0" x 6'6")	46317	37517
	533 x 1981 x 35mm (1'9" x 6'6")	46318	37518
	457 x 1981 x 35mm (1'6" x 6'6")	46319	-
0	Door Size	Code	Code
	Door Size	Couc	couc
ŭ	926 x 2040 x 40mm Standard Metric	48229	41729
	826 x 2040 x 40mm Standard Metric	48238	41738
F	726 x 2040 x 40mm Standard Metric	48237	
Semi Solid			41737
Ñ	626 x 2040 x 40mm Standard Metric	48236	41736
	526 x 2040 x 40mm Standard Metric	48235	-
	914 x 1981 x 35mm (3'0" x 6'6")	48280	41780
	864 x 1981 x 35mm (2'10" x 6'6")	48277	41777
	838 x 1981 x 35mm (2'9" x 6'6")	48214	41714
	762 x 1981 x 35mm (2'6" x 6'6")	48211	41711
	686 x 1981 x 35mm (2'3" x 6'6")	48216	41716
	610 x 1981 x 35mm (2'0" x 6'6")	48217	41717
	533 x 1981 x 35mm (1'9" x 6'6")	48218	41718
	457 x 1981 x 35mm (1'6" x 6'6")	48219	
	437 x 1981 x 3311111 (10 x 00 )	40215	
afe 'N' Sound	Door Size	Code	Code
F			
ō	926 x 2040 x 40mm Standard Metric	48329	38429
Ś	826 x 2040 x 40mm Standard Metric	48338	38438
~	726 x 2040 x 40mm Standard Metric	48337	38437
2	626 x 2040 x 40mm Standard Metric		38436
<u>م</u>		48336	
Ę	526 x 2040 x 40mm Standard Metric	48335	-
(0)	914 x 1981 x 35mm (3'0" x 6'6")	48380	38480
07	864 x 1981 x 35mm (2'10" x 6'6")	48377	38477
	838 x 1981 x 35mm (2'9" x 6'6")	48314	38414
	762 x 1981 x 35mm (2'6" x 6'6")	48311	38411
	686 x 1981 x 35mm (2'3" x 6'6")	48316	38416
	610 x 1981 x 35mm (2'0" x 6'6")	48317	38417
	533 x 1981 x 35mm (1'9" x 6'6")	48318	38418
	457 x 1981 x 35mm (1'6" x 6'6")	48319	-
0	Door Size	Code	Code
Φ			couc
_	926 x 2040 x 44mm Standard Metric	46429	40029
S	826 x 2040 x 44mm Standard Metric	46438	40038
Ψ	726 x 2040 x 44mm Standard Metric	46437	40037
iT			
-	626 x 2040 x 44mm Standard Metric	46436	40036
FD30 Fireshield	526 x 2040 x 44mm Standard Metric	46435	-
	914 x 1981 x 44mm (3'0" x 6'6")	46480	40080
		46477	
ш.	864 x 1981 x 44mm (2'10" x 6'6")		40077
	838 x 1981 x 44mm (2'9" x 6'6")	46414	40014
	813 x 2032 x 44mm (2'8" x 6'8")	46439	40039
	762 x 1981 x 44mm (2'6" x 6'6")	46411	40011
	711 x 1981 x 44mm (2'4" x 6'6")	46415	40015
	686 x 1981 x 44mm (2'3" x 6'6")	46416	40016
	610 x 1981 x 44mm (2'0" x 6'6")	46417	40017
	533 x 1981 x 44mm (1'9" x 6'6")	46418	40018
			40010
	457 x 1981 x 44mm (1'6" x 6'6")	46419	
Υ.			
ē	Door Size	Code	Code
St			
ö	926 x 2040 x 54mm Standard Metric	13329	40529
3	826 x 2040 x 54mm Standard Metric	13338	40538
ē	726 x 2040 x 54mm Standard Metric	13337	40537
1			
FD60 Firemaster	626 x 2040 x 54mm Standard Metric	13336	40536
0	914 x 1981 x 54mm (3'0" x 6'6")	13340	40580
õ	838 x 1981 x 54mm (2'9" x 6'6")	13307	40514
$\Box$	813 x 2032 x 54mm (2'8" x 6'8")	13314	40539
Ш.			
	762 x 1981 x 54mm (2'6" x 6'6")	13308	40511
	686 x 1981 x 54mm (2'3" x 6'6")	13316	40516

w// masonite.co.uk	t// 0844 209 0008

2 Panel Smooth



2 Panel Arch Top Textured



<sup>1</sup> Two Panel Smooth 457mm (1'6") and 533mm (1'9") doors have reduced stile widths.

-     Option     Plus
-----------------------

See P88



See P90

		2 Panel Smooth
Standard Core	Door Size	Code
ů	926 x 2040 x 40mm Standard Metric	15429
σ	826 x 2040 x 40mm Standard Metric	15438
lar	726 x 2040 x 40mm Standard Metric	15437
pu	626 x 2040 x 40mm Standard Metric	15436
ta	526 x 2040 x 40mm Standard Metric	15435
S	914 x 1981 x 35mm (3'0" x 6'6") 864 x 1981 x 35mm (2'10" x 6'6")	<u>    15480    </u> 15477
	838 x 1981 x 35mm (2'9" x 6'6")	15414
	813 x 2032 x 35mm (2'8" x 6'8")	15439
	762 x 1981 x 35mm (2'6" x 6'6")	15411
	711 x 1981 x 35mm (2'4" x 6'6")	15415
	686 x 1981 x 35mm (2'3" x 6'6")	15416
	610 x 1981 x 35mm (2'0" x 6'6")	15417
	533 x 1981 x 35mm (1'9" x 6'6") 457 x 1981 x 35mm (1'6" x 6'6")	15418 1
	437 x 1961 x 3311111 (16 x 66 )	15419 1
Semi Solid	Door Size	Code
0	926 x 2040 x 40mm Standard Metric	16029
	826 x 2040 x 40mm Standard Metric	16038
E	726 x 2040 x 40mm Standard Metric	16037
Se	626 x 2040 x 40mm Standard Metric	16036
	526 x 2040 x 40mm Standard Metric	16035
	914 x 1981 x 35mm (3'0" x 6'6")	16080
	864 x 1981 x 35mm (2'10" x 6'6")	16077
	838 x 1981 x 35mm (2'9" x 6'6") 762 x 1981 x 35mm (2'6" x 6'6")	<u>16014</u> 16011
	686 x 1981 x 35mm (2'3" x 6'6")	16016
	610 x 1981 x 35mm (2'0" x 6'6")	16017
	533 x 1981 x 35mm (1'9" x 6'6")	-
	457 x 1981 x 35mm (1'6" x 6'6")	-
$\overline{\mathbf{O}}$		
Safe 'N' Sound	Door Size	Code
or	926 x 2040 x 40mm Standard Metric	17729
S	826 x 2040 x 40mm Standard Metric	17738
Z	726 x 2040 x 40mm Standard Metric	17737
Ū.	626 x 2040 x 40mm Standard Metric 526 x 2040 x 40mm Standard Metric	
af	914 x 1981 x 35mm (3'0" x 6'6")	17780
0)	864 x 1981 x 35mm (2'10" x 6'6")	17777
	838 x 1981 x 35mm (2'9" x 6'6")	17714
	762 x 1981 x 35mm (2'6" x 6'6")	17711
	686 x 1981 x 35mm (2'3" x 6'6")	17716
	610 x 1981 x 35mm (2'0" x 6'6")	17717
	533 x 1981 x 35mm (1'9" x 6'6") 457 x 1981 x 35mm (1'6" x 6'6")	17718 1
	437 x 1361 x 331111 (10 x 00 )	
FD30 Fireshield	Door Size	Code
je	926 x 2040 x 44mm Standard Metric	17829
SF	826 x 2040 x 44mm Standard Metric	17838
ire	726 x 2040 x 44mm Standard Metric	17837
Ш	626 x 2040 x 44mm Standard Metric	17836
30	526 x 2040 x 44mm Standard Metric	17835
$\Box$	914 x 1981 x 44mm (3'0" x 6'6")	17880
ш	864 x 1981 x 44mm (2'10" x 6'6")	17877
	838 x 1981 x 44mm (2'9" x 6'6") 813 x 2032 x 44mm (2'8" x 6'8")	<u>    17814    </u> 17839
	762 x 1981 x 44mm (2'6" x 6'6")	17811
	711 x 1981 x 44mm (2'4" x 6'6")	17815
	686 x 1981 x 44mm (2'3" x 6'6")	17816
	610 x 1981 x 44mm (2'0" x 6'6")	17817
	533 x 1981 x 44mm (1'9" x 6'6")	17818 <sup>1</sup>
	457 x 1981 x 44mm (1'6" x 6'6")	17819 <sup>1</sup>
		Code
FD60 Firemaster	Door Size	Code
Ja	926 x 2040 x 54mm Standard Metric 826 x 2040 x 54mm Standard Metric	<u>    13238     </u> 13236
en	726 x 2040 x 54mm Standard Metric	13233
Ľ.	626 x 2040 x 54mm Standard Metric	13233
Ē	914 x 1981 x 54mm (3'0" x 6'6")	13240
00	838 x 1981 x 54mm (2'9" x 6'6")	13237
	813 x 2032 x 54mm (2'8" x 6'8")	13235
-	762 x 1981 x 54mm (2'6" x 6'6")	13234
	686 x 1981 x 54mm (2'3" x 6'6")	13232

686 x 1981 x 54mm (2'3" x 6'6")

2 Panel Arch Top Textured

4 Panel

4 Panel Smooth





<sup>2</sup> Two panels only.



<sup>4</sup> 4 Panel Smooth 533mm (1'9") doors are supplied as four panel designs, with restricted stile widths.

-     Option     Plus
-----------------------

See P88



See P90

		4 Panel
d)		Smooth
Standard Core	Door Size	Code
ŭ	926 x 2040 x 40mm Standard Metric	13629
σ	826 x 2040 x 40mm Standard Metric	13638
aL	726 x 2040 x 40mm Standard Metric	13637
р	626 x 2040 x 40mm Standard Metric	13636
aL	526 x 2040 x 40mm Standard Metric	13635 <sup>2</sup>
St	914 x 1981 x 35mm (3'0" x 6'6")	13680
	864 x 1981 x 35mm (2'10" x 6'6")	13677
	838 x 1981 x 35mm (2'9" x 6'6")	13614
	813 x 2032 x 35mm (2'8" x 6'8")	13639
	762 x 1981 x 35mm (2'6" x 6'6")	13611
	711 x 1981 x 35mm (2'4" x 6'6")	13615
	686 x 1981 x 35mm (2'3" x 6'6")	13616
	610 x 1981 x 35mm (2'0" x 6'6")	13617
	533 x 1981 x 35mm (1'9" x 6'6")	13618 4
	457 x 1981 x 35mm (1'6" x 6'6")	13619 <sup>2</sup>
σ	Deer Size	Code
Semi Solid	Door Size	Code
Š	926 x 2040 x 40mm Standard Metric	15229
Ξ.	826 x 2040 x 40mm Standard Metric	15238
С С	726 x 2040 x 40mm Standard Metric	15237
Ś	626 x 2040 x 40mm Standard Metric	15236
	526 x 2040 x 40mm Standard Metric	<u>15235 <sup>2</sup></u>
	914 x 1981 x 35mm (3'0" x 6'6")	15280
	864 x 1981 x 35mm (2'10" x 6'6")	15277
	838 x 1981 x 35mm (2'9" x 6'6")	15214
	762 x 1981 x 35mm (2'6" x 6'6")	15211
	686 x 1981 x 35mm (2'3" x 6'6")	15216
	610 x 1981 x 35mm (2'0" x 6'6")	15217
	533 x 1981 x 35mm (1'9" x 6'6")	15218 4
	457 x 1981 x 35mm (1'6" x 6'6")	15219 <sup>2</sup>
σ	Door Size	Code
F		
õ	926 x 2040 x 40mm Standard Metric	15729
S	826 x 2040 x 40mm Standard Metric	15738
Ž	726 x 2040 x 40mm Standard Metric	15737
Safe 'N' Sound	626 x 2040 x 40mm Standard Metric	15736
afe	526 x 2040 x 40mm Standard Metric	<u>15735 <sup>2</sup></u>
Ś	914 x 1981 x 35mm (3'0" x 6'6")	15780
	864 x 1981 x 35mm (2'10" x 6'6")	15777
	838 x 1981 x 35mm (2'9" x 6'6") 762 x 1981 x 35mm (2'6" x 6'6")	15714
	686 x 1981 x 35mm (2'3" x 6'6")	<u> </u>
	610 x 1981 x 35mm (2'0" x 6'6")	15717
	533 x 1981 x 35mm (1'9" x 6'6")	15718 4
	457 x 1981 x 35mm (1'6" x 6'6")	15719 <sup>2</sup>
		13713
0	Door Size	Code
<u>e</u> .		
Sh	926 x 2040 x 44mm Standard Metric	30329
ē	826 x 2040 x 44mm Standard Metric	30338
FD30 Fireshield	726 x 2040 x 44mm Standard Metric 626 x 2040 x 44mm Standard Metric	<u> </u>
0	526 x 2040 x 44mm Standard Metric	<u>30335</u> <sup>2</sup>
23	914 x 1981 x 44mm (3'0" x 6'6")	30380
	864 x 1981 x 44mm (2'10" x 6'6")	30377
	838 x 1981 x 44mm (2'9" x 6'6")	30314
	813 x 2032 x 44mm (2'8" x 6'8")	30339
	762 x 1981 x 44mm (2'6" x 6'6")	30311
	711 x 1981 x 44mm (2'4" x 6'6")	30315
	686 x 1981 x 44mm (2'3" x 6'6")	30316
	610 x 1981 x 44mm (2'0" x 6'6")	30317
	533 x 1981 x 44mm (1'9" x 6'6")	30318 4
	457 x 1981 x 44mm (1'6" x 6'6")	30319 <sup>2</sup>
5		
Ð	Door Size	Code
3SI	926 x 2040 x 54mm Standard Metric	13258
ŭ	826 x 2040 x 54mm Standard Metric	13256
e,	726 x 2040 x 54mm Standard Metric	13253
.≛ ∪	626 x 2040 x 54mm Standard Metric	13251
÷	914 x 1981 x 54mm (3'0" x 6'6")	13260
90	838 x 1981 x 54mm (2'9" x 6'6")	13257
FD60 Firemaster	813 x 2032 x 54mm (2'8" x 6'8")	13255
<u> </u>	762 x 1981 x 54mm (2'6" x 6'6")	13254
	686 x 1981 x 54mm (2'3" x 6'6")	13252

Bool Cize	0000
926 x 2040 x 54mm Standard Metric	13258
826 x 2040 x 54mm Standard Metric	13256
726 x 2040 x 54mm Standard Metric	13253
626 x 2040 x 54mm Standard Metric	13251
914 x 1981 x 54mm (3'0" x 6'6")	13260
838 x 1981 x 54mm (2'9" x 6'6")	13257
813 x 2032 x 54mm (2'8" x 6'8")	13255
762 x 1981 x 54mm (2'6" x 6'6")	13254
686 x 1981 x 54mm (2'3" x 6'6")	13252







<sup>2</sup> Two Panels only.

- + Option Plus
--------------------

See P88

	Technical Information
--	--------------------------

		4 Panel Textured
Standard Core	Door Size	Code
ő	926 x 2040 x 40mm Standard Metric	12629
Ō	864 x 2040 x 40mm Standard Metric	12678
lar	826 x 2040 x 40mm Standard Metric	12638
рс	726 x 2040 x 40mm Standard Metric	12637
ta	626 x 2040 x 40mm Standard Metric 526 x 2040 x 40mm Standard Metric	12636 12635 <sup>2</sup>
0)	914 x 1981 x 35mm (3'0" x 6'6")	12680
	864 x 1981 x 35mm (2'10" x 6'6")	12677
	838 x 1981 x 35mm (2'9" x 6'6")	12614
	813 x 2032 x 35mm (2'8" x 6'8")	12639
	762 x 1981 x 35mm (2'6" x 6'6")	12611
	711 x 1981 x 35mm (2'4" x 6'6") 686 x 1981 x 35mm (2'3" x 6'6")	12615
	610 x 1981 x 35mm (2'0" x 6'6")	12617
	533 x 1981 x 35mm (1'9" x 6'6")	12618 <sup>2</sup>
	457 x 1981 x 35mm (1'6" x 6'6")	12619 <sup>2</sup>
$\overline{\mathbf{O}}$		
Semi Solid	Door Size	Code
Š	926 x 2040 x 40mm Standard Metric	11229
3	864 x 2040 x 40mm Standard Metric 826 x 2040 x 40mm Standard Metric	11278
, el	726 x 2040 x 40mm Standard Metric	11238
0)	626 x 2040 x 40mm Standard Metric	11236
	526 x 2040 x 40mm Standard Metric	11235 <sup>2</sup>
	914 x 1981 x 35mm (3'0" x 6'6")	11280
	864 x 1981 x 35mm (2'10" x 6'6")	11277
	838 x 1981 x 35mm (2'9" x 6'6") 762 x 1981 x 35mm (2'6" x 6'6")	11214
	686 x 1981 x 35mm (2'3" x 6'6")	11216
	610 x 1981 x 35mm (2'0" x 6'6")	11217
	533 x 1981 x 35mm (1'9" x 6'6")	11218 <sup>2</sup>
	457 x 1981 x 35mm (1'6" x 6'6")	11219 <sup>2</sup>
σ	Door Sizo	Codo
Safe 'N' Sound	Door Size	Code
ō	926 x 2040 x 40mm Standard Metric 864 x 2040 x 40mm Standard Metric	<u>    19629    </u> 19678
2	826 x 2040 x 40mm Standard Metric	19638
Ļ	726 x 2040 x 40mm Standard Metric	19637
lfe	626 x 2040 x 40mm Standard Metric	19636
So	526 x 2040 x 40mm Standard Metric	19635 <sup>2</sup>
	914 x 1981 x 35mm (3'0" x 6'6")	19680
	864 x 1981 x 35mm (2'10" x 6'6") 838 x 1981 x 35mm (2'9" x 6'6")	<u>19677</u> 19614
	762 x 1981 x 35mm (2'6" x 6'6")	19611
	686 x 1981 x 35mm (2'3" x 6'6")	19616
	610 x 1981 x 35mm (2'0" x 6'6")	19617
	533 x 1981 x 35mm (1'9" x 6'6")	19618 <sup>2</sup>
	457 x 1981 x 35mm (1'6" x 6'6")	19619 <sup>2</sup>
9	Door Size	Code
FD30 Fireshield	926 x 2040 x 44mm Standard Metric	23729
sp	864 x 2040 x 44mm Standard Metric	23778
ire	826 x 2040 x 44mm Standard Metric	23738
Ш	726 x 2040 x 44mm Standard Metric	23737
30	626 x 2040 x 44mm Standard Metric	23736
	526 x 2040 x 44mm Standard Metric 914 x 1981 x 44mm (3'0" x 6'6")	23735 <sup>2</sup> 23780
	864 x 1981 x 44mm (2'10" x 6'6")	23777
	838 x 1981 x 44mm (2'9" x 6'6")	23714
	813 x 2032 x 44mm (2'8" x 6'8")	23739
	711 x 1981 x 44mm (2'4" x 6'6")	23757
	762 x 1981 x 44mm (2'6" x 6'6") 686 x 1981 x 44mm (2'3" x 6'6")	23711 23716
	610 x 1981 x 44mm (2'0" x 6'6")	23717
	533 x 1981 x 44mm (1'9" x 6'6")	23718 <sup>2</sup>
	457 x 1981 x 44mm (1'6" x 6'6")	23719 <sup>2</sup>
L U	Door Size	Code
FD60 Firemaster		
na	926 x 2040 x 54mm Standard Metric 826 x 2040 x 54mm Standard Metric	13268
eL	726 x 2040 x 54mm Standard Metric	13263
L	626 x 2040 x 54mm Standard Metric	13261
0	914 x 1981 x 54mm (3'0" x 6'6")	13270
00	838 x 1981 x 54mm (2'9" x 6'6") 813 x 2032 x 54mm (2'8" x 6'8")	13267
Ц	813 x 2032 x 54mm (2'8" x 6'8") 762 x 1981 x 54mm (2'6" x 6'6")	13265

Door Size		Code
926 x 2040 x 54mm Standard Metric	_	13268
826 x 2040 x 54mm Standard Metric		13266
726 x 2040 x 54mm Standard Metric		13263
626 x 2040 x 54mm Standard Metric		13261
914 x 1981 x 54mm (3'0" x 6'6")		13270
838 x 1981 x 54mm (2'9" x 6'6")		13267
813 x 2032 x 54mm (2'8" x 6'8")	_	13265
762 x 1981 x 54mm (2'6" x 6'6")	_	13264
686 x 1981 x 54mm (2'3" x 6'6")		13262

R	i _	FO	Ы
	_		ıu

<b>Door Size</b> To suit opening size	Code
762 x 1981 x 35mm (2'6" x 6'6")	14867
610 x 1981 x 35mm (2'0" x 6'6")	14865

### **Replacement Bi-Fold** Track & Fitting Pack

<b>Door Size</b> To suit opening size	Code
762 x 1981 x 35mm (2'6" x 6'6")	51122
610 x 1981 x 35mm (2'2" x 6'6")	43083

5 Panel



		Smooth
Standard Core	Door Size	Code
ŭ	826 x 2040 x 40mm Standard Metric	58138
σ	726 x 2040 x 40mm Standard Metric	58137
a	626 x 2040 x 40mm Standard Metric	58136
Ď	864 x 1981 x 35mm (2'10" x 6'6")	58177
aL	838 x 1981 x 35mm (2'9" x 6'6")	58114
St	762 x 1981 x 35mm (2'6" x 6'6")	58111
	711 x 1981 x 35mm (2'4" x 6'6")	58115
	_686 x 1981 x 35mm (2'3" x 6'6")	58116
	610 x 1981 x 35mm (2'0" x 6'6")	58117
	533 x 1981 x 35mm (1'9" x 6'6")	58118
	457 x 1981 x 35mm (1'6" x 6'6")	58119
FD30 Fireshield	Door Size	Code
Ē	826 x 2040 x 44mm Standard Metric	58438
es	726 x 2040 x 44mm Standard Metric	58437
Ξ	626 x 2040 x 44mm Standard Metric	58436
LL O	914 x 1981 x 44mm (3'0" x 6'6")	58477
M M	838 x 1981 x 44mm (2'9" x 6'6")	58414
Ď	762 x 1981 x 44mm (2'6" x 6'6")	58411
Ш	711 x 1981 x 44mm (2'4" x 6'6")	58415
	686 x 1981 x 44mm (2'3" x 6'6")	58416
	610 x 1981 x 44mm (2'0" x 6'6")	58419
2		
<sup>=</sup> D60 Firemaster	Door Size	Code
as	826 x 2040 x 54mm Standard Metric	-
Ξ	726 x 2040 x 54mm Standard Metric	
P	626 x 2040 x 54mm Standard Metric	
i.	914 x 1981 x 54mm (3'0" x 6'6")	-
0	838 x 1981 x 54mm (2'9" x 6'6")	58514
0	762 x 1981 x 54mm (2'6" x 6'6")	58511
	686 x 1981 x 54mm (2'3" x 6'6")	-



See P88









<sup>3</sup> Three Panels only.

Plus
------

See P88



		Smooth
Standard Core	Door Size	Code
ů	926 x 2040 x 40mm Standard Metric	13529
$\overline{\sigma}$	826 x 2040 x 40mm Standard Metric	13538
aĽ	726 x 2040 x 40mm Standard Metric	13537
ğ	626 x 2040 x 40mm Standard Metric	13536
Ч	526 x 2040 x 40mm Standard Metric	13535 <sup>3</sup>
ů,	914 x 1981 x 35mm (3'0" x 6'6")	13580
• /	864 x 1981 x 35mm (2'10" x 6'6")	13577
	838 x 1981 x 35mm (2'9" x 6'6")	13514
	813 x 2032 x 35mm (2'8" x 6'8")	13539
	762 x 1981 x 35mm (2'6" x 6'6")	13511
	711 x 1981 x 35mm (2'4" x 6'6")	13515
	686 x 1981 x 35mm (2'3" x 6'6")	13516
	610 x 1981 x 35mm (2'0" x 6'6")	13517
	533 x 1981 x 35mm (1'9" x 6'6")	13518 3
	457 x 1981 x 35mm (1'6" x 6'6")	13519 <sup>3</sup>
Semi Solid	Door Size	Code
0	926 x 2040 x 40mm Standard Metric	21729
	826 x 2040 x 40mm Standard Metric	21738
E	726 x 2040 x 40mm Standard Metric	21737
С С С	626 x 2040 x 40mm Standard Metric	21736
• /	526 x 2040 x 40mm Standard Metric	21735 <sup>3</sup>
	914 x 1981 x 35mm (3'0" x 6'6")	21780
	864 x 1981 x 35mm (2'10" x 6'6")	21777
	838 x 1981 x 35mm (2'9" x 6'6")	21714
	762 x 1981 x 35mm (2'6" x 6'6")	21711
	686 x 1981 x 35mm (2'3" x 6'6")	21716
	610 x 1981 x 35mm (2'0" x 6'6")	21717
	533 x 1981 x 35mm (1'9" x 6'6")	21718 3
	457 x 1981 x 35mm (1'6" x 6'6")	21719 3
$\overline{\mathbf{n}}$		
hd	Door Size	Code
punc	Door Size 926 x 2040 x 40mm Standard Metric	<b>Code</b> 25429
Sound		
N' Sound	926 x 2040 x 40mm Standard Metric	25429
N' Sound	926 x 2040 x 40mm Standard Metric 826 x 2040 x 40mm Standard Metric	25429 25438
afe 'N' Sound	926 x 2040 x 40mm Standard Metric 826 x 2040 x 40mm Standard Metric 726 x 2040 x 40mm Standard Metric	25429 25438 25437
Safe 'N' Sound	926 x 2040 x 40mm Standard Metric           826 x 2040 x 40mm Standard Metric           726 x 2040 x 40mm Standard Metric           626 x 2040 x 40mm Standard Metric           526 x 2040 x 40mm Standard Metric           914 x 1981 x 35mm (3'0" x 6'6")	25429 25438 25437 25436 25435 <sup>3</sup> 25480
Safe 'N' Sound	926 x 2040 x 40mm Standard Metric 826 x 2040 x 40mm Standard Metric 726 x 2040 x 40mm Standard Metric 626 x 2040 x 40mm Standard Metric 526 x 2040 x 40mm Standard Metric 914 x 1981 x 35mm (3'0" x 6'6") 864 x 1981 x 35mm (2'10" x 6'6")	25429 25438 25437 25436 25435 <sup>3</sup>
Safe 'N' Sound	926 x 2040 x 40mm Standard Metric 826 x 2040 x 40mm Standard Metric 726 x 2040 x 40mm Standard Metric 626 x 2040 x 40mm Standard Metric 526 x 2040 x 40mm Standard Metric 914 x 1981 x 35mm (3'0" x 6'6") 864 x 1981 x 35mm (2'10" x 6'6") 838 x 1981 x 35mm (2'9" x 6'6")	25429 25438 25437 25436 25435 <sup>3</sup> 25480 25477 25414
Safe 'N' Sound	926 x 2040 x 40mm Standard Metric 826 x 2040 x 40mm Standard Metric 726 x 2040 x 40mm Standard Metric 626 x 2040 x 40mm Standard Metric 526 x 2040 x 40mm Standard Metric 914 x 1981 x 35mm (3'0" x 6'6") 864 x 1981 x 35mm (2'10" x 6'6") 838 x 1981 x 35mm (2'9" x 6'6") 762 x 1981 x 35mm (2'6" x 6'6")	25429 25438 25437 25436 25435 <sup>3</sup> 25480 25477 25414 25411
Safe 'N' Sound	926 x 2040 x 40mm Standard Metric           826 x 2040 x 40mm Standard Metric           726 x 2040 x 40mm Standard Metric           626 x 2040 x 40mm Standard Metric           526 x 2040 x 40mm Standard Metric           914 x 1981 x 35mm (3'0" x 6'6")           864 x 1981 x 35mm (2'10" x 6'6")           838 x 1981 x 35mm (2'0" x 6'6")           762 x 1981 x 35mm (2'6" x 6'6")           686 x 1981 x 35mm (2'3" x 6'6")	25429 25438 25437 25436 25435 <sup>3</sup> 25480 25477 25414 25411 25416
Safe 'N' Sound	926 x 2040 x 40mm Standard Metric           826 x 2040 x 40mm Standard Metric           726 x 2040 x 40mm Standard Metric           626 x 2040 x 40mm Standard Metric           526 x 2040 x 40mm Standard Metric           914 x 1981 x 35mm (3'0" x 6'6")           864 x 1981 x 35mm (2'10" x 6'6")           838 x 1981 x 35mm (2'10" x 6'6")           762 x 1981 x 35mm (2'6" x 6'6")           686 x 1981 x 35mm (2'3" x 6'6")           610 x 1981 x 35mm (2'0" x 6'6")	25429 25438 25437 25436 25435 <sup>3</sup> 25480 25477 25414 25411 25416 25417
Safe 'N' Sound	926 x 2040 x 40mm Standard Metric           826 x 2040 x 40mm Standard Metric           726 x 2040 x 40mm Standard Metric           626 x 2040 x 40mm Standard Metric           526 x 2040 x 40mm Standard Metric           914 x 1981 x 35mm (3'0" x 6'6")           864 x 1981 x 35mm (2'10" x 6'6")           838 x 1981 x 35mm (2'10" x 6'6")           762 x 1981 x 35mm (2'6" x 6'6")           686 x 1981 x 35mm (2'3" x 6'6")           610 x 1981 x 35mm (2'0" x 6'6")           533 x 1981 x 35mm (1'9" x 6'6")	25429 25438 25437 25436 25435 <sup>3</sup> 25480 25477 25414 25411 25416 25417 25418 <sup>3</sup>
Safe 'N' Sound	926 x 2040 x 40mm Standard Metric           826 x 2040 x 40mm Standard Metric           726 x 2040 x 40mm Standard Metric           626 x 2040 x 40mm Standard Metric           526 x 2040 x 40mm Standard Metric           914 x 1981 x 35mm (3'0" x 6'6")           864 x 1981 x 35mm (2'10" x 6'6")           838 x 1981 x 35mm (2'10" x 6'6")           762 x 1981 x 35mm (2'6" x 6'6")           686 x 1981 x 35mm (2'3" x 6'6")           610 x 1981 x 35mm (2'0" x 6'6")	25429 25438 25437 25436 25435 <sup>3</sup> 25480 25477 25414 25411 25416 25417
	926 x 2040 x 40mm Standard Metric 826 x 2040 x 40mm Standard Metric 726 x 2040 x 40mm Standard Metric 626 x 2040 x 40mm Standard Metric 526 x 2040 x 40mm Standard Metric 914 x 1981 x 35mm (3'0" x 6'6") 864 x 1981 x 35mm (2'10" x 6'6") 838 x 1981 x 35mm (2'10" x 6'6") 762 x 1981 x 35mm (2'0" x 6'6") 686 x 1981 x 35mm (2'3" x 6'6") 610 x 1981 x 35mm (2'0" x 6'6") 533 x 1981 x 35mm (1'9" x 6'6") 457 x 1981 x 35mm (1'6" x 6'6")	25429 25438 25437 25436 25435 <sup>3</sup> 25480 25477 25414 25411 25416 25417 25418 <sup>3</sup> 25419 <sup>3</sup>
	926 x 2040 x 40mm Standard Metric           826 x 2040 x 40mm Standard Metric           726 x 2040 x 40mm Standard Metric           626 x 2040 x 40mm Standard Metric           526 x 2040 x 40mm Standard Metric           914 x 1981 x 35mm (3'0" x 6'6")           864 x 1981 x 35mm (2'10" x 6'6")           838 x 1981 x 35mm (2'10" x 6'6")           762 x 1981 x 35mm (2'6" x 6'6")           686 x 1981 x 35mm (2'3" x 6'6")           610 x 1981 x 35mm (2'0" x 6'6")           533 x 1981 x 35mm (1'9" x 6'6")	25429 25438 25437 25436 25435 <sup>3</sup> 25480 25477 25414 25411 25416 25417 25418 <sup>3</sup>
	926 x 2040 x 40mm Standard Metric 826 x 2040 x 40mm Standard Metric 726 x 2040 x 40mm Standard Metric 626 x 2040 x 40mm Standard Metric 526 x 2040 x 40mm Standard Metric 914 x 1981 x 35mm (3'0" x 6'6") 864 x 1981 x 35mm (2'10" x 6'6") 838 x 1981 x 35mm (2'10" x 6'6") 762 x 1981 x 35mm (2'0" x 6'6") 686 x 1981 x 35mm (2'3" x 6'6") 610 x 1981 x 35mm (2'0" x 6'6") 533 x 1981 x 35mm (1'9" x 6'6") 457 x 1981 x 35mm (1'6" x 6'6")	25429 25438 25437 25436 25435 <sup>3</sup> 25480 25477 25414 25411 25416 25417 25418 <sup>3</sup> 25419 <sup>3</sup>
	926 x 2040 x 40mm Standard Metric 826 x 2040 x 40mm Standard Metric 726 x 2040 x 40mm Standard Metric 626 x 2040 x 40mm Standard Metric 526 x 2040 x 40mm Standard Metric 914 x 1981 x 35mm (3'0" x 6'6") 864 x 1981 x 35mm (2'10" x 6'6") 838 x 1981 x 35mm (2'0" x 6'6") 762 x 1981 x 35mm (2'3" x 6'6") 686 x 1981 x 35mm (2'3" x 6'6") 610 x 1981 x 35mm (2'0" x 6'6") 533 x 1981 x 35mm (1'9" x 6'6") 457 x 1981 x 35mm (1'6" x 6'6") <b>Door Size</b>	25429 25438 25437 25436 25435 <sup>3</sup> 25480 25477 25414 25411 25416 25417 25418 <sup>3</sup> 25419 <sup>3</sup>
	926 x 2040 x 40mm Standard Metric           826 x 2040 x 40mm Standard Metric           726 x 2040 x 40mm Standard Metric           626 x 2040 x 40mm Standard Metric           526 x 2040 x 40mm Standard Metric           914 x 1981 x 35mm (3'0" x 6'6")           864 x 1981 x 35mm (2'10" x 6'6")           864 x 1981 x 35mm (2'10" x 6'6")           762 x 1981 x 35mm (2'0" x 6'6")           686 x 1981 x 35mm (2'3" x 6'6")           610 x 1981 x 35mm (2'0" x 6'6")           533 x 1981 x 35mm (1'9" x 6'6")           457 x 1981 x 35mm (1'6" x 6'6")           Door Size           926 x 2040 x 44mm Standard Metric	25429 25438 25437 25436 25435 <sup>3</sup> 25480 25477 25414 25411 25416 25417 25418 <sup>3</sup> 25419 <sup>3</sup> <b>Code</b> 24029
	926 x 2040 x 40mm Standard Metric           826 x 2040 x 40mm Standard Metric           726 x 2040 x 40mm Standard Metric           626 x 2040 x 40mm Standard Metric           526 x 2040 x 40mm Standard Metric           914 x 1981 x 35mm (3'0" x 6'6")           864 x 1981 x 35mm (2'10" x 6'6")           864 x 1981 x 35mm (2'10" x 6'6")           762 x 1981 x 35mm (2'0" x 6'6")           686 x 1981 x 35mm (2'0" x 6'6")           610 x 1981 x 35mm (2'0" x 6'6")           533 x 1981 x 35mm (1'9" x 6'6")           457 x 1981 x 35mm (1'6" x 6'6")           Door Size           926 x 2040 x 44mm Standard Metric           826 x 2040 x 44mm Standard Metric	25429 25438 25437 25436 25435 <sup>3</sup> 25480 25477 25414 25411 25416 25417 25418 <sup>3</sup> 25419 <sup>3</sup> <b>Code</b> 24029 24038
	926 x 2040 x 40mm Standard Metric 826 x 2040 x 40mm Standard Metric 726 x 2040 x 40mm Standard Metric 626 x 2040 x 40mm Standard Metric 526 x 2040 x 40mm Standard Metric 914 x 1981 x 35mm (2'0" x 6'6") 864 x 1981 x 35mm (2'0" x 6'6") 762 x 1981 x 35mm (2'0" x 6'6") 686 x 1981 x 35mm (2'0" x 6'6") 610 x 1981 x 35mm (2'0" x 6'6") 533 x 1981 x 35mm (1'0" x 6'6") 457 x 1981 x 35mm (1'6" x 6'6") 926 x 2040 x 44mm Standard Metric 826 x 2040 x 44mm Standard Metric 726 x 2040 x 44mm Standard Metric 526 x 2040 x 44mm Standard Metric 526 x 2040 x 44mm Standard Metric	25429 25438 25437 25436 25435 <sup>3</sup> 25480 25477 25414 25411 25416 25417 25418 <sup>3</sup> 25419 <sup>3</sup> <b>Code</b> 24029 24038 24037 24036 24035 <sup>3</sup>
	926 x 2040 x 40mm Standard Metric 826 x 2040 x 40mm Standard Metric 726 x 2040 x 40mm Standard Metric 626 x 2040 x 40mm Standard Metric 526 x 2040 x 40mm Standard Metric 914 x 1981 x 35mm (2'0" x 6'6") 864 x 1981 x 35mm (2'0" x 6'6") 762 x 1981 x 35mm (2'0" x 6'6") 686 x 1981 x 35mm (2'0" x 6'6") 610 x 1981 x 35mm (2'0" x 6'6") 610 x 1981 x 35mm (2'0" x 6'6") 457 x 1981 x 35mm (1'0" x 6'6") 926 x 2040 x 44mm Standard Metric 826 x 2040 x 44mm Standard Metric 726 x 2040 x 44mm Standard Metric 626 x 2040 x 44mm Standard Metric 526 x 2040 x 44mm Standard Metric 526 x 2040 x 44mm Standard Metric 914 x 1981 x 44mm (3'0" x 6'6")	25429 25438 25437 25436 25435 <sup>3</sup> 25480 25477 25414 25417 25416 25417 25418 <sup>3</sup> 25419 <sup>3</sup> <b>Code</b> 24029 24038 24037 24036 24035 <sup>3</sup> 24080
FD30 Fireshield Safe 'N' Sound	926 x 2040 x 40mm Standard Metric 826 x 2040 x 40mm Standard Metric 726 x 2040 x 40mm Standard Metric 626 x 2040 x 40mm Standard Metric 526 x 2040 x 40mm Standard Metric 914 x 1981 x 35mm (2'0" x 6'6") 864 x 1981 x 35mm (2'10" x 6'6") 838 x 1981 x 35mm (2'0" x 6'6") 762 x 1981 x 35mm (2'0" x 6'6") 686 x 1981 x 35mm (2'0" x 6'6") 610 x 1981 x 35mm (2'0" x 6'6") 533 x 1981 x 35mm (1'9" x 6'6") 457 x 1981 x 35mm (1'9" x 6'6") 926 x 2040 x 44mm Standard Metric 826 x 2040 x 44mm Standard Metric 626 x 2040 x 44mm Standard Metric 526 x 2040 x 44mm Standard Metric 526 x 2040 x 44mm Standard Metric 914 x 1981 x 44mm (3'0" x 6'6") 864 x 1981 x 44mm (2'10" x 6'6")	25429 25438 25437 25436 25435 <sup>3</sup> 25480 25477 25414 25416 25416 25417 25418 <sup>3</sup> 25419 <sup>3</sup> <b>Code</b> 24029 24038 24037 24036 24035 <sup>3</sup> 24080 24077
	926 x 2040 x 40mm Standard Metric 826 x 2040 x 40mm Standard Metric 726 x 2040 x 40mm Standard Metric 626 x 2040 x 40mm Standard Metric 526 x 2040 x 40mm Standard Metric 914 x 1981 x 35mm (3'0" x 6'6") 864 x 1981 x 35mm (2'10" x 6'6") 762 x 1981 x 35mm (2'9" x 6'6") 686 x 1981 x 35mm (2'6" x 6'6") 610 x 1981 x 35mm (2'0" x 6'6") 533 x 1981 x 35mm (1'9" x 6'6") 457 x 1981 x 35mm (1'9" x 6'6") 926 x 2040 x 44mm Standard Metric 826 x 2040 x 44mm Standard Metric 526 x 2040 x 44mm Standard Metric 914 x 1981 x 44mm (3'0" x 6'6") 864 x 1981 x 44mm (2'10" x 6'6") 838 x 1981 x 44mm (2'10" x 6'6")	25429 25438 25437 25436 25435 <sup>3</sup> 25480 25477 25414 25411 25416 25417 25418 <sup>3</sup> 25419 <sup>3</sup> <b>Code</b> 24029 24038 24037 24036 24035 <sup>3</sup> 24036
	926 x 2040 x 40mm Standard Metric 826 x 2040 x 40mm Standard Metric 726 x 2040 x 40mm Standard Metric 626 x 2040 x 40mm Standard Metric 526 x 2040 x 40mm Standard Metric 914 x 1981 x 35mm (3'0" x 6'6") 864 x 1981 x 35mm (2'10" x 6'6") 838 x 1981 x 35mm (2'0" x 6'6") 762 x 1981 x 35mm (2'0" x 6'6") 686 x 1981 x 35mm (2'0" x 6'6") 610 x 1981 x 35mm (2'0" x 6'6") 533 x 1981 x 35mm (1'0" x 6'6") 457 x 1981 x 35mm (1'6" x 6'6") 926 x 2040 x 44mm Standard Metric 826 x 2040 x 44mm Standard Metric 726 x 2040 x 44mm Standard Metric 526 x 2040 x 44mm Standard Metric 526 x 2040 x 44mm Standard Metric 914 x 1981 x 44mm (3'0" x 6'6") 864 x 1981 x 44mm (2'10" x 6'6") 838 x 1981 x 44mm (2'10" x 6'6") 813 x 2032 x 44mm (2'8" x 6'8")	25429 25438 25437 25436 25435 <sup>3</sup> 25480 25477 25414 25411 25416 25417 25418 <sup>3</sup> 25419 <sup>3</sup> <b>Code</b> 24029 24038 24037 24036 24037 24036 24037 24036
	926 x 2040 x 40mm Standard Metric 826 x 2040 x 40mm Standard Metric 726 x 2040 x 40mm Standard Metric 626 x 2040 x 40mm Standard Metric 526 x 2040 x 40mm Standard Metric 914 x 1981 x 35mm (3'0" x 6'6") 864 x 1981 x 35mm (2'10" x 6'6") 838 x 1981 x 35mm (2'0" x 6'6") 762 x 1981 x 35mm (2'6" x 6'6") 610 x 1981 x 35mm (2'0" x 6'6") 610 x 1981 x 35mm (2'0" x 6'6") 533 x 1981 x 35mm (1'9" x 6'6") 457 x 1981 x 35mm (1'6" x 6'6") 926 x 2040 x 44mm Standard Metric 826 x 2040 x 44mm Standard Metric 726 x 2040 x 44mm Standard Metric 626 x 2040 x 44mm Standard Metric 526 x 2040 x 44mm Standard Metric 914 x 1981 x 44mm (3'0" x 6'6") 838 x 1981 x 44mm (2'10" x 6'6") 838 x 1981 x 44mm (2'10" x 6'6") 813 x 2032 x 44mm (2'8" x 6'8") 762 x 1981 x 44mm (2'6" x 6'6")	25429 25438 25437 25436 25435 <sup>3</sup> 25480 25477 25414 25411 25416 25417 25418 <sup>3</sup> 25419 <sup>3</sup> <b>Code</b> 24029 24038 24037 24036 24037 24036 24037 24036
	926 x 2040 x 40mm Standard Metric 826 x 2040 x 40mm Standard Metric 726 x 2040 x 40mm Standard Metric 626 x 2040 x 40mm Standard Metric 914 x 1981 x 35mm (3'0" x 6'6") 864 x 1981 x 35mm (2'10" x 6'6") 838 x 1981 x 35mm (2'0" x 6'6") 762 x 1981 x 35mm (2'0" x 6'6") 610 x 1981 x 35mm (2'0" x 6'6") 610 x 1981 x 35mm (2'0" x 6'6") 610 x 1981 x 35mm (2'0" x 6'6") 633 x 1981 x 35mm (1'9" x 6'6") 457 x 1981 x 35mm (1'6" x 6'6") 926 x 2040 x 44mm Standard Metric 826 x 2040 x 44mm Standard Metric 626 x 2040 x 44mm Standard Metric 526 x 2040 x 44mm Standard Metric 914 x 1981 x 44mm (3'0" x 6'6") 838 x 1981 x 44mm (2'0" x 6'6") 813 x 2032 x 44mm (2'8" x 6'8") 762 x 1981 x 44mm (2'4" x 6'6")	25429 25438 25437 25436 25435 <sup>3</sup> 25480 25477 25414 25411 25416 25417 25418 <sup>3</sup> 25419 <sup>3</sup> <b>Code</b> 24029 24038 24037 24036 24037 24036 24037 24036 24037
	926 x 2040 x 40mm Standard Metric           826 x 2040 x 40mm Standard Metric           726 x 2040 x 40mm Standard Metric           626 x 2040 x 40mm Standard Metric           526 x 2040 x 40mm Standard Metric           914 x 1981 x 35mm (3'0" x 6'6")           864 x 1981 x 35mm (2'10" x 6'6")           864 x 1981 x 35mm (2'0" x 6'6")           762 x 1981 x 35mm (2'0" x 6'6")           686 x 1981 x 35mm (2'0" x 6'6")           610 x 1981 x 35mm (2'0" x 6'6")           633 x 1981 x 35mm (2'0" x 6'6")           645 x 1981 x 35mm (2'0" x 6'6")           645 x 1981 x 35mm (1'9" x 6'6")           457 x 1981 x 35mm (1'9" x 6'6")           926 x 2040 x 44mm Standard Metric           826 x 2040 x 44mm Standard Metric           526 x 2040 x 44mm Standard Metric           526 x 2040 x 44mm Standard Metric           526 x 2040 x 44mm Standard Metric           914 x 1981 x 44mm (2'0" x 6'6")           838 x 1981 x 44mm (2'0" x 6'6")           838 x 1981 x 44mm (2'0" x 6'6")           838 x 1981 x 44mm (2'6" x 6'6")           762 x 1981 x 44mm (2'6" x 6'6")           711 x 1981 x 44mm (2'4" x 6'6")           686 x 1981 x 44mm (2'4" x 6'6")	25429 25438 25437 25436 25435 <sup>3</sup> 25480 25477 25414 25411 25416 25417 25418 <sup>3</sup> 25419 <sup>3</sup> <b>Code</b> 24029 24038 24037 24036 24035 <sup>3</sup> 24036 24037 24014 24039 24011 24057 24016
	926 x 2040 x 40mm Standard Metric         826 x 2040 x 40mm Standard Metric         726 x 2040 x 40mm Standard Metric         626 x 2040 x 40mm Standard Metric         926 x 2040 x 40mm Standard Metric         926 x 2040 x 40mm Standard Metric         926 x 2040 x 40mm Standard Metric         914 x 1981 x 35mm (3'0" x 6'6")         864 x 1981 x 35mm (2'10" x 6'6")         838 x 1981 x 35mm (2'9" x 6'6")         686 x 1981 x 35mm (2'0" x 6'6")         610 x 1981 x 35mm (2'0" x 6'6")         610 x 1981 x 35mm (1'9" x 6'6")         533 x 1981 x 35mm (1'9" x 6'6")         457 x 1981 x 35mm (1'6" x 6'6")         457 x 1981 x 35mm (1'6" x 6'6")         626 x 2040 x 44mm Standard Metric         826 x 2040 x 44mm Standard Metric         526 x 2040 x 44mm Standard Metric         914 x 1981 x 44mm (2'0" x 6'6")         838 x 1981 x 44mm (2'0" x 6'6")         838 x 1981 x 44mm (2'0" x 6'6")         813 x 2032 x 44mm (2'8" x 6'8")         762 x 1981 x 44mm (2'4" x 6'6")         636 x 1981 x 44mm (2'4" x 6'6")         636 x 1981 x 44mm (2'4" x 6'6")         636 x 1981 x 44mm (2'4" x 6'6")	25429 25438 25437 25436 25435 <sup>3</sup> 25480 25477 25414 25417 25416 25417 25418 <sup>3</sup> 25419 <sup>3</sup> <b>Code</b> 24038 24037 24036 24037 24036 24037 24036 24037 24014 24039 24011 24039
	926 x 2040 x 40mm Standard Metric         826 x 2040 x 40mm Standard Metric         726 x 2040 x 40mm Standard Metric         626 x 2040 x 40mm Standard Metric         526 x 2040 x 40mm Standard Metric         914 x 1981 x 35mm (3'0" x 6'6")         864 x 1981 x 35mm (2'10" x 6'6")         864 x 1981 x 35mm (2'0" x 6'6")         762 x 1981 x 35mm (2'0" x 6'6")         686 x 1981 x 35mm (2'0" x 6'6")         686 x 1981 x 35mm (2'0" x 6'6")         610 x 1981 x 35mm (2'0" x 6'6")         533 x 1981 x 35mm (1'0" x 6'6")         457 x 1981 x 35mm (1'6" x 6'6")         457 x 1981 x 35mm (1'6" x 6'6")         926 x 2040 x 44mm Standard Metric         826 x 2040 x 44mm Standard Metric         726 x 2040 x 44mm Standard Metric         526 x 2040 x 44mm Standard Metric         914 x 1981 x 44mm (2'0" x 6'6")         838 x 1981 x 44mm (2'0" x 6'6")         838 x 1981 x 44mm (2'0" x 6'6")         838 x 1981 x 44mm (2'4" x 6'6")         636 x 1981 x 44mm (2'4" x 6'6")         636 x 1981 x 44mm (2'4" x 6'6")         637 x 1981 x 44mm (2'4" x 6'6")         638 x 1981 x 44mm (2'4" x 6'6")         638 x 1981 x 44mm (2'4" x 6'6")         636 x 1981 x 44mm (2'4" x 6'6")         636 x 1981 x 44mm (2'4" x 6'6")         638 x 1981 x 44	25429 25438 25437 25436 25435 <sup>3</sup> 25480 25477 25414 25411 25416 25417 25418 <sup>3</sup> 25419 <sup>3</sup> <b>Code</b> 24029 24038 24037 24036 24037 24036 24037 24036 24077 24014 24057 24016 24017 24018 <sup>3</sup>
	926 x 2040 x 40mm Standard Metric         826 x 2040 x 40mm Standard Metric         726 x 2040 x 40mm Standard Metric         626 x 2040 x 40mm Standard Metric         926 x 2040 x 40mm Standard Metric         926 x 2040 x 40mm Standard Metric         926 x 2040 x 40mm Standard Metric         914 x 1981 x 35mm (3'0" x 6'6")         864 x 1981 x 35mm (2'10" x 6'6")         838 x 1981 x 35mm (2'9" x 6'6")         686 x 1981 x 35mm (2'0" x 6'6")         610 x 1981 x 35mm (2'0" x 6'6")         610 x 1981 x 35mm (1'9" x 6'6")         533 x 1981 x 35mm (1'9" x 6'6")         457 x 1981 x 35mm (1'6" x 6'6")         457 x 1981 x 35mm (1'6" x 6'6")         626 x 2040 x 44mm Standard Metric         826 x 2040 x 44mm Standard Metric         526 x 2040 x 44mm Standard Metric         914 x 1981 x 44mm (2'0" x 6'6")         838 x 1981 x 44mm (2'0" x 6'6")         838 x 1981 x 44mm (2'0" x 6'6")         813 x 2032 x 44mm (2'8" x 6'8")         762 x 1981 x 44mm (2'4" x 6'6")         636 x 1981 x 44mm (2'4" x 6'6")         636 x 1981 x 44mm (2'4" x 6'6")         636 x 1981 x 44mm (2'4" x 6'6")	25429 25438 25437 25436 25435 <sup>3</sup> 25480 25477 25414 25417 25416 25417 25418 <sup>3</sup> 25419 <sup>3</sup> <b>Code</b> 24038 24037 24036 24037 24036 24037 24036 24037 24014 24039 24011 24039

aster	Door Size
as	926 x 2040 x 54mm Standard Metric
Firem	826 x 2040 x 54mm Standard Metric
ē	726 x 2040 x 54mm Standard Metric
iĒ	626 x 2040 x 54mm Standard Metric
0	914 x 1981 x 54mm (3'0" x 6'6")
õ	838 x 1981 x 54mm (2'9" x 6'6")
$\Box$	813 x 2032 x 54mm (2'8" x 6'8")
ш	762 x 1981 x 54mm (2'6" x 6'6")
	686 x 1981 x 54mm (2'3" x 6'6")

#### 5437 435 <sup>3</sup> 5411 418 <sup>3</sup> 419 <sup>3</sup>

#### **ode** 035 <sup>3</sup> 018 3 019 3

Code
13278
13276
13273
13271
13280
13277
13275
13274
13272

6 Panel Smooth	
Code	
13529	
13538	
13537	
13536	
13535 3	
17580	

### Bi-Fold

<b>Door Size</b> To suit opening size	Code
914 x 1981 x 35mm (3'0" x 6'6")	13368
762 x 1981 x 35mm (2'6" x 6'6")	13367
686 x 1981 x 35mm (2'3" x 6'6")	13366
610 x 1981 x 35mm (2'0" x 6'6")	13365

### Replacement Bi-Fold Track & Fitting Pack

<b>Door Size</b> To suit opening size	Code
914 x 1981 x 35mm (3'0" x 6'6")	43081
762 x 1981 x 35mm (2'6" x 6'6")	51122
686 x 1981 x 35mm (2'3" x 6'6")	51123
610 x 1981 x 35mm (2'0" x 6'6")	43083







<sup>3</sup> Three Panels only.



See P88



See P90

		6 Panel Textured
Standard Core	Door Size	Code
$\odot$	926 x 2040 x 40mm Standard Metric	12429
Q	826 x 2040 x 40mm Standard Metric	12438
lar	726 x 2040 x 40mm Standard Metric	12437
p	626 x 2040 x 40mm Standard Metric	12436
g	526 x 2040 x 40mm Standard Metric	12435 <sup>3</sup>
Ϋ́	914 x 1981 x 35mm (3'0" x 6'6")	12480
	864 x 1981 x 35mm (2'10" x 6'6")	12477
	838 x 1981 x 35mm (2'9" x 6'6")	12414
	813 x 2032 x 35mm (2'8" x 6'8")	12439
	762 x 1981 x 35mm (2'6" x 6'6")	12411
	711 x 1981 x 35mm (2'4" x 6'6")	12415
	686 x 1981 x 35mm (2'3" x 6'6")	12416
	610 x 1981 x 35mm (2'0" x 6'6")	12417
	533 x 1981 x 35mm (1'9" x 6'6")	12418 3
	457 x 1981 x 35mm (1'6" x 6'6")	12419 3
Ц	Door Size	Code
0	926 x 2040 x 40mm Standard Metric	20329
Semi Solid	826 x 2040 x 40mm Standard Metric	20329
Ε	726 x 2040 x 40mm Standard Metric	20337
e,	626 x 2040 x 40mm Standard Metric	20336
0)	526 x 2040 x 40mm Standard Metric	20335 3
	914 x 1981 x 35mm (3'0" x 6'6")	20380
	864 x 1981 x 35mm (2'10" x 6'6")	20377
	838 x 1981 x 35mm (2'9" x 6'6")	20314
	762 x 1981 x 35mm (2'6" x 6'6")	20311
	610 x 1981 x 35mm (2'0" x 6'6")	20317
	686 x 1981 x 35mm (2'3" x 6'6")	20316
	533 x 1981 x 35mm (1'9" x 6'6")	20318 3
	457 x 1981 x 35mm (1'6" x 6'6")	20319 <sup>3</sup>
σ	Deer Size	Code
Safe 'N' Sound	Door Size	Code
ō	926 x 2040 x 40mm Standard Metric	
0)	826 x 2040 x 40mm Standard Metric	
Ž	726 x 2040 x 40mm Standard Metric	23937
رں ران	626 x 2040 x 40mm Standard Metric	23936
afe	526 x 2040 x 40mm Standard Metric	23935 <sup>3</sup>
ŝ	914 x 1981 x 35mm (3'0" x 6'6")	23980
	864 x 1981 x 35mm (2'10" x 6'6")	23977
	838 x 1981 x 35mm (2'9" x 6'6")	23914
	762 x 1981 x 35mm (2'6" x 6'6")	23911
	686 x 1981 x 35mm (2'3" x 6'6")	23916
	610 x 1981 x 35mm (2'0" x 6'6")	23917
	533 x 1981 x 35mm (1'9" x 6'6")	23918 3
	457 x 1981 x 35mm (1'6" x 6'6")	23919 3
FD30 Fireshield	Door Size	Code
jie	926 x 2040 x 44mm Standard Metric	23429
Ś	826 x 2040 x 44mm Standard Metric	23438
e D	726 x 2040 x 44mm Standard Hetric	23437
ίΞ.	626 x 2040 x 44mm Standard Metric	23436
0	526 x 2040 x 44mm Standard Metric	23435 3
03	914 x 1981 x 44mm (3'0" x 6'6")	23480
	864 x 1981 x 44mm (2'10" x 6'6")	23477
_	838 x 1981 x 44mm (2'9" x 6'6")	23414
	813 x 2032 x 44mm (2'8" x 6'8")	23439
	762 x 1981 x 44mm (2'6" x 6'6")	23411
	711 x 1981 x 44mm (2'4" x 6'6")	23457
	686 x 1981 x 44mm (2'3" x 6'6")	23416
	610 x 1981 x 44mm (2'0" x 6'6")	23410
	533 x 1981 x 44mm (1'9" x 6'6")	23418 3
	457 x 1981 x 44mm (1'6" x 6'6")	23419 3

Se         926 x 2040 x 54mm Standard Metric           826 x 2040 x 54mm Standard Metric           726 x 2040 x 54mm Standard Metric           626 x 2040 x 54mm Standard Metric           914 x 1981 x 54mm (3'0" x 6'6")           838 x 1981 x 54mm (2'9" x 6'6")           813 x 2032 x 54mm (2'6" x 6'8")           762 x 1981 x 54mm (2'6" x 6'6")           686 x 1981 x 54mm (2'3" x 6'6")	aster	Door Size
826 x 2040 x 54mm Standard Metric           726 x 2040 x 54mm Standard Metric           626 x 2040 x 54mm Standard Metric           914 x 1981 x 54mm (3'0" x 6'6")           838 x 1981 x 54mm (2'9" x 6'6")           813 x 2032 x 54mm (2'8" x 6'8")           762 x 1981 x 54mm (2'6" x 6'6")	as	926 x 2040 x 54mm Standard Metric
914 x 1981 x 54mm (3'0" x 6'6")           838 x 1981 x 54mm (2'9" x 6'6")           813 x 2032 x 54mm (2'8" x 6'8")           762 x 1981 x 54mm (2'6" x 6'6")	Ě	826 x 2040 x 54mm Standard Metric
914 x 1981 x 54mm (3'0" x 6'6")           838 x 1981 x 54mm (2'9" x 6'6")           813 x 2032 x 54mm (2'8" x 6'8")           762 x 1981 x 54mm (2'6" x 6'6")	ē	726 x 2040 x 54mm Standard Metric
914 x 1981 x 54mm (3'0" x 6'6")           838 x 1981 x 54mm (2'9" x 6'6")           813 x 2032 x 54mm (2'8" x 6'8")           762 x 1981 x 54mm (2'6" x 6'6")	<u>≃</u>	626 x 2040 x 54mm Standard Metric
838 x 1981 x 54mm (2'9" x 6'6")           813 x 2032 x 54mm (2'8" x 6'8")           762 x 1981 x 54mm (2'6" x 6'6")		914 x 1981 x 54mm (3'0" x 6'6")
762 x 1981 x 54mm (2'6" x 6'6")	Ď	838 x 1981 x 54mm (2'9" x 6'6")
· · · · · · · · · · · · · · · · · · ·	Ċ	813 x 2032 x 54mm (2'8" x 6'8")
686 x 1981 x 54mm (2'3" x 6'6")	L	762 x 1981 x 54mm (2'6" x 6'6")
		686 x 1981 x 54mm (2'3" x 6'6")

23914	
23911	
23916	
23917	
23918 <sup>3</sup>	
23919 3	
Code	
<b>Code</b> 23429	
23429	
23429 23438	

13288

13286

13291 \_ 13287

13285 13284 \_

13282

\_ 13283 13281

6 Panel

<b>Door Size</b> To suit opening siz
914 x 1981 x 35mm (3'0" x 6'6")
762 x 1981 x 35mm

**Bi-Fold** 

(2'6" x 6'6")	14767
686 x 1981 x 35mm (2'3" x 6'6")	14766
610 x 1981 x 35mm (2'0" x 6'6")	14765

14768

### Replacement Bi-Fold Track & Fitting Pack

<b>Door Size</b> To suit opening size	Code
914 x 1981 x 35mm (3'0" x 6'6")	43081
762 x 1981 x 35mm (2'6" x 6'6")	51122
686 x 1981 x 35mm (2'3" x 6'6")	51123
610 x 1981 x 35mm (2'0" x 6'6")	43083





## Moulded Glazed

If you've considered removing a wall but are worried that you'll miss the divide once it's gone, or keen to reinstate some sort of partition between two rooms, a glazed moulded door could be the answer.

Bathe your home in natural light, brighten dark corners and expand the feeling of space.



### 1 Panel Clear Glazed

Door Size	Code
926 x 2040 x 40mm Standard Metric	67320
826 x 2040 x 40mm Standard Metric	67321
726 x 2040 x 40mm Standard Metric	67322
626 x 2040 x 40mm Standard Metric	67323
864 x 1981 x 35mm (2'10" x 6'6")	67316
838 x 1981 x 35mm (2'9" x 6'6")	67317
762 x 1981 x 35mm (2'6" x 6'6")	67318
686 x 1981 x 35mm (2'3" x 6'6")	67319

### 4 Light Clear Glazed

Door Size	Code
926 x 2040 x 40mm Standard Metric	72029
826 x 2040 x 40mm Standard Metric	72038
726 x 2040 x 40mm Standard Metric	72037
626 x 2040 x 40mm Standard Metric	72036
864 x 1981 x 35mm (2'10" x 6'6")	72077
838 x 1981 x 35mm (2'9" x 6'6")	72014
762 x 1981 x 35mm (2'6" x 6'6")	72011
686 x 1981 x 35mm (2'3" x 6'6")	72016

### 4 Light Clear Glazed FD30 Fireshield

Door Size	Code
926 x 2040 x 44mm Standard Metric	77329
826 x 2040 x 44mm Standard Metric	77338
838 x 1981 x 44mm (2'9" x 6'6")	77314
762 x 1981 x 44mm (2'6" x 6'6")	77311

### 1 Panel White Leaded Clear Glazed

Door Size	Code
926 x 2040 x 40mm Standard Metric	67304
826 x 2040 x 40mm Standard Metric	67305
726 x 2040 x 40mm Standard Metric	67306
626 x 2040 x 40mm Standard Metric	67307
864 x 1981 x 35mm (2'10" x 6'6")	67300
838 x 1981 x 35mm (2'9" x 6'6")	67301
762 x 1981 x 35mm (2'6" x 6'6")	67302
686 x 1981 x 35mm (2'3" x 6'6")	67303

### 1 Panel Chrome Leaded Clear Glazed

Door Size	Code
926 x 2040 x 40mm Standard Metric	67312
826 x 2040 x 40mm Standard Metric	67313
726 x 2040 x 40mm Standard Metric	67314
626 x 2040 x 40mm Standard Metric	67315
864 x 1981 x 35mm (2'10" x 6'6")	67308
838 x 1981 x 35mm (2'9" x 6'6")	67309
762 x 1981 x 35mm (2'6" x 6'6")	67310
686 x 1981 x 35mm (2'3" x 6'6")	67311





See P90

4 Light Clear Glazed

1 Panel Leaded Clear Glazed





Ladder Smooth Glazed





5 Panel Smooth Glazed



## 3 Light Clear Glazed

Door Size	Code
926 x 2040 x 40mm Standard Metric	75029
826 x 2040 x 40mm Standard Metric	75038
726 x 2040 x 40mm Standard Metric	75037
626 x 2040 x 40mm Standard Metric	75036
864 x 1981 x 35mm (2'10" x 6'6")	75077
838 x 1981 x 35mm (2'9" x 6'6")	75014
762 x 1981 x 35mm (2'6" x 6'6")	75011
686 x 1981 x 35mm (2'3" x 6'6")	75016

## 4 Light Clear Glazed

Door Size	Code
926 x 2040 x 40mm Standard Metric	75129
826 x 2040 x 40mm Standard Metric	75138
726 x 2040 x 40mm Standard Metric	75137
626 x 2040 x 40mm Standard Metric	75136
864 x 1981 x 35mm (2'10" x 6'6")	75177
838 x 1981 x 35mm (2'9" x 6'6")	75114
762 x 1981 x 35mm (2'6" x 6'6")	75111
686 x 1981 x 35mm (2'3" x 6'6")	75116

## 1 Panel Clear Glazed

Door Size	Code
926 x 2040 x 40mm Standard Metric	67320
826 x 2040 x 40mm Standard Metric	67321
726 x 2040 x 40mm Standard Metric	67322
626 x 2040 x 40mm Standard Metric	67323
846 x 1981 x 35mm (2'10" x 6'6")	67316
838 x 1981 x 35mm (2'9" x 6'6")	67317
762 x 1981 x 35mm (2'6" x 6'6")	67318
686 x 1981 x 35mm (2'3" x 6'6")	67319

## 1 Light Clear Etched Glazed

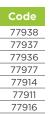
Door Size			Code
926 x 2040 x	40mm Standard Metr	ic	71729
826 x 2040 x -	40mm Standard Metr	ic	71738
726 x 2040 x 4	40mm Standard Metri	ic	71737
626 x 2040 x	40mm Standard Metr	ic	71736
864 x 1981 x 3	5mm (2'10" x 6'6")		71777
838 x 1981 x 3	5mm (2'9" x 6'6")		71714
762 x 1981 x 35	5mm (2'6" x 6'6")		71711
686 x 1981 x 3	5mm (2'3" x 6'6")		71716

## ¾ Light Clear Glazed

726 x 2040 x 40mm Standard Metric 626 x 2040 x 40mm Standard Metric 864 x 1981 x 35mm (2'10" x 6'6") 838 x 1981 x 35mm (2'9" x 6'6")		Door Size
626 x 2040 x 40mm Standard Metric 864 x 1981 x 35mm (2'10" x 6'6") 838 x 1981 x 35mm (2'9" x 6'6")	$\sim$	826 x 2040 x 40mm Standard Metric
864 x 1981 x 35mm (2'10" x 6'6") 838 x 1981 x 35mm (2'9" x 6'6")		726 x 2040 x 40mm Standard Metric
838 x 1981 x 35mm (2'9" x 6'6")		626 x 2040 x 40mm Standard Metric
		864 x 1981 x 35mm (2'10" x 6'6")
700 1001 75 (0)0" 0)0"		838 x 1981 x 35mm (2'9" x 6'6")
762 x 1981 x 35mm (2'6" x 6'6")		762 x 1981 x 35mm (2'6" x 6'6")
686 x 1981 x 35mm (2'3" x 6'6")		686 x 1981 x 35mm (2'3" x 6'6")

## 5 Light Clear Glazed

Door Size
826 x 2040 x 40mm Standard Metric
726 x 2040 x 40mm Standard Metric
626 x 2040 x 40mm Standard Metric
864 x 1981 x 35mm (2'10" x 6'6")
838 x 1981 x 35mm (2'9" x 6'6")
762 x 1981 x 35mm (2'6" x 6'6")
686 x 1981 x 35mm (2'3" x 6'6")





As showcased on the front cover paint reference Dulux Lemon Punch.



## 4 Line Clear Glazed

Door Size	Code
838 x 1981 x 35mm (2'9" x 6'6")	67324
762 x 1981 x 35mm (2'6" x 6'6")	67325
686 x 1981 x 35mm (2'3" x 6'6")	67326
610 x 1981 x 35mm (2'0" x 6'6")	67327

## 4 Line, 4 Light Clear Glazed

Door Size	Code
926 x 2040 x 40mm Standard Metric	75229
826 x 2040 x 40mm Standard Metric	75238
726 x 2040 x 40mm Standard Metric	75237
626 x 2040 x 40mm Standard Metric	75236
864 x 1981 x 35mm (2'10" x 6'6")	75277
838 x 1981 x 35mm (2'9" x 6'6")	75214
762 x 1981 x 35mm (2'6" x 6'6")	75211
686 x 1981 x 35mm (2'3" x 6'6")	75216

## FD30 Fireshield 4 Line, 4 Light Clear Glazed

Door Size	Code
926 x 2040 x 44mm Standard Metric	77429
826 x 2040 x 44mm Standard Metric	77438
838 x 1981 x 44mm (2'9" x 6'6")	77414
762 x 1981 x 44mm (2'6" x 6'6")	77411

## 4 Line, Narrow Clear Glazed

-

Door Size	Code
838 x 1981 x 35mm (2'9" x 6'6")	67328
762 x 1981 x 35mm (2'6" x 6'6")	67329
686 x 1981 x 35mm (2'3" x 6'6")	67330
610 x 1981 x 35mm (2'0" x 6'6")	67331

## 4 Line, Narrow Offset Clear Glazed

	Door Size	Code
	926 x 2040 x 40mm Standard Metric	76829
	826 x 2040 x 40mm Standard Metric	76838
	726 x 2040 x 40mm Standard Metric	76837
	626 x 2040 x 40mm Standard Metric	76836
	864 x 1981 x 35mm (2'10" x 6'6")	76877
·	838 x 1981 x 35mm (2'9" x 6'6")	76814
	762 x 1981 x 35mm (2'6" x 6'6")	76811
	686 x 1981 x 35mm (2'3" x 6'6")	76816

## FD30 Fireshield 4 Line, Narrow Offset Clear Glazed

Door Size	Code
926 x 2040 x 44mm Standard Metric	77529
826 x 2040 x 44mm Standard Metric	77538
838 x 1981 x 44mm (2'9" x 6'6")	77514
762 x 1981 x 44mm (2'6" x 6'6")	77511



See P90

# Horizontal 4 Line 4 Light Smooth Glazed











## Ontario Smooth 10 Light Chrome Glazing Bars

Door Size	Code
826 x 2040 x 40mm Standard Metric	58840
726 x 2040 x 40mm Standard Metric	58838
626 x 2040 x 40mm Standard Metric	58836
526 x 2040 x 40mm Standard Metric	58834
864 x 1981 x 35mm (2'10" x 6'6")	58842
838 x 1981 x 35mm (2'9" x 6'6")	58841
762 x 1981 x 35mm (2'6" x 6'6")	58839
686 x 1981 x 35mm (2'3" x 6'6")	58837
610 x 1981 x 35mm (2'0" x 6'6")	58835

## Ontario Textured 10 Light Chrome Glazing Bars

Door Size	Code
826 x 2040 x 40mm Standard Metric	92448
726 x 2040 x 40mm Standard Metric	92447
626 x 2040 x 40mm Standard Metric	92446
526 x 2040 x 40mm Standard Metric	92445
864 x 1981 x 35mm (2'10" x 6'6")	92487
838 x 1981 x 35mm (2'9" x 6'6")	92464
762 x 1981 x 35mm (2'6" x 6'6")	92461
686 x 1981 x 35mm (2'3" x 6'6")	92467
610 x 1981 x 35mm (2'0" x 6'6")	92465

## Manitoba Textured 6 Light Chrome Glazing Bars

	Door Size	Code
	826 x 2040 x 40mm Standard Metric	92248
	726 x 2040 x 40mm Standard Metric	92247
	626 x 2040 x 40mm Standard Metric	92246
1	864 x 1981 x 35mm (2'10" x 6'6")	92287
	838 x 1981 x 35mm (2'9" x 6'6")	92264
	762 x 1981 x 35mm (2'6" x 6'6")	92261
	686 x 1981 x 35mm (2'3" x 6'6")	92263











## 6 Light White Leading

Door Size	Code
926 x 2040 x 40mm Standard Metric	60525
826 x 2040 x 40mm Standard Metric	60526
726 x 2040 x 40mm Standard Metric	60527
626 x 2040 x 40mm Standard Metric	60528
864 x 1981 x 35mm (2'10" x 6'6")	60521
838 x 1981 x 35mm (2'9" x 6'6")	60522
762 x 1981 x 35mm (2'6" x 6'6")	60523
686 x 1981 x 35mm (2'3" x 6'6")	60524

## 6 Light Chrome Leading

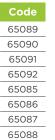
Door Size	Code
926 x 2040 x 40mm Standard Metric	65167
826 x 2040 x 40mm Standard Metric	65168
726 x 2040 x 40mm Standard Metric	65169
626 x 2040 x 40mm Standard Metric	65170
864 x 1981 x 35mm (2'10" x 6'6")	65163
838 x 1981 x 35mm (2'9" x 6'6")	65164
762 x 1981 x 35mm (2'6" x 6'6")	65165
686 x 1981 x 35mm (2'3" x 6'6")	65166

## 10 Light White Leading

Door Size	Code
926 x 2040 x 40mm Standard Metric	59905
826 x 2040 x 40mm Standard Metric	59906
726 x 2040 x 40mm Standard Metric	59907
626 x 2040 x 40mm Standard Metric	59908
864 x 1981 x 35mm (2'10" x 6'6")	59901
838 x 1981 x 35mm (2'9" x 6'6")	59902
762 x 1981 x 35mm (2'6" x 6'6")	59903
686 x 1981 x 35mm (2'3" x 6'6")	59904

## 10 Light Chrome Leading

Door Size	Code
926 x 2040 x 40mm Standard Metric	65089
826 x 2040 x 40mm Standard Metric	65090
726 x 2040 x 40mm Standard Metric	65091
626 x 2040 x 40mm Standard Metric	65092
864 x 1981 x 35mm (2'10" x 6'6")	65085
838 x 1981 x 35mm (2'9" x 6'6")	65086
762 x 1981 x 35mm (2'6" x 6'6")	65087
686 x 1981 x 35mm (2'3" x 6'6")	65088





# Manhattan 10 Light Textured Glazed







See P90

## 6 Light White Leading

Door Size	Code
926 x 2040 x 40mm Standard Metric	59993
826 x 2040 x 40mm Standard Metric	59994
726 x 2040 x 40mm Standard Metric	59995
626 x 2040 x 40mm Standard Metric	59996
864 x 1981 x 35mm (2'10" x 6'6")	59989
838 x 1981 x 35mm (2'9" x 6'6")	59990
762 x 1981 x 35mm (2'6" x 6'6")	59991
686 x 1981 x 35mm (2'3" x 6'6")	59992

## 6 Light Chrome Leading

Door Size	Code
926 x 2040 x 40mm Standard Metric	65139
826 x 2040 x 40mm Standard Metric	65140
726 x 2040 x 40mm Standard Metric	65141
626 x 2040 x 40mm Standard Metric	65142
864 x 1981 x 35mm (2'10" x 6'6")	65135
838 x 1981 x 35mm (2'9" x 6'6")	65136
762 x 1981 x 35mm (2'6" x 6'6")	65137
686 x 1981 x 35mm (2'3" x 6'6")	65138

## 10 Light White Leading

Door Size	Code
926 x 2040 x 40mm Standard Metric	59913
826 x 2040 x 40mm Standard Metric	59914
726 x 2040 x 40mm Standard Metric	59915
626 x 2040 x 40mm Standard Metric	59916
864 x 1981 x 35mm (2'10" x 6'6")	59909
838 x 1981 x 35mm (2'9" x 6'6")	59910
762 x 1981 x 35mm (2'6" x 6'6")	59911
686 x 1981 x 35mm (2'3" x 6'6")	59912

## 10 Light Chrome Leading

Door Size	Code
926 x 2040 x 40mm Standard Metric	65097
826 x 2040 x 40mm Standard Metric	65098
726 x 2040 x 40mm Standard Metric	65099
626 x 2040 x 40mm Standard Metric	65100
864 x 1981 x 35mm (2'10" x 6'6")	65093
838 x 1981 x 35mm (2'9" x 6'6")	65094
762 x 1981 x 35mm (2'6" x 6'6")	65095
686 x 1981 x 35mm (2'3" x 6'6")	65096



Moulded Glazed 2 Light



## Half Light Smooth Clear Glazed

Door Size	Code
838 x 1981 x 35mm (2'9" x 6'6")	18814
762 x 1981 x 35mm (2'6" x 6'6")	18811
686 x 1981 x 35mm (2'3" x 6'6")	18816

## Half Light Smooth Obscure Glazed

Door Size	Code
838 x 1981 x 35mm (2'9" x 6'6")	19514
762 x 1981 x 35mm (2'6" x 6'6")	19511
686 x 1981 x 35mm (2'3" x 6'6")	19516

## 2 Light Smooth Clear Glazed

Door Size	Code
838 x 1981 x 35mm (2'9" x 6'6")	16414
762 x 1981 x 35mm (2'6" x 6'6")	16411
686 x 1981 x 35mm (2'3" x 6'6")	16416

## 2 Light Smooth Obscure Glazed

Door Size	Code
838 x 1981 x 35mm (2'9" x 6'6")	17314
762 x 1981 x 35mm (2'6" x 6'6")	17311
686 x 1981 x 35mm (2'3" x 6'6")	17316

## 2 Light Textured Clear Glazed

Door Size	Code
838 x 1981 x 35mm (2'9" x 6'6")	10614
762 x 1981 x 35mm (2'6" x 6'6")	10611
686 x 1981 x 35mm (2'3" x 6'6")	10616





See P90

## 2 Light Textured Obscure Glazed















## Paint Grade

The Premdor interior Paint Grade range has developed to become a firm trade favourite.

When contract budgets are tight and minimum installation times are paramount, this range has been found to be the ideal solution.

Door shown painted for illustration purposes only.

Paint Grade Plus Lipped

Paint Grade Plus

Paint Grade Plus

e

Paint Grade Plus Lipped



Door Size           926 x 2040 x 40mm Standard Metric           826 x 2040 x 40mm Standard Metric           726 x 2040 x 40mm Standard Metric           626 x 2040 x 40mm Standard Metric           526 x 2040 x 40mm Standard Metric           526 x 2040 x 40mm Standard Metric           84 x 1981 x 35mm (2'10" x 6'6")	Code 13129 13138 13137 13136	Code 35731 35738 35737 35736
	13138 13137 13136	35738 35737
	13137 13136	35737
Composition726 x 2040 x 40mm Standard MetricComposition626 x 2040 x 40mm Standard MetricComposition526 x 2040 x 40mm Standard Metric	13136	
626 x 2040 x 40mm Standard Metric           526 x 2040 x 40mm Standard Metric		35736
526 x 2040 x 40mm Standard Metric	17175	22/00
	13135	35735
864 x 1981 x 35mm (2'10" x 6'6")	13177	35777
838 x 1981 x 35mm (2'9" x 6'6")	13114	35714
813 x 2032 x 35mm (2'8" x 6'8")	13139	35739
762 x 1981 x 35mm (2'6" x 6'6")	13111	35711
711 x 1981 x 35mm (2'4" x 6'6")	13115	35715
686 x 1981 x 35mm (2'3" x 6'6")	13116	35716
610 x 1981 x 35mm (2'0" x 6'6")	13117	35717
533 x 1981 x 35mm (1'9" x 6'6")	13118	35718
457 x 1981 x 35mm (1'6" x 6'6")	13119	35719
381 x 1981 x 35mm (1'3" x 6'6")	13120	35720
610 x 1829 x 35mm (2'0" x 6'0")	13124	35724
Open Size           838 x 1981 x 35mm (2'9" x 6'6")           813 x 2032 x 35mm (2'8" x 6'8")           762 x 1981 x 35mm (2'6" x 6'6")           686 x 1981 x 35mm (2'3" x 6'6")	Code	
<u>838 x 1981 x 35mm (2'9" x 6'6")</u>	13180	
<u>813 x 2032 x 35mm (2'8" x 6'8")</u>	13187	
762 x 1981 x 35mm (2'6" x 6'6")	13181	
Ш 686 x 1981 x 35mm (2'3" x 6'6")	13182	
610 x 1981 x 35mm (2'0" x 6'6")	13183	
533 x 1981 x 35mm (1'9" x 6'6")	13184	
457 x 1981 x 35mm (1'6" x 6'6")	13185	
381 x 1981 x 35mm (1'3" x 6'6")	13186	
Door Size		

0	Door Size	Code	Code
hiel	926 x 2040 x 44mm Standard Metric	23129	36929
ires	826 x 2040 x 44mm Standard Metric	23138	36938
Ľ.	726 x 2040 x 44mm Standard Metric	23137	36937
ш	626 x 2040 x 44mm Standard Metric	23136	36936
0 M	526 x 2040 x 44mm Standard Metric	23135	36935
$\square$	426 x 2040 x 44mm Standard Metric	23134	36934
Ш.	914 x 1981 x 44mm (3'0" x 6'6")	23155	36955
	864 x 1981 x 44mm (2'10" x 6'6")	23177	36977
	838 x 1981 x 44mm (2'9" x 6'6")	23114	36914
	813 x 2032 x 44mm (2'8" x 6'8")	23139	36939
	762 x 1981 x 44mm (2'6" x 6'6")	23111	36911
	711 x 1981 x 44mm (2'4" x 6'6")	23115	36967
	686 x 1981 x 44mm (2'3" x 6'6")	23116	36916
	610 x 1981 x 44mm (2'0" x 6'6")	23117	36917
	533 x 1981 x 44mm (1'9" x 6'6")	23118	36918
	457 x 1981 x 44mm (1'6" x 6'6")	23119	36919

aster	Door Size	Code
as	926 x 2040 x 54mm Standard Metric	23193
Ĕ	826 x 2040 x 54mm Standard Metric	23192
ē	726 x 2040 x 54mm Standard Metric	23191
i.	626 x 2040 x 54mm Standard Metric	23190
0	838 x 1981 x 54mm (2'9" x 6'6")	23183
00	813 x 2032 x 54mm (2'8" x 6'8")	23182
$\Box$	762 x 1981 x 54mm (2'6" x 6'6")	23181
ш	686 x 1981 x 54mm (2'3" x 6'6")	23180

Ð See P88



See P90



Core	Door Size		Code
ō			
$\odot$	926 x 2040 x 40mm Standard Metric	_	14131
σ	826 x 2040 x 40mm Standard Metric		14138
ar	726 x 2040 x 40mm Standard Metric		14137
Ď	626 x 2040 x 40mm Standard Metric		14136
С С	526 x 2040 x 40mm Standard Metric	_	14135
Standard	426 x 2040 x 40mm Standard Metric	_	14134
• /	914 x 1981 x 35mm (3'0" x 6'6")	_	14155
	864 x 1981 x 35mm (2'10" x 6'6")	_	14177
	838 x 1981 x 35mm (2'9" x 6'6")	_	14114
	813 x 2032 x 35mm (2'8" x 6'8")	_	14139
	762 x 1981 x 35mm (2'6" x 6'6")		14111
	711 x 1981 x 35mm (2'4" x 6'6")	_	14115
	686 x 1981 x 35mm (2'3" x 6'6")	_	14116
	610 x 1981 x 35mm (2'0" x 6'6")	_	14117
	533 x 1981 x 35mm (1'9" x 6'6")	_	14118
	457 x 1981 x 35mm (1'6" x 6'6")	_	14119
	381 x 1981 x 35mm (1'3" x 6'6")	_	14120
		_	

Thick	Door Size	Code
<u>_</u>	838 x 1981 x 40mm (2'9" x 6'6")	14129
	813 x 2032 x 40mm (2'8" x 6'8")	14130
ШШ	762 x 1981 x 40mm (2'6" x 6'6")	14128
οu	686 x 1981 x 40mm (2'3" x 6'6")	14127
40	610 x 1981 x 40mm (2'0" x 6'6")	14126
•	533 x 1981 x 40mm (1'9" x 6'6")	14122
	457 x 1981 x 40mm (1'6" x 6'6")	14121

Core	Door Size		Code
Ŭ	838 x 1981 x 35mm (2'9" x 6'6")		14144
Ŋ	813 x 2032 x 35mm (2'8" x 6'8")	-	14149
Extra	762 x 1981 x 35mm (2'6" x 6'6")	-	14141
Ш	686 x 1981 x 35mm (2'3" x 6'6")	-	14146
	610 x 1981 x 35mm (2'0" x 6'6")	-	14147
	533 x 1981 x 35mm (1'9" x 6'6")	-	14148
	457 x 1981 x 35mm (1'6" x 6'6")	-	14145
		-	

Door Size		Code
926 x 2040 x 44mm Standard Metric		22129
826 x 2040 x 44mm Standard Metric		22138
726 x 2040 x 44mm Standard Metric		22137
626 x 2040 x 44mm Standard Metric		22136
526 x 2040 x 44mm Standard Metric		22135
426 x 2040 x 44mm Standard Metric		22134
914 x 1981 x 44mm (3'0" x 6'6")		22155
864 x 1981 x 44mm (2'10" x 6'6")		22177
838 x 1981 x 44mm (2'9" x 6'6")		22114
813 x 2032 x 44mm (2'8" x 6'8")		22139
762 x 1981 x 44mm (2'6" x 6'6")		22111
711 x 1981 x 44mm (2'4" x 6'6")		22167
686 x 1981 x 44mm (2'3" x 6'6")		22116
610 x 1981 x 44mm (2'0" x 6'6")		22117
533 x 1981 x 44mm (1'9" x 6'6")	_	22118
457 x 1981 x 44mm (1'6" x 6'6")	-	22119

aster	Door Size	Code
as	926 x 2040 x 54mm Standard Metric	17629
Ě	826 x 2040 x 54mm Standard Metric	17638
Fire	726 x 2040 x 54mm Standard Metric	17637
ιĒ	626 x 2040 x 54mm Standard Metric	17636
0	838 x 1981 x 54mm (2'9" x 6'6")	17614
ő	813 x 2032 x 54mm (2'8" x 6'8")	17639
$\Box$	762 x 1981 x 54mm (2'6" x 6'6")	17611
ш	686 x 1981 x 54mm (2'3" x 6'6")	17616



See P88



See P90

External Flush F1X



## External Flush F2X




External Flush F4X



C+		Core
Star	ndard	( Ord

Door Size
826 x 2040 x 44mm Standard Metric
726 x 2040 x 44mm Standard Metric
807 x 2000 x 44mm Standard Metric
838 x 1981 x 44mm (2'9" x 6'6")
813 x 2032 x 44mm (2'8" x 6'8")
762 x 1981 x 44mm (2'6" x 6'6")
686 x 1981 x 44mm (2'3" x 6'6")
610 x 1981 x 44mm (2'0" x 6'6")



## FD30 Fireshield

Door Size	Code	Code	Code
926 x 2040 x 44mm Standard Metric	22329	-	-
826 x 2040 x 44mm Standard Metric	22338	-	-
726 x 2040 x 44mm Standard Metric	22337	-	-
807 x 2000 x 44mm Standard Metric	22348	22463	22471
914 x 1981 x 44mm (3'0" x 6'6")	22355	-	-
864 x 1981 x 44mm (2'10" x 6'6")	22377	-	-
838 x 1981 x 44mm (2'9" x 6'6")	22314	22460	22468
813 x 2032 x 44mm (2'8" x 6'8")	22339	22461	22469
762 x 1981 x 44mm (2'6" x 6'6")	22311	22462	22470
686 x 1981 x 44mm (2'3" x 6'6")	22316	-	-

## FD60 Firemaster

Door Size	Code
838 x 1981 x 54mm (2'9" x 6'6")	24114
762 x 1981 x 54mm (2'6" x 6'6")	24111

## Aperture dimensions to suit door size

Door Size		
F2X		
807 x 2000mm Standard Metric	553mm	502mm
838 x 1981mm (2'9" x 6'6")	584mm	483mm
813 x 2032mm (2'8" x 6'8")	559mm	533mm
762 x 1981mm (2'6" x 6'6")	508mm	483mm

Door Size		
F4X		
807 x 2000mm Standard Metric	553mm	806mm
838 x 1981mm (2'9" x 6'6")	584mm	787mm
813 x 2032mm (2'8" x 6'8")	559mm	838mm
762 x 1981mm (2'6" x 6'6")	508mm	787mm

## w// masonite.co.uk t// 0844 209 0008



# ire Oak Veneer 18G P53

## Glazed Fire Doors

A fire door can often be the last barrier between you and a blaze that could end up saving your life.

To ensure you are protected Masonite (UK) manufacture a varied selection of styles of interior FD30 and FD60 solid and glazed fire doors to suit all tastes, whatever your interior design style.

For clear advice on fire doors, and a freeto-download 'Best Practice Guide' to selecting, installing, using and maintaining fire doors, please visit **firedoors.bwf.org.uk** 

## **Flush Glazed Options**

Flush glazed fire doors in 3 easy steps.

## 1. Choose your door and size

Select any door size and design from our Portfolio, Standard Veneer and Paint Grade ranges.

## 2. Choose your glazing design

Select a glazing option from the designs shown to the right.

## 3. Choose your glass type

From the table, select the glass type required.

Style Code	Aperture Dimensions	Top Margin	Side Margin	35mm NFR Clear Glazed (non-fire rated)	FD30 Clear Wired Glazed	FD30 Clear Glazed	FD30 Obscure Glazed
				Available	Available	Available	Available
1G	450 x 450mm	127mm	‡	-	$\checkmark$	$\checkmark$	$\checkmark$
3G	150 x 700mm	127mm	127mm	-	$\checkmark$	$\checkmark$	$\checkmark$
7G	150 x 914mm	127mm	127mm	-	$\checkmark$	$\checkmark$	$\checkmark$
8G§	508 x 914mm	127mm	‡	-	$\checkmark$	$\checkmark$	$\checkmark$
10G	245 x 245mm x 5no	127mm	‡	-	$\checkmark$	$\checkmark$	$\checkmark$
16G	150 x 775mm top / 700mm bottom	127mm	127mm	-	$\checkmark$	$\checkmark$	$\checkmark$
18G	150 x 1150mm	406mm	127mm	-	$\checkmark$	$\checkmark$	$\checkmark$
19G	400 x 1654mm <sup>1</sup>	127mm	‡	-	$\checkmark$	$\checkmark$	-
19G	508 x 1654mm <sup>2</sup>	127mm	‡	-	$\checkmark$	$\checkmark$	-
20G	150 x 1440mm	127mm	127mm	-	$\checkmark$	$\checkmark$	$\checkmark$
21G	150 x 775mm top / 150 x 450mm bottom	127mm	127mm	-	$\checkmark$	$\checkmark$	$\checkmark$
22G	245 x 245mm x 4no	#	‡	$\checkmark$	$\checkmark$	$\checkmark$	$\checkmark$
23G	200 x 400mm x 3no	#	‡	$\checkmark$	$\checkmark$	$\checkmark$	$\checkmark$
24G	400 x 200mm x 3no	#	‡	$\checkmark$	$\checkmark$	$\checkmark$	$\checkmark$
25G	150 x 1440mm	#	127mm	$\checkmark$	$\checkmark$	$\checkmark$	$\checkmark$
26G	245 x 245mm x 4no	#	127mm	$\checkmark$	$\checkmark$	$\checkmark$	$\checkmark$
27G	200 x 300mm x 4no	#	127mm	$\checkmark$	$\checkmark$	$\checkmark$	$\checkmark$
28G	200 x 400mm x 3no	#	127mm	$\checkmark$	$\checkmark$	$\checkmark$	$\checkmark$
29G	150 x 1440mm	#	‡	$\checkmark$	$\checkmark$	$\checkmark$	$\checkmark$
30G	150 x 1150mm (Central)	406mm	Equal	$\checkmark$	$\checkmark$	$\checkmark$	$\checkmark$
50R¥	500 x 300 x 4no	#	127mm	$\checkmark$	-	-	-

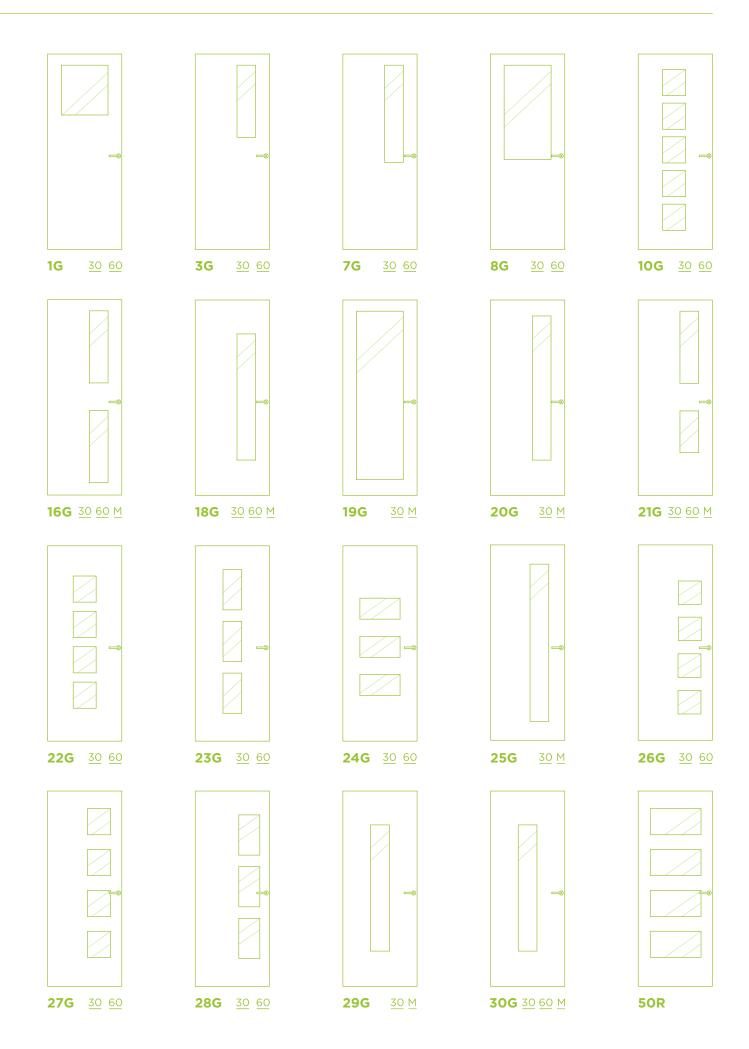
Appropriate styles adhere to Part B and Part M of the Building Regulations, making them ideal for communal areas where mobility could be an issue.

For pricing please contact your local distributor or the sales office on:

## 0844 209 0008

- \* Glazing is an additional cost to the door slab.
- ¥ 50R design recommended for domestic use only
- \$ Side margin variable according to door width
- # Top margin variable depending on the height of the door
- **§** Not available in doors less than 762mm wide
- <sup>1</sup> 610-686mm widths
- <sup>2</sup> 726-926mm widths
- 30 Fireshield FD30 fire rated
- 60 Firemaster FD60 fire rated
- Mart M Mobility

Please note 35mm NFR clear glazed doors are non-fire rated.



Popular styles and sizes coded for ease of ordering.

		1.1.1
		-
		1000
		1.00
	1000	
		(married)
		-
		1.00
	100	
	-	

## FD30 Fireshield Wired Glazed 16G

Door Size	Code
926 x 2040 x 44mm Standard Metric	66217
826 x 2040 x 44mm Standard Metric	66218
838 x 1981 x 44mm (2'9" x 6'6")	66216
762 x 1981 x 44mm (2'6" x 6'6")	66215

## FD30 Fireshield Clear Glazed 16G

Door Size	Code
926 x 2040 x 44mm Standard Metric	66214
826 x 2040 x 44mm Standard Metric	66213
338 x 1981 x 44mm (2'9" x 6'6")	66212
762 x 1981 x 44mm (2'6" x 6'6")	66211



See P88

See P90

Further designs are available, please refer to page 51 to view the full range.



## European Ash FD30 Glazed



## FD30 Fireshield Wired Glazed 16G

Door Size	Code
926 x 2040 x 44mm Standard Metric	27003
826 x 2040 x 44mm Standard Metric	27004
838 x 1981 x 44mm (2'9" x 6'6")	27002
762 x 1981 x 44mm (2'6" x 6'6")	27001

## FD30 Fireshield Clear Glazed 16G

Door Size	Code
926 x 2040 x 44mm Standard Metric	26993
826 x 2040 x 44mm Standard Metric	26992
838 x 1981 x 44mm (2'9" x 6'6")	26991
762 x 1981 x 44mm (2'6" x 6'6")	26990

## FD30 Fireshield Wired Glazed 18G

Door Size	Code
926 x 2040 x 44mm Standard Metric	27007
826 x 2040 x 44mm Standard Metric	27008
838 x 1981 x 44mm (2'9" x 6'6")	27006
762 x 1981 x 44mm (2'6" x 6'6")	27005

## FD30 Fireshield Clear Glazed 18G

Door Size	Code
926 x 2040 x 44mm Standard Metric	26997
826 x 2040 x 44mm Standard Metric	26996
838 x 1981 x 44mm (2'9" x 6'6")	26995
762 x 1981 x 44mm (2'6" x 6'6")	26994

# American White Oak FD30 Glazed

## FD30 Fireshield Wired Glazed 16G

Door Size	Code
926 x 2040 x 44mm Standard Metric	25303
826 x 2040 x 44mm Standard Metric	25304
838 x 1981 x 44mm (2'9" x 6'6")	25302
762 x 1981 x 44mm (2'6" x 6'6")	25301

## FD30 Fireshield Clear Glazed 16G

Door Size	Code
926 x 2040 x 44mm Standard Metric	25303
826 x 2040 x 44mm Standard Metric	25304
838 x 1981 x 44mm (2'9" x 6'6")	25302
762 x 1981 x 44mm (2'6" x 6'6")	25301

## FD30 Fireshield Wired Glazed 18G

Door Size	Code
926 x 2040 x 44mm Standard Metric	25307
826 x 2040 x 44mm Standard Metric	25308
838 x 1981 x 44mm (2'9" x 6'6")	25306
762 x 1981 x 44mm (2'6" x 6'6")	25305

## FD30 Fireshield Clear Glazed 18G

Door Size	Code
926 x 2040 x 44mm Standard Metric	25297
826 x 2040 x 44mm Standard Metric	25296
838 x 1981 x 44mm (2'9" x 6'6")	25295
762 x 1981 x 44mm (2'6" x 6'6")	25294

Popular styles and sizes coded for ease of ordering.

## FD30 Fireshield Clear Glazed 1G

Door Size	Code
926 x 2040 x 44mm Standard Metric	69703
826 x 2040 x 44mm Standard Metric	69702
838 x 1981 x 44mm (2'9" x 6'6")	69701
762 x 1981 x 44mm (2'6" x 6'6")	69700

## FD30 Fireshield Clear Glazed 3G

Door Size	Code
926 x 2040 x 44mm Standard Metric	69707
826 x 2040 x 44mm Standard Metric	69706
838 x 1981 x 44mm (2'9" x 6'6")	69705
762 x 1981 x 44mm (2'6" x 6'6")	69704

## FD30 Fireshield Clear Glazed 16G

bde
9711
710
709
708

## FD30 Fireshield Clear Glazed 18G

Door Size	Code
926 x 2040 x 44mm Standard Metric	69715
826 x 2040 x 44mm Standard Metric	69714
838 x 1981 x 44mm (2'9" x 6'6")	69713
762 x 1981 x 44mm (2'6" x 6'6")	69712

## FD30 Fireshield Wired Glazed 1G

Door Size	Code
926 x 2040 x 44mm Standard Metric	22262
826 x 2040 x 44mm Standard Metric	22261
838 x 1981 x 44mm (2'9" x 6'6")	22264
762 x 1981 x 44mm (2'6" x 6'6")	22263
	926 x 2040 x 44mm Standard Metric 826 x 2040 x 44mm Standard Metric 838 x 1981 x 44mm (2'9" x 6'6")

## FD30 Fireshield Wired Glazed 3G

	Door Size	Code
	926 x 2040 x 44mm Standard Metric	22278
∎	826 x 2040 x 44mm Standard Metric	22279
	838 x 1981 x 44mm (2'9" x 6'6")	22277
	762 x 1981 x 44mm (2'6" x 6'6")	22276

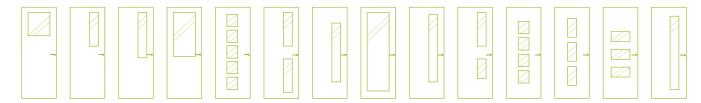
## FD30 Fireshield Wired Glazed 16G

Door Size	Code
926 x 2040 x 44mm Standard Metric	22286
826 x 2040 x 44mm Standard Metric	22287
838 x 1981 x 44mm (2'9" x 6'6")	22285
762 x 1981 x 44mm (2'6" x 6'6")	22284

## FD30 Fireshield Wired Glazed 18G

Door Size	Code
926 x 2040 x 44mm Standard Metric	22269
826 x 2040 x 44mm Standard Metric	22268
838 x 1981 x 44mm (2'9" x 6'6")	22267
762 x 1981 x 44mm (2'6" x 6'6")	22266

Further designs are available, please refer to page 51 to view the full range.



## Moulded M4G

	-	

14M <u>30 60 S</u>	<b>M6M</b> <u>30</u> <u>60</u> <u>5</u>	<b>M6E</b> <u>30</u> <u>S</u>

- All designs shown are available as FD30 fire doors and Safe 'N' Sound (non-fire rated) core constructions.
- FD60 fire doors available for M4M, M6M and M4G designs.
- Glazed FD30 fire doors are supplied with clear unwired fire rated glass fitted as standard. Wired option also available upon request.
- Obscure glass option available on Safe 'N' Sound doors only.
- Other glazing styles available upon request.
- Primed timber glazing cassette, and bead (foil wrapped MDF) as standard.
- White base coated textured or smooth moulded panel facings.
  - $\frac{30}{100}$  Fireshield FD30 fire rated
  - 60 Firemaster FD60 fire rated
  - Safe 'N' Sound (non fire rated)

For pricing and availability, please contact our sales office: 0844 209 0008

Note: Fire door performance is only guaranteed if the overall fire doorset assembly is correctly installed and maintained throughout the product's lifecycle.



<u>30 S</u>

M6G

**M6H** 

<u>30 S</u>

M4G <u>30 60 S</u>

See P88

See P90

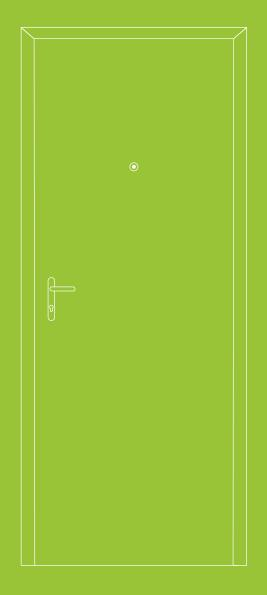




## DorFab Internal Doorsets

A range of innovative doorsets, designed for internal use, flexible living and apartment entrances.

Doorsets deliver realistic solutions to any new build, renovation or development project whilst simultaneously delivering a stylish aesthetic.



## SpeedSet Plus

Adjustable internal pre-hung doorset.

## Save Time, Reduce Costs

Our pre-fabricated internal SpeedSet Plus doorset is a unique way of fitting an internal door and frame without costly joinery skills. SpeedSet Plus is suitable for a range of applications and can be fitted in around 20 minutes.



## Door

- SpeedSet Plus can be supplied in a variety of door styles, please refer to the product guide for further guidance
- FD30 fire doors and door pairs available (pairs supplied unassembled for ease of transportation and handling)

## **O** Architrave

- Supplied pre-mitred
- Supplied cut to length
- Various styles available

## **O** Ironmongery

- Factory pre-fitted compatible latch/lock options
- Door handles sold separately

## **4** Lining

- White re-coatable foil faced 25mm moisture resistant MDF linings
- Lining widths, 77mm, 90mm, 95mm, 100mm, 115mm, 125mm, 133mm, 150mm to 300mm
- +/- 10mm adjustment with the exception of the 77mm lining = +10mm and 300mm lining = -10mm only
- Minimal site decoration required

## **G** Hinges

- Pre-hung on three adjustable hinges
- Allows adjustment to stop gap
- Optional ball bearing hinges available on 44mm doors

## **6** Door Stop

• 12mm factory fitted door stop as standard

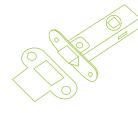
## Fixing Pack

- Components and step by step fitting instructions
- All screws are plated to eliminate rust

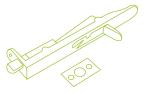


## **Ironmongery Options**

N.B. - Door handles are not provided.



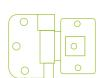
65mm Latch Chrome Effect



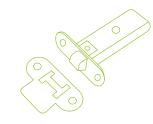
Shootbolt (optional) Chrome Effect (Applies to door pairs only)



Bath Lock Chrome Effect



Adjustable Hinge Chrome Effect (Standard)



Roller Catch Chrome Effect (Applied to door pairs only, not available on FD30 fire doors)

0	0	0	0
0	0	0	0

Ball Bearing Hinge Chrome Effect or Silver (Optional 44mm FD30 doors only)

## Architrave Types 58mm and 69mm

Architraves are supplied unassembled, but cut to length, pre-mitred and machined for 'butterfly' joining clips to connect the components together. Final installation on site is completed by gluing the architrave into the pre-machined architrave groove in the door lining using a 'no nails' type adhesive.

White re-coatable foil faced finish frame and architrave requiring minimum on site decoration, therefore significantly easier to paint than a traditional primed MDF or timber lining.



All types are 22mm thick

## Additional Information

Five Lever Sash Lock

Chrome Effect

(Euro cylinder lock and fire brigade lock available)

## **Glazed Doors**

Glazed doors are supplied with glass meeting the requirements of BS EN 12600. Factory glazed Moulded, Veneer and Portfolio FD30 fire doors are available with either clear or wired glass.

## Pairs

Pairs of doors are supplied with square, unrebated meeting stiles. For ease of handling, these doorsets are delivered unassembled, apart from Horizontal 4 Line Moulded and Portfolio options which are not available as pairs.

## **Sound Reduction Option (44mm)**

Sets with improved acoustic performance for use within domestic dwellings are available. These doorsets can be used where a 29dB sound reduction is required. Applies to single leaf doorsets only. Please contact our sales team for further details.

## Accessory Pack

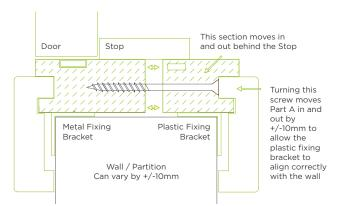
All SpeedSet Plus doorsets are supplied with a pack containing all required fixing components, brackets, architrave joint clips, and screws.



## Why is SpeedSet Plus so unique?

- SpeedSet Plus has the ability to adjust the width of the lining by +/- 10mm to allow for variation in wall thickness (with the exception of the 77mm and 300mm linings)
- SpeedSet Plus is available for use with wall widths from 77mm and up to 300mm
- Minimal tools required and no trained joinery skills required
- Rapid installation: doorsets can be installed in approximately 20 minutes

## **Operational Drawing**



## SoundSecure

The diverse doorset for small or large scale builds.

## Be Safe, Be Secure

SoundSecure doorsets offer outstanding fire, security and sound reduction properties, which makes them ideal for the complex performance demands of apartment entrances. As well as being practical and hardwearing, these doorsets are stylish and well designed too.

Supplied with FD30 or FD60 fire doors in a variety of designs, with full Secured by Design approval.



## 1 Door

- SoundSecure can be supplied in a variety of FD30 (44mm) or FD60 (54mm) fire door options. Please refer to the product guide for further guidance
- All doors are supplied with full Secured by Design approval
- Door widths available: 838mm, 864mm, 914mm and 926mm
- Special sizes available upon request

## **2** Door Frames

- FD30 doors are factory hung in an engineered softwood door frame
- FD60 doors are hung in a Paint Grade hardwood frame only

## S Lock and Handle System

- Secured by Design three point espagnolette locking system complete with lever handles
- Standard lock and handles provided can be used in both solid or split spindle modes
- Locks are fitted with a fire escape (thumb turn) cylinder

## 4 Seals

- Acoustic/smoke/draught seal and intumescent seals incorporated at the frame head and jambs
- All doorsets are acoustically rated at 29dB and are document E compliant

## **G** Hinges

• Doors are hung on three compatible steel security hinges

## **O** Drop Seal

• Self levelling drop seal is fitted at the bottom of the door as standard

## **Ø** Eye Viewer

• Chrome 180 vision 'frog eye' security eye viewer supplied as standard

## O Threshold

• Aluminium seal supplied as standard, Hardwood available upon request

## **O** Security Chain

• Chrome security door chain included, TS003 compliant

## Fire Rated Letter Plate and Cowl

- Optional TS008 compliant brushed or polished stainless steel letter plate and cowl
- Cowl must be fitted in conjunction with the letter plate



## **Door Designs and Finishes**

SoundSecure doorsets are available with any Portfolio, Standard Flush or Moulded designs (excluding 5 panel smooth and all glazed product). All designs are available in FD30 and FD60 where applicable and feature a three layer high density particle board core, with concealed hardwood lippings on the long edges of the doors.

## **Standard Ironmongery**

- All doorsets are supplied with a Secured by Design, police approved, 3 point espagnolette lock with an anti-bump EuroProfile lock cylinder incorporating an internal thumb turn. All cylinders are fully protected from attack by a high specification cylinder guard.
- Lever handles are available in chrome (or optional silver) and can be fitted for use in either solid or split spindle modes.
- A chrome 180 vision 'frog eye' security eye viewer is supplied as standard.
- In addition, a chrome (or optional silver) security door chain is included to complement the system, compliant to TS003.

## **Door Widths**

Doorsets are available in four standard door widths. Clear opening dimensions for doors are determined by a number of components, the table summarises this information by door size:

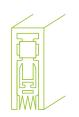
- For wall aperture size, add 10mm clearance to the below dimensions
- Special sizes available on request



Chrome Handles and Thumb Turn-Key Cylinder (Silver option available)



Chrome Security Chain TS003 compliant (Silver option available)



**Dropseal** 

The variable height dropseal has a

mechanism which lifts the seal clear of

the floor as soon as the door is opened by a few millimetres. The seal is self-

levelling and when fitted with the under door threshold will accommodate an

under door gap of up to 12mm. This threshold seal has passed a 100,000

cycle test with ease.



## Chrome Security Eye Viewer (Mobility or standard location option)



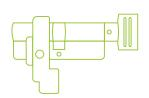
## **Under Door Threshold**

Extruded aluminium threshold prevents draught and smoke penetration. Hardwood threshold available upon request.



## Fire Rated Letter Plate and Cowl

Optional TS008 compliant brushed or polished stainless steel letter plate and cowl. Cowl must be fitted in conjunction with the letter plate.



Cylinder Guard

Cylinders are fully protected from attack by a high specification cylinder guard.

Clear Opening	Overall Frame Size	Brickwork Opening	Clear Opening	Overall Frame Size	Brickwork Opening
FD30	FD30	FD30	FD60	FD60	FD60
851mm	998 x 2036mm	1008 x 2046mm	838mm	986 x 2030mm	996 x 2040mm
801mm	948 x 2036mm	958 x 2046mm	788mm	936 x 2030mm	946 x 2040mm
775mm	922 x 2036mm	932 x 2046mm	762mm	910 x 2030mm	920 x 2040mm
863mm	1010 x 2095mm	1020 x 2105mm	850mm	998 x 2089mm	1008 x 2099mm
	FD30 851mm 801mm 775mm	FD30         FD30           851mm         998 x 2036mm           801mm         948 x 2036mm           775mm         922 x 2036mm	FD30         FD30         FD30           851mm         998 x 2036mm         1008 x 2046mm           801mm         948 x 2036mm         958 x 2046mm           775mm         922 x 2036mm         932 x 2046mm	FD30         FD30         FD30         FD60           851mm         998 x 2036mm         1008 x 2046mm         838mm           801mm         948 x 2036mm         958 x 2046mm         788mm           775mm         922 x 2036mm         932 x 2046mm         762mm	FD30         FD30         FD30         FD60           851mm         998 x 2036mm         1008 x 2046mm         838mm         986 x 2030mm           801mm         948 x 2036mm         958 x 2046mm         788mm         936 x 2030mm           775mm         922 x 2036mm         932 x 2046mm         762mm         910 x 2030mm

(Based on a 18mm stop, 7mm hinge throw and a 3mm edge gap)

## **Secured by Design**

SoundSecure door and frame assembly meets the Secured by Design scheme requirements and is independently certified and tested within the TRADA Q-Mark scheme. Premdor holds a SBD licence for this product. Where a Secured by Design specification is not required (for example in care homes or student accommodation applications) please ask for a quotation for our cost effective non-Secured by Design option.



## For more Info...

## 🕨 YouTube

View our installation videos on YouTube or visit **masonite.co.uk** 

**Full details** are shown in our SoundSecure or Speedset plus doorset literature. Please call **0844 209 0008** or download from **masonite.co.uk** 

## SRB Doorset

## Timber framed internal doorset.

Solid Rebated Doorsets (SRB) are ideal for commercial projects where doors are in constant use. Strong and robust, they can withstand heavy footfall with style and durability.

## Solid Rebated Doorset (SRB) Benefits:

- Compatible with FD30 (44mm) and FD60 (54mm) doors only. Non fire rated option available
- Doorsets are fully Certifire approved once correctly installed to Certifire Certificate of Approval
- A wide range of doors and sizes including glazed options available
- FD30 doorsets are supplied with a softwood frame, FD60 door frames are hardwood, ready for on-site painting
- Pairs and un-equal pairs available
- Single doorsets are pre-hung and pre-fitted with ball-bearing hinges
- Numerous lock types available including FB2 or Euro-sash lock
- Architraves are not supplied

## Frame Detail



For pricing and availability, please contact our sales office: 0844 209 0008





Dual Certified FD30 Timber Hybrid Fire and Security Internal Apartment Entrance Doorset


Our Door-Stop fire doorsets are designed with safety in mind

## Developed with safety in mind

Our Door-Stop dual certified fire doorsets are passed for both fire and security performance.

With a strict "critical to safety" framework detailing the various quality checks throughout the production of every fire doorset we manufacture, you have added peace of mind that your new fire door systems are fit for purpose.

With ten styles in a choice of eleven painted colours we can offer design flexibility and doorset personalisation.



Please visit our website for further details

www.masonite.co.uk/firedoorsets



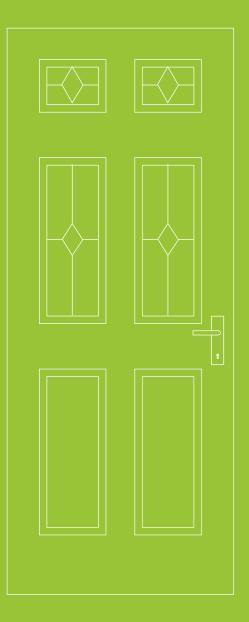




## External Doorsets

Transform your front door into a stylish and stunning entrance to your home.

Unique colours, the latest high security hardware and beautiful features are just some of the reasons why choosing one of our external doorsets will give your property instant kerb appeal and you peace of mind.







## Make an Entrance

No other brand has a more respected, trusted and widely installed range of quality external doorsets than Masonite.

An innovative range of product specifications, designs and price options. Our exterior Composite door collection will give your home the look it deserves.



## **Door-Stop International**<sup>®</sup>

900 billion combinations of GRP composite doorsets configured in one minute through a 5 step online ordering system.



## Solidor®

Stunning designs, unparalleled security and a unique 48mm solid timber core. No other composite door comes close to competing with Solidor in terms of sophistication and performance.





Securit

## The Trade's Favourite Composite Door

We don't believe in compromising on quality. We've brought together materials to give you the very best in strength, easy maintenance, security, and weather resistance. Looks great too!

At the heart of every Door-Stop door is style, strength and security. With an easy to use configurator tool to determine your door specification; including the option to colour both sides of your door, choosing Door-Stop is an easy choice, the colour of your door on the other hand, may not be.

All doors delivered, ready to install, with fast and reliable lead times.



## 72 External Doorsets - Door-Stop International®





## TS008 Letterplate

Colour matched to the furniture suite. Internal cowl, white.

## Security

At Door-Stop we're serious about providing the assurance you need for you and your customer. Our doors are part Q compliant, tested to BS 6375 Parts 1,2 and 3 and PAS 24 British standards.



## **Energy Rated**

Tested for thermal efficiency, each Door-Stop door is given a U-Value rating that fits well within the current building regulations U-Value requirements.







#### Secured by Design

If anyone knows about security, it's the Police. Our Secured by Design option meets their national standard for safer homes. It's not only Police-approved - it's recognised by many insurance companies. So as well as enjoying an added sense of safety, you could get a discount on your home insurance cover, too.

#### Weather Tested

The average rainfall in the UK is between 700mm a year in East Anglia and 3,000mm a year in the Scottish Highlands.\* We've designed our doors for maximum resilience against the extremes of the British climate.

- WATERTIGHTNESS	AIR PERMEABILITY	WIND RESISTANCE -
Tested in accordance with	Tested in accordance with	Tested in accordance with
BSEN 1027	BSEN 1026	BSEN 12211

\*Meteorological Office Statistics



#### Part M compliant, colour-coded thresholds

We are fixated with offering the best possible looking door. Even though it is only 15mm high, and Part M compliant, the wheelchair threshold can still be seen from outside. That's why Door-Stop wheelchair thresholds will always match the external colour you chose for the door frame. This isn't something you need to select, you just get it as standard.



#### **Contemporary Furniture**

A front door speaks volumes about a property. Now you can make even more of a statement with our range of contemporary furniture suites that can transform your door into a real property feature.

Choose from the Long Bar handle suite, the ultra-modern Square suite, the elegant Bow Handle suite, or the timeless Classic suite. These hardware choices are undeniably elegant, but also incredibly hard wearing. Crafted from stainless steel, they will endure the demands of the British weather and everyday use season after season.



MOULDED DOOR STYLES

# Visit www.door-stop.co.uk and try our easy 5-step door configurator to see all our options

Have questions? Get in touch with Door-Stop at sales@door-stop.co.uk or 01623 446336





## The UK's best composite doors

Born in 2004, Solidor has firmly established itself as the nation's favourite manufacturer and supplier of composite doors.

Fitted and installed via a nationwide network of approved installers, the extensive Solidor range of composite doors are widely admired for their stunning design and unparalleled security. No other composite door comes close to competing with Solidor in terms of sophistication and performance.

## Key features

A unique 48mm solid timber core An industry leading range of colour options A robust thermoplastic skin Exclusive glazing by renowned artist Jo Downs Hidden edge banding Chamfered or sculptured frame options PAS24: 2016 Certified

**Designer furniture** 

## Stylish. Secure. Solidor.

www.solidor.co.uk 0808 231 3634



### Solid timber core

All of our composite doors are based on our proven 48mm design that is 10% thicker than our nearest competitors and offers incredible around-the-clock protection. The added thickness of a Solidor is because it is manufactured from a solid timber core, which helps make it the most durable composite door on the market.

### Secure as standard

Britain's most secure composite doors have just got even better thanks to Ultion. Fitted as standard in every Solidor, this revolutionary locking system will remain locked, when locked.

### **Supreme Security Accreditations**

















#### **Beautiful glazing**

A fine selection of beautiful glass to perfectly complement each door style. Including an exclusive range of the cutting edge, handmade contemporary glass designs by the UK's leading designer and producer of fused glass, Jo Downs.

#### A wide range of accessories

A range of beautiful accessories for our composite doors, including an array of elegantly styled and finished hinges, handles, letter plates and door knockers.





#### A colourful entrance

At Solidor we offer the market's largest range of colours which currently stands at 21. Homeowners now have the choice to be as unique as possible and opt for two different finishes for each side of their Solidor.

Whilst most of our competitors are limited with choice, we've developed a colour range worthy of any home.

#### **Stable and French doors**

Many of our Traditional and Italia collection door styles can be transformed into stable and French doors. You can even opt for different colours, inside and out!

## Stylish. Secure. Solidor

www.solidor.co.uk 0808 231 3634

### THE Traditional COLLECTION

The Traditional collection from Solidor, brings classic designs into the modern era. Each door design is suited to both traditional and modern properties alike, and will add a touch of elegance to every home.



### THE Italia COLLECTION

The Italia collection from Solidor is a new generation of truly contemporary designs which will add a touch of style to your home. Carefully designed and crafted from the finest materials, every door in the Italia collection has a definite style inspired by the Italian passion for design.




## Side panels

We offer matching side panels for our full range of doors in full height and half height options. There's also a complete range of matching glass designs from our extensive range, so your side panel will be in complete harmony with your front door.



## A colourful entrance

Standard colour options \* Available as a door and/or a frame option



## Discover the Solidor Sales Generator



The Solidor Sales Generator allows your customers to design their own personal Solidor door, and send the enquiry directly to you.

- ✓ Fully mobile responsive for all devices
- User friendly and tested interface
- Easy to integrate into any website
- ✓ Fully branded to your company
- Sends your personalised emails to customers
- ✓ Lead generation
- Includes full Solidor Range

Visit **www.solidor.co.uk** or call **0808 231 3634** to find out how **Solidor** can help you grow your composite door business

## Stylish. Secure. Solidor.

www.solidor.co.uk 0808 231 3634



## Exterior French and Folding

Design trends aren't just restricted to the inside of our homes. Show stopping French and folding doors can instantly create the impression of a much larger, more vibrant space.

Still one of the most popular concepts in interior design around 'inviting the outside in' French and Folding doors allow you to completely open up the back of your house to the garden. This can be great in the summer to expand your living area outdoors, but also create a seamless connection between your home and the green spaces beyond the whole year round.

This trend will continue to thrive, so whatever your style, enjoy making it your own.

Oak French Doors

Oak Folding Doors

White French Doors

White Folding Doors

## Oak French Doors

PART L COMPLIANT



### Bring the Outside In

- The doors are 54mm thick, with both the doors and frames built using a modern engineered construction, with a hardwood core and 1.2mm oak surface.
- Sets are supplied 'ready to assemble', with most components pre-machined at our factory.
- The 54mm double glazed units incorporate special Low 'E' thermal glass, which is toughened to BS EN 12150 and BS EN 12600.
- Supplied unassembled for on site assembly, with full fitting instructions included.
- Our sets incorporate double weather and draught seals.
- Supplied with Zinc alloy concealed hinges with Polished Chrome handle.
- Doors are open out only; the main opening door is not reversible.

Door Size	Code
1190 x 2090mm (4ft approx)	FDPFO 04S
1490 x 2090mm (5ft approx)	FDPFO 05S
1790 x 2090mm (6ft approx)	FDPFO 06S

All doors are to the nearest metric equivalent size (allow an extra 10mm for brickwork opening sizes). Pre-glazed with 54mm Argon filled Low 'E' double glazed units. U Value 1.4 W/m2•K

## Oak Folding Doors

PART L COMPLIANT



## A Touch of Elegance

- Door sets are factory finished with 3 coats of high-build micro-porous finish applied and ready to install on-site.
- All sets incorporate a 3 point insurance rated PAS 23/24 tested lock on the main access door and lockable slide bolt on the inside.
- These pre-glazed oak veneered sets are unique in that they are reversible, allowing the choice of right or left hand opening.
- Supplied unassembled for on site assembly, with full fitting instructions included.
- The doors are 54mm thick, with both the doors and frames built using a modern engineered construction, with a hardwood core and 1.2mm oak surface.
- Oak folding doors are supplied with a fully finished oak cill with aluminium sub cill for drainage.

Door Size	Code
1790 x 2090mm (6ft approx)	54PFO 06S
2090 x 2090mm (7ft approx)	54PFO 07S
2390 x 2090mm (8ft approx)	54PFO 08S
2690 x 2090mm (9ft approx)	54PFO 09S
2990 x 2090mm (10ft approx)	54PFO 10S
3590 x 2090mm (12ft approx)	54PFO 12S
4190 x 2090mm (14ft approx)	54PFO 14S
4790 x 2090mm (16ft approx)	54PFO 16S

All doors are to the nearest metric equivalent size (allow an extra 10mm for brickwork opening sizes). Pre-glazed with 24mm argon filled Low 'E' double glazed units. U Value 1.5 W/m2•K

## White French Doors

PART L COMPLIANT



## A Modern Statement

- All of the timber components are manufactured using the latest technology to reduce warping or twisting.
- The doors are 54mm thick, with both the doors and frames built using a modern engineered construction, with a hardwood core and 1.2mm hardwood veneered surface.
- Sets are supplied 'ready to assemble', with most components pre-machined at our factory.
- The 54mm double glazed units incorporate special Low 'E' thermal glass, which is toughened to BS EN 12150 and BS EN 12600.
- Supplied unassembled for on site assembly, with full fitting instructions included.
- Our sets incorporate double weather and draught seals.
- Supplied with Zinc alloy concealed hinges with Polished Chrome handle.
- Doors are open out only; the main opening door is not reversible.

Door Size	Code
1190 x 2090mm (4ft approx)	FDPFW 04S
1490 x 2090mm (5ft approx)	FDPFW 05S
1790 x 2090mm (6ft approx)	FDPFW 06S

All doors are to the nearest metric equivalent size (allow an extra 10mm for brickwork opening sizes). Pre-glazed with 54mm Argon filled Low 'E' double glazed units. U Value 1.4 W/m2•K

## White Folding Doors

PART L COMPLIANT



## Fully Adjustable

- Our hardwood folding white doors are fully finished using a 3 coat Hi Build Microporus Wood Coating System, so they are ready to install on site without further finishing.
- Sets are fully reversible so can be hung to operate from right to left or left to right.
- The set includes a 3 point locking system plus internal keyed drop bolts for extra security. The 3 point security locks are PAS 23/24 tested.
- Supplied unassembled for on site assembly, with full fitting instructions included.
- The doors are 54mm thick, with both the doors and frames built using a modern engineered construction, with a hardwood core and 1.2mm hardwood veneered surface.
- Folding doors are supplied with a fully finished hardwood cill with aluminium sub cill for drainage.
- Supplied with polished chrome handles and stainless steel hardware.

Door Size	Code
1790 x 2090mm (6ft approx)	54PFW 06S
2090 x 2090mm (7ft approx)	54PFW 07S
2390 x 2090mm (8ft approx)	54PFW 08S
2690 x 2090mm (9ft approx)	54PFW 09S
2990 x 2090mm (10ft approx)	54PFW 10S
3590 x 2090mm (12ft approx)	54PFW 12S
4190 x 2090mm (14ft approx)	54PFW 14S
4790 x 2090mm (16ft approx)	54PFW 16S

All doors are to the nearest metric equivalent size (allow an extra 10mm for brickwork opening sizes). Pre-glazed with 24mm argon filled Low 'E' double glazed units. U Value 1.5 W/m2•K

## **Option Plus**

Save time and cost by adding our factory options to your door. Prices are available on application.

### Contact **0844 209 0008**





#### **Factory Glazing**

- Doors can be supplied fully factory glazed where applicable
- Available on both Solid Core, Safe 'N' Sound and fire door options
- Glazed mobility fire doors meet Building Regulation Part M
- Fire doors available with either clear, clear wired or obscure glass
- Available on Portfolio, Standard Veneer, and Paint Grade doors



#### White Factory Paint (Face Only) Finishing

- Textured Moulded panel doors can be supplied factory 'face only' finished in white satin paint (RAL 9003). Does not include door edges.
- Edge banding available on moulded doors. Please specify if required.
- · Cost effective solution, providing a high-quality durable paint finish
- Paint finish guaranteed for two years
- 'Touch up' paint available for on-site repair. Order code: 43075 (can).



#### **Factory Priming**

- Textured and smooth Moulded panel and Popular Paint Grade doors can be supplied factory 'face only' primed. Does not include door edges
- Reduces the number of coats of paint required on site
- Saves time and reduces on site painting costs



#### **Non Standard Sizes**

• If our standard sizes do not meet your requirements, variations are available. Details and quotation available on request.

N.B. On Moulded doors special sizes may be limited by the configuration of the moulded design



#### **Supply and Fit Intumescent Seals to Fire Doors**

- Standard intumescent and combined intumescent smoke and cold seal available
- Saves time on site
- Ensures that the correct seal is accurately fitted to comply with with fire test certification





Product Category	Factory Glazing Fire Doors*	White Factory Paint (Face Only)	Factory Priming (Face Only)	Non Standard Sizes*	Intumescent Smoke and Cold Seals (Fire Doors Only)
Portfolio	$\checkmark$			$\checkmark$	$\checkmark$
Portfolio Glazed Fire Doors (Excludes 50R Design)	$\checkmark$			$\checkmark$	$\checkmark$
Standard Veneer – Innova					$\checkmark$
Standard Veneer	$\checkmark$			$\checkmark$	$\checkmark$
Standard Veneer Glazed Fire Doors (Excludes Innova)	$\checkmark$			$\checkmark$	$\checkmark$
Moulded (Textured - Excludes Bi-Fold)	$\checkmark$	$\checkmark$	$\checkmark$	$\checkmark$	$\checkmark$
Moulded (Smooth - Excludes Bi-Fold)	$\checkmark$	$\checkmark$	$\checkmark$	$\checkmark$	$\checkmark$
Paint Grade Plus	$\checkmark$		$\checkmark$	$\checkmark$	$\checkmark$
Popular Paint Grade	$\checkmark$		$\checkmark$	$\checkmark$	$\checkmark$
Paint Grade – Glazed Fire Doors	$\checkmark$			$\checkmark$	$\checkmark$

### Technical Information

#### **Moulded Specification**

#### **Door Finishing**

Moulded panel doors are suitable for on-site paint finish only. Door faces are supplied with a white base coat ready for on-site finishing. Base coat and priming does not seal the door fully against moisture penetration on-site, so it is important to ensure correct handling and storage of products in a dry and temperature controlled environment before fitting. Refer to the Masonite website for storage, handling and finishing guidance.

Factory prime finish (RAL 9002) is available on textured and smooth door faces only.

White factory paint finishing (RAL 9003) is available on textured doors, face only.

Bi-fold doors are available with a base coat primer finish only.

#### **Touch Up Paint**

Order code: 43075 - Can.

#### Glazing

Glazed doors are supplied with glass tested to the requirements of BS EN 12600 and BS EN 12150.

On-site preparation may be required to fill bead pin holes.

Vertical 5 panel 1 light clear etched glazed, 5 panel smooth 3/4 light and 5 light clear glazed are suitable for residential use only.

Canadian glazed doors feature individual clear bevelled glass panels.

Manhattan doors feature single pane glazing. The glazing bar effect is created using white or chrome effect decorative leaded detail on both sides.

Paper wrapped MDF or timber glazing cassette is used on both the Canadian and Manhattan doors at our discretion.

Interior glazed moulded (page 42), obscure glass is supplied in a Stippolyte design.

Moulded glazed Fireshield FD30 and Firemaster FD60 doors are supplied with clear (unwired) fire resistant glazing systems as standard.

#### **Door Pairs**

Horizontal 4 Line Moulded is not suitable to use as door pairs.

When installing Canadian glazed pairs ensure the glass bevel is located on the same side on both doors.

#### **Bi-Fold Doors**

Bi-fold doors have the moulded panel design on both sides and are suitable for use as room dividers or wardrobe doors. The doors are supplied pre-hinged with running gear included. Door sizes shown are aperture size, with actual product dimensions slightly smaller to allow for door gear and clearance.

For track and kit guarantee please contact the sales office.

Factory priming and white factory paint finishing are not available on Bi-fold doors.

#### Standard Veneer, Portfolio & Paint Grade Specification

#### **Standard Veneer Doors**

Veneered doors are manufactured using commercial grade available veneer cuts and timber lippings to complement the door design.

Faces are lacquered for a superior finish (this does not include door edges).

Veneers are natural products, and colour and graining can vary and should be expected, dependent on species.

Book matched standard flush veneers are available, for further information contact the sales office.

Our standard veneer cut specifications are:

Anegre: Mixed crown, half-crown and quarter cut

**European Ash:** Mixed crown and half-crown

**Steamed Beech:** Quarter cut only (slip match)

Koto: Quarter cut only

Sapele: Quarter cut only

American White Oak: Mixed crown and half-crown

White Oak Innova 1 Panel: Crown or half-crown centre panel, quarter cut stiles and rails

American Black Walnut: Mixed crown and half-crown

#### **Portfolio Doors**

Portfolio doors are made with engineered timber veneers that provide an industry leading colour and grain match.

Prolonged exposure to direct sunlight can cause colour changes in these veneers.

All 35mm doors are Solid Core construction with the exception of Durador which is 35mm Standard Core. Portfolio doors are also available as fire doors with a thickness of 44mm (30 minute fire doors) or 54mm (60 minute fire doors).

Doors are supplied with engineered timber lippings to the two long edges as standard, designed to complement the face finish.

#### **Innova Doors**

Inlaid real wood panel designs; White Oak inlaid with Bubinga.

#### **Popular Paint Grade Doors**

Paint Grade doors are supplied without a surface finish as standard, with lipped vertical exposed edges.

Faces and edges will require surface preparation before finishing on-site.

#### **Paint Grade Plus Doors**

Paint Grade Plus doors are manufactured using smooth timber fibre faces, to offer a smooth surface suitable for paint finishing.

Doors are available in a lipped or un-lipped specification.

#### **Door Pairs**

Innova and Portfolio Charcoal and Light Grey Four Line Horizontal doors are not suitable for door pairs.

Standard timber veneers are a natural material and as such, we cannot guarantee matching grain or colour on any standard flush veneered door style. For book matched veneers, please contact the sales office for further information or advice.

The customer must highlight at the point of order if doors are going to be used in a 'double door' configuration and on opening direction, as this may affect availability and associated components.

#### Beading

Paint Grade doors are supplied with timber beads that do not have a surface coating in order to be finished on-site. All other doors are supplied with beading to complement the veneer faces.

Portfolio doors are supplied with co-ordinating glazing bead.

#### ExtraCORE

ExtraCORE is available in selected styles where extra trimming maybe required on-site, such as refurbishment situations. Approximately 40mm can be trimmed from each door stile or rail without affecting the integrity of the door, although it is recommended that equal dimensions are removed from opposite edges.

For full details and re-sizing limitations please contact the sales office.

#### Supporting General Product Information – Internal Doors

Masonite in the UK manufacture a wide variety of door styles and specifications. Please reference specific product information to confirm specification

is suitable for the intended use. All products are supplied with specific installation and care and maintenance instructions.

Visit www.masonite.co.uk or contact the customer services or sales teams for more information on 0844 209 0008.

#### **Door Thickness**

Imperial doors: 35mm (1<sup>3</sup>/8") or 44mm (1<sup>3</sup>/4") Metric doors: 40mm Fireshield doors - FD30: 44mm (1<sup>3</sup>/4") Firemaster doors - FD60: 54mm (2<sup>1</sup>/8")

#### **Core Specification\***



Standard Core: A multi-cell or spacer pad core for light duty, non-fire rated applications. Specification for catalogue standard core interior and exterior door types.

W





Safe 'N' Sound: Solid core material in a standard 35mm thick door.



Solid Core: A 35mm solid core construction provides the extra benefits of added strength, durability and flexibility.



#### Moulded Fireshield FD30: A high

density particle board surrounded by timber framing. This specification may be used on Fireshield and Firemaster doors at our discretion.



#### PremCor FD30 /

FD60: PremCor is a high-density particle board core material that does not require perimeter timber framing. This design (when fitted with correct and compatible fire resisting components) is third party certified by CERTIFIRE. This specification may be used on Fireshield and Firemaster doors at our discretion.

#### Framed FD30:

A high-density particle board fire door core surrounded by timber framing. This proven design (when fitted with correct and compatible fire resisting components) is third party certified by CERTIFIRE. This specification may be used on Fireshield and Firemaster doors at our discretion.

\*Actual core construction may vary.

#### **Non-Standard Sizes**

Non-standard sizes are available on Moulded, Portfolio, Standard Veneer and Paint Grade Plus doors.

30-minute fire doors (up to 2400 mm tall) Paint Grade Plus doors are available upon request.

For further details please contact the sales office.

#### Pair Maker Kit

Available in White or Oak, suitable for use on 35mm internal doors only. White: Code 61569 Oak: Code 61570

#### **Fire Doors**

Fire doors are tested to relevant British standard or European standards and are third party certified by Warringtonfire, under the CERTIFIRE scheme. Premdor Crosby and Door-Stop International are members of the BWF Fire Door Alliance.

All fire door leaves must be hung in the correct and compatible frame and fitted with the correct and compatible components, glazed apertures, including intumescent protection and ironmongery.

Glazed Fireshield doors are supplied with clear (unwired) fire resistant glazing systems as standard, unless further options are available.

Please refer to relevant certificate and data sheet available from the Certifire website.

#### Resizing

Standard Core doors and fire doors must not be resized from the top edge as this will remove or damage the fire door label/s and traceability markings. The amount of material that our internal doors and fire doors can be resized on the stiles and threshold edge varies depending on door design and configuration.

Fire doors that are resized in excess of the specified limitations will invalidate third party certification.

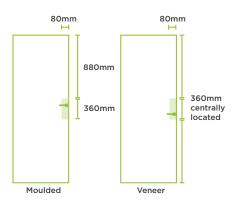
Always reference the specific limitations on resizing fire doors by referencing the certificate and data sheet available from the Certifire website.

Standard core doors that are resized in excess of the limitations may affect performance. Always reference the specific limitations detailed on the accompanying product documentation and installation instructions.

#### Lock Blocks

Standard core doors have a single lock block. The side of the door that the lock block is located is indicated by inkjet markings on the top edge of the door. Always check the location of the lock block before starting installation.

Refer to specific product information regarding compatible ironmongery specification, height and size of lock block and fitting instructions for ironmongery.



#### **Building Regulations**

It is the building designer's responsibility and not that of Masonite, to ensure that the correct fire door complies with the relevant Building Regulation guidance, and that the correct specification is used for the particular development, construction or building type used in the building.

#### Warranties

Warranties are subject to the products being handled in accordance with our instructions for storage, handling, installation, inspection, maintenance and use, and exclude ironmongery where applicable.

Failure to follow these instructions may invalidate your warranties.

This does not affect your statutory rights.

Please refer to specific product terms and conditions and warranty information for further information.

#### **Environmental Policy**

Our manufacturing and central warehouse facility in the UK is located at Barnsley and has been independently third party accredited to meet the environmental management standard ISO 14001.

All of our timber-based material suppliers are obligated to ensure that, wood is sourced in accordance with local legal forestry and logging controls and is EUTR and UKTR compliant.

The majority of timber used in our manufactured products is certified under FSC<sup>®</sup> (FSC-016232), PEFC<sup>™</sup> (PEFC/16-37-346), MTCC, CSA or SFI approval.

Please contact us for more information relating to specific door styles and designs.

#### **Storage and Handling**

Doors should be stored and handled as described in our instructions and in accordance with the BS Code of Practice, BS 8000:5 1990.

Doors should be stored flat on a minimum of three equal thickness bearers located along the door length to evenly distribute weight, avoid movement and avoid damage. Product must be kept dry and clean until immediately before finishing. Take care to ensure damage does not occur during moving or handling of doors. Do not store doors or components outside. Do not store doors or components or install in an area that may be subject to extremes of temperature or humidity. Use a dry, well ventilated building, in areas that have not been recently plastered.

It is recommended that unfinished doors be inspected for damage, fully sealed as soon as practicable after delivery. They should be sealed or primed on both faces and all four edges, and should then be fully finished, preferably before installation.

Do not paint over labels or product markings. Fire door labels should not be painted over, removed or damaged. Do not store or install in an area that may be subject to extremes of temperature or humidity. Use a dry, well ventilated building, in areas that have not been recently plastered.

It is recommended that precautions are taken to prevent moisture content build up of timber parts. Particular care is needed in centrally heated or air-conditioned buildings as the rapid change of temperature or moisture (e.g. air conditioning or central heating) can be detrimental to joinery.

It is important that any protective packaging material be left on the door for as long as is practically possible to avoid damage to door surfaces. This is particularly relevant to fully finished products.

It is recommended that if the finish is broken in any way (e.g. trimmed, drilled or cut for hinges etc.) any such exposed area should be sealed and refinished immediately.

#### Finishing

Decoration should be carried out in accordance with and as described in our installation instructions and in accordance with the manufacturers instructions of the chosen finish. Manufacture and relevant parts of BS 6150 and BS 8000 Part 5.

Products must be clean and dry prior to finishing, and ensure that moisture content equal to the conditions of the intended installation location. Always follow the manufactures instructions provided with the finishing system that is to be applied.

It is important that the finishing system is balanced by equal application to both sides at the same time to ensure that an imbalance of moisture does not occur, particularly in the decoration of doors.

The complete surface area should be fully treated with topcoat paint prior to installation. All edges and any areas that have been cut, drilled, should be fully finished to limit moisture ingress. Always follow the instructions of the specific finishing product and do not paint over fire door labels.

Masonite in the UK has no control over customer applied finishes of doors and therefore cannot accept any claims for issues/problems of any type relating to customer finishing of the doors.

Do not to use oils (e.g. Danish oil), waxes, polishes or dyes, as they may not adequately seal the door. Coatings must be regularly maintained to prevent a breakdown of the protective surface finish, which could lead to deterioration of the door.

#### Installation

Doors should be installed as described in our installation instructions and in accordance with the relevant parts of BS Code of Practice, BS 8000:5 and BS 8214 (fire door installation).

#### **Fire Door Installation**

Always refer to the specific installation instructions for the specific product. Instructions are supplied with the product and are also available at www.masonite.co.uk

Further information regarding installation methods is provided in the fire door certificates, and data sheets specific to the product being installed. It is important to always follow the instructions to ensure certification is maintained. Certificates and data sheets can be accessed from the Warringtonfire website.

Incorrect installation, the use of incompatible (non certificated) components, or exceeding limitations detailed on the specific accompanying certificate or data sheet will invalidate certification and can affect product performance and may present a safety risk.

#### The Fitting of Ironmongery

When fitting locks and latches in fire and non-fire doors, it is important to ensure that the construction and performance of the door is not adversely affected. Ensure you follow the relevant installation instructions and supporting product documentation, including the certificate ad data sheet to confirm location, fixings and any additional intumescent protection required.

#### The Selection and Fitting of Ironmongery and Intumescent Protection in Fire Doors

Information regarding compatible components, method and location of fitting ironmongery and associated intumescent protection and seals is provided in the fire certificate and accompanying data sheet.

Some items of ironmongery require additional intumescent protection. Reference the fire door certificate and accompanying data sheet to ensure compatible intumescent product and fixings are used, in the correct location.

Exceeding any of the limitations or using incompatible components will invalidate certification and may affect product performance and may present a safety risk.

#### **Glazed Apertures in Fire Doors**

Fire doors must not be glazed on site, as this will invalidate certification, may affect product performance and present a safety risk. Always order fire door product with glazed apertures as Masonite in the UK offers a wide variety of glazed aperture styles and designs. Please reference specific product information for available specifications or contact us for further information.

It is recommended that any glazed aperture requirements are highlighted at time of ordering to ensure the work is undertaken under the factory production control system and certification is maintained. Premdor Crosby, part of the Masonite group is third party certificated by Certifire for the preparation and installation of components into apertures in fire doors, doorkits and doorsets.

#### **Other Apertures in Fire Doors**

Fire doors may be required to contain a number of other apertures for items such as eye viewers, letter plates, and air transfer grilles or other items or ironmongery; however, there are specific limitations related to these components. These limitations can include the specification of compatible component, the location, fixings and intumescent protection where required. The certificate and data sheet should be referenced to ensure all limitations are upheld and certification is maintained. Exceeding these limitations may invalidate certification and impact on product performance.

Please highlight any other aperture requirements at time of order to ensure the work is undertaken under the factory production control system and certification is maintained.

Exceeding any of the limitations or using incompatible components will invalidate certification, may affect product performance or present a risk to safety. Please reference the certificate and data sheet, available to download from the Warringtonfire website.

#### General External Door & French and Folding Doorset Specification

## External Flush & Glazed Fire Doors

#### **Door Specification**

Standard Core doors:  $44mm(1^{3}/4'')$ Fireshield doors - FD30:  $44mm(1^{3}/4'')$ Firemaster doors - FD60:  $54mm(2^{1}/8'')$ 

#### Construction

External Flush doors are lipped on both long edges with additional timber blocks to support the fixing of ironmongery.

#### Recommendations

Doors used in exterior positions can face particularly harsh environmental conditions.

Porches or canopies can provide additional protection. It is recommended that regular maintenance is undertaken on the surface finish, to ensure that a suitable level of protection is maintained, and to limit damage or distortion.

#### Glazing

Standard Core doors (non-fire) are supplied aperture only (unglazed). All Fireshield FD30 doors are supplied with clear wired fire rated glass to maintain certification.

Glass openings have equal side margins.

#### Beading

Unglazed (non-fire) flush doors are supplied with bead packs as standard.

#### **Door Finishing**

Flush doors are ready for on-site paint finishing and must be fully finished on faces, all edges and ironmongery rebates before installation.

Factory priming is available on F1X face only.

There can be no guarantee against moisture ingress/loss related problems (such as swelling, shrinkage, wrapping, splits and open joints) if the door is not correctly coated with a quality exterior door finish specifically formulated to protect exterior doors.

It is recommended not to use nonpermeable coatings on exterior doors. If using a water-based product, this may lift the fibers of the timber veneer. It is also not recommended to use stain, waxes, polishes, dyes or oils (e.g. Danish oil) as they do not properly seal the door and can lead to delamination of the veneer. Do not apply varnishes to the door as due to resinous nature of some hardwoods there can be adhesion problems causing a breakdown in the coating.

Doors are not treated with preservative. Decoration must be carried out in line with BS 6150 and BS 8000 Part 5.

#### **Weather Protection**

To ensure door and door frame provide adequate performance in exposed situations, it is recommended that installation is within a porch or canopy. This is particularly critical with open in doors and pairs.

#### **Letter Plates**

Please ensure all letter plates are installed in line with the relevant fire certification and are Certifire approved fire resisting design.

#### Warranties

Warranties are subject to the products being treated in accordance with our instructions for storage, handling, installation, maintenance and use and exclude ironmongery where applicable.

Failure to follow these instructions may invalidate your guarantee and invalidate certification. This does not affect your statutory rights.

Please refer to specific product and component guarantees for further information.

#### French and Folding Doorset Specification

#### Construction

Doors are 54mm thick. Doors and frames are manufactured using an engineered timber construction and have a solid hardwood core and 1.2mm thick oak or hardwood timber veneer on each visible surface.

Sets are supplied complete with doors, frame, cill, hardware, threshold, locks, handles, weather and draught seals.

Oak folding doors are supplied with a fully finished oak cill, hardwood folding doors are supplied with a fully finished hardwood cill both with aluminium threshold for drainage.

#### **Finished Frame Sizes**

The finished frame height is 2090mm for both French and folding doorsets.

#### Handing

French sets open outward and are not reversible. The left door is the slave door (viewed from the outside) and the door to the right is the access door (viewed from the outside). Bifold sets are open outwards and are reversible.

#### Glazing

The 24mm double glazed units incorporate special Low 'E' thermal glass with an argon filling to enhance the thermal performance, the doubleglazed units are fitted into the doors so there is no glazing required on site.

Please contact Masonite for further information regarding glass specification, including safety requirements.

#### Hardware

Supplied with polished chrome handles and stainless steel hardware.

All sets incorporate a 3 point insurance rated PAS 23/24 tested lock on the main access door and lockable slide bolt on the inside.

#### Fitting

All sets are supplied unassembled for on-site assembly with full fitting instructions included.

#### Finishing

The sets have been factory finished with 3 coats of high-build microporous finish applied and ready to install on site without further finishing. The finish incorporates UV protection.

It is very important that the finish on your doorset is inspected and maintained regularly. This will maintain the protective finish.

The length of time between re-coating depends greatly on exposure to

weather and the direction the sliding/ folding doors face. The coating will last longer in a sheltered position. However, if the site is south facing, or in a heavy weather exposure area, we recommend checking for break down regularly after purchase and re-coating if necessary.

We recommend that your doorset is maintained and refinished using suitable medium or high-build exterior grade wood finishes. In addition, it's better to refinish as soon as you see any breakdown of the finish. Don't wait until it's too late and the finish has completely broken down as this may allow moisture into the timber and affect the performance.

We do not recommend the use of yacht varnish, waxes or oil applications to pre-finish our doorsets for external use.

#### Weather protection

All our sets incorporate double weather and draught seals.

#### **Thermal efficiency**

The Building Regulation Part L rating of the whole set is 1.4 (FD) & 1.5 (bifold) W/m2•K which passes the regulations for refurbishment, extensions to existing dwellings or new build homes. The Low 'E' glass used has a 1.1 W/m2•K rating.

Please note that the 'U' values are indicated alongside products for guidance only. Values shown are independently tested by an accredited testing company. The 'U' value indicates thermal efficiency (W/m2•K). The lower the rating can result in greater energy saving. For further information see relevant Building Regulation guidance.

#### **'U' Values**

Bifold Part 'L' 1.5 W/m2•K, Glass 1.1 W/m2•K

French Door Part 'L' 1.4 W/m2•K, Glass 1.1 W/m2•K

#### **Guarantees**

Guarantees are subject to the products being treated in accordance with Masonite instructions for storage, handling, installation, inspection and maintenance and use, and exclude ironmongery where applicable. Failure to follow these instructions may invalidate your guarantee and invalidate relevant certification of the product. This does not affect your statutory rights.

Guaranteed for 10 years against door and hardware manufacturing defects. Factory fitted glass carries a 10-year guarantee.

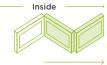
#### Handing and Brickwork Sizes

Choose between left and right handing – There is no need to order left or right opening sets as our folding sets are all reversible and this can be chosen when the set arrives on site. All our folding doors fold outside to allow maximum use of space in your room.

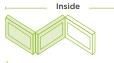
Brickwork sizes and how your folding doors open.

#### 3 door configuration

6' Brickwork size 1800 x 2100mm 7' Brickwork size 2100 x 2100mm 8' Brickwork size 2400 x 2100mm 9' Brickwork size 2700 x 2100mm



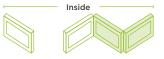
Looking from outside right hand opening



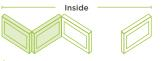
Looking from outside left hand opening

#### 4 door configuration

10' Brickwork size 3000 x 2100mm



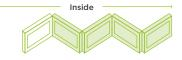
Looking from outside right hand opening



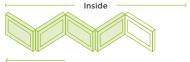
Looking from outside left hand opening

#### 5 door configuration

12' Brickwork size 3600 x 2100mm



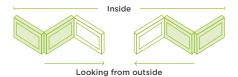
Looking from outside right hand opening



Looking from outside left hand opening

#### 6 door configuration

14' Brickwork size 4200 x 2100mm 16' Brickwork size 4800 x 2100mm



#### External Door Storage, Handling, Installation, Maintenance and Use

#### **Storage and Handling**

Doors and doorsets should be stored and handles as prescribed in BS Code of Practice BS 8000 5 1990.

Doors and doorsets should be kept dry and clean inside the polythene packaging until immediately before painting/staining. Do not store or install in an area which may be subject to extremes of temperature or humidity. Use a dry well ventilated building in areas which have not been recently plastered.

Doors that are destined to be installed in environments that have high temperature or humidity environmental range should be slowly conditioned to the intended environment to avoid warping or distortion.

Please inform us at the time of tender and order whenever doors are needed for such buildings.

The testing and rapid switching on and off of heating during the construction is detrimental to joinery.

Doorsets are heavy. Make sure that there is sufficient labour to handle doors and components.

- Ensure that employees are trained in manual handling heavy objects.
- Doorsets must be lifted evenly and securely to avoid any bending or damage of components or frames.
- Protective wrapping should be kept in place as long as possible.
- Consider fully any handling risk, including danger from glazed panels.

#### Installation

It is essential that doors be fully sealed and any air gaps plugged immediately after delivery. They should be sealed and knotted and primed on both face and all four edges, and should then be fully finished, preferably before installation. Any surface subsequently cut should be fully finished before the door is fixed into position, this particularly applies when end grain is exposed. This may not detract from the protective performance; however, a regular regime of maintenance should be undertaken to ensure natural wear and tear of surface finishes is maintained to ensure performance.

It is essential that if the preservative seal is broken in any way (e.g. trimmed, drilled or cut for letterbox, hinges etc.) then any such exposed area should be preservative treated, painted or stained.

#### **Decorative Finished Products**

Coated surfaces require regular maintenance and cleaning at least annually to remove surface pollution. Some 'chalking' of the finish may occur over time due to natural erosion of the microporous paint finish. This may not detract from the protective performance; however, a regular regime of maintenance should be undertaken to ensure natural wear and tear of surface finishes is maintained to ensure performance.

On occasion timber can exude natural resins that can appear after installation. This is a natural process and can be limited by selection of appropriate surface finishing system.

Discolouration can occur which will require attention and maintenance to retain the aesthetics and integrity of the coating. On occasion timber products may exude resin after installation. Typically if resin is present this 'bleeding' cannot be prevented. Discolouration can occur which will require attention and maintenance to retain the aesthetics and integrity of the coating. Resin exudation is excluded from our performance guarantee.

Environmental conditions and exposure can vary significantly according to location. South facing elevations and coastal sites will reduce to some extent the finish life to first maintenance. Our guarantees are intended to cover reasonable average UK conditions.

#### Finishing

Decoration should be carried out in accordance with and as described in our installation instructions and in accordance with the relevant part of BS 6150 and BS 8000 Part 5.

Products must be clean and dry prior to finishing, having a moisture content which is no greater than the average for the intended location. Always follow the manufacturer's instructions provided with the stain or paint which is to be applied.

The use of dark coloured paint finishes should be avoided on all softwood external joinery to avoid adverse deterioration due to exposure to high temperature environmental conditions. A neutral colour undercoat should be considered when it is desired to finish frames in pastel shades.

It is important that the finishing system is balanced by equal application to ensure that an imbalance of moisture does not occur, particularly in the decoration of doors.

The complete surface area should be fully treated with a suitable topcoat paint or stain prior to installation. To ensure adequate coverage at least three coats of topcoat paint/stain needs to be applied. All edges, rebates for glazing and any areas which have been cut, drilled, etc. must be fully painted/stained to the same standard as the rest of the door.

It is recommended not to use oil (e.g. Danish oil) waxes, polishes or dyes as they do not properly seal the door and can lead to delamination of the veneer or surface fibers.

Coatings must be regularly maintained to prevent a breakdown of the protective paint or stain finish which can lead to moisture ingress/loss and deterioration of the door.

#### Maintenance

At annual intervals or more frequently if necessary, inspect and lubricate all ironmongery, hinges, pivoting and sliding parts. Inspect the condition of the decorative and glazing systems on all external joinery at maximum intervals of one year and carry out remedial work as required.

Please contact us for detailed information regarding specific care, maintenance and inspection requirements, including the compatible specification of replacement parts.

#### Weather protection

It is recommended that exterior doors which are in exposed areas should be protected by a canopy or porch.

Please note: Finger-jointed materials may be used in manufacture, enhancing product stability.

#### Terms & Conditions

(1) 'The Company' means Premdor Crosby (1) The Company means Premor Cross Ltd and shall include any principal agent successor or assignee of the same and 'the Customer' means the person, firm or company to whom a quotation is addressed or whose order is accepted by the Company and 'the goods' means the product of the Supplier which is the subject of such quotation or order. subject of such quotation or order.

(2) All prices quoted by the Company (2) All prices quoted by the Company are based upon these Conditions of Sale and reflect the limitations upon the Company's liability which they contain. Should any customer wish to contract with the Company otherwise than on the terms of such Conditions of Sale concil arrorgement can be made and special arrangements can be made and a revised price quoted by the Company. (3) In the absence of any such special arrangement (which shall not bind the Company unless made in writing and signed on the Company's behalf by a person duly authorised for that purpose) all quotations authorsed for that purpose) an quotations given and all contracts made by the Company and any additions or amendments thereto shall be subject to these Conditions of Sale which supersede and shall be taken to override any terms or conditions proposed or stipulated by the Customer.

(4) No agent or salesman of the Company has on behalf of the Company or to transact business other than on the (unamended) terms of these Conditions of Sale.

#### 2. Limits of contract

No binding contract is created until an order is accepted by the Company and all prior correspondence or oral communications are to be regarded as superseded and not forming part of the contract. Prices quoted are subject to revision for errors and omissions at any time.

#### 3. Agents

The term 'agent' as applied to those persons firms or companies either in the United Kingdom or elsewhere with whom United Kingdom or elsewhere with who the Company has made arrangements for the sale of its goods is a nominal one, and indicates only that they are local representatives appointed for the convenience of customers and through whom enquiries or orders may be received and dealt with by the Company.

They are not authorised by the Company to incur any liability, give any guarantee or warranty, make any representations or transact any business whatsoever on behalf of the Company other than the offering for sale of the Company's goods upon the terms of these Conditions 4. Technical data

All drawings, descriptive matter, price lists or advertisements, whether or not supplied with this quotation or tender are approximate only and intended merely to give a general idea of the goods described therein and shall Idea of the goods described therein and shall not form part of the contract. The Company offers its designs for the Customer's approval. Unless supplied or approved by the Company it undertakes no responsibility for sites or foundations, or for any framework or support, or for compliance with any local but laws or startstream compliance or for the bye-laws or statutory regulations, or for the of ulfilment of any special requirements which the Customer may be bound to observe or fulfil. Copyright in any such items as are referred to shall remain with the Company.

#### 5. Title

The implied undertakings as to title etc. set out in Section 12 of the Sale of Goods Act 1978 shall be express terms of the contract between the Company and the Customer 6. Price

(1) Unless a quotation or tender has been submitted the price of the goods shall be the price ruling at the date of despatch notwithstanding any price specified in any order or order acceptance.

(2) If a quotation or tender has been submitted by the Company it will accept orders which are received within the time limit specified therein at the price stated in that quotation or tender.

(3) The price of the goods shall be subject other taxes and the cost of any special packing required by the Customer.

(4) Any increase in costs or expenses arising from any act or omission or any special requirements of the Customer or any modifications made at the Customer's request may, at the Company's option, be charged to the Customer

(5) A delivery charge will be payable where the order value is less than the minimum ordervalue required at time of ordering as stated in the Company's "Delivery Charges" document, available on request. The Seller shall determine the

route and method of carriage and any special requirements of the Buyer shall be subject to an additional charge

#### 7. Variations To Specifications

The Company reserves the right to constantly review its products and to alter and improve the specifications or dimensions of the components or materials used to substitute other components or materials of substitute other components or materials or similar strength, specification, dimensions or quality, either when the components or materials specified are not readily available or the Company considers that the substituted components or materials are a reasonable alternative or improvement to the components or materials specified the components or materials specified. 8. Delivery

(1) Any time or date for the despatch or delivery for goods or for the completion of work whether specified in the Company's quotation or otherwise given by the Company shall be taken as an estimate made by the Company in good faith but shall not be binding upon the Company either not be binding upon the Company either as a term of the contract or otherwise. In no circumstances shall the Company be liable for any loss or damage sustained by the Customer in consequence of failure to deliver within such time or by such date or in consequence of any other delay in deliveny burgers caused including. in delivery however caused, including Customers' refusal to take delivery

(2) Unless otherwise agreed in writing delivery shall be made at the premises specified by the Customer or the Customer's carrier. Subject to Condition 8

(3) the risk in the goods shall pass to the Customer upon delivery. It is the Customer's responsibility to dispose of all packaging after delivery.

(4) The Company may deliver the goods in installments and separate contract upon the terms of these Conditions of Sale. (5) If delivery of the goods is delayed through any act or omission of the Customer, the Company may put the goods into storage at the Customer's risk and expense

(6) The Customer undertakes to inspect the goods upon delivery and shall be deemed to have accepted the goods upon the earlier of payment in full for the goods or one month after the delivery has been made if the Company has (i) not been notified of the Customer's refusal to accept the goods or (ii) pursuant to such a claim has not complied with condition 9 below.

(7) The Company reserve the right to apply charges in the event of delivery in accordance with the terms of these Conditions of Sale is refused by the Customer

#### 9. Loss or damage in transit

(1) Where the Customer wishes to adjust the invoiced value for goods delivered by the Company, in respect of a claim against the Company for (i) goods lost in transit or (ii) edge damage to goods in transit or (iii) any edge damage to goods in transit or (III) any other damage to goods that is reasonably identifiable at the time of the delivery, then the Customer must provide details of the claim in writing on the face of the delivery note that accompanied the goods.

(2) Where the Customers claim relates to (i) damage that cannot be reasonably identified at the point of delivery or (ii) the goods delivered are incorrect in that the goods delivered are incorrect in that they vary in style or description from the Customer's order or the details contained in the delivery note, then the Customer must inform the Company in writing within 72 hours of the delivery being made.

(3) Any liability which the Company may incur for loss of or damage to the may incur for loss of or damage to the goods whilst in transit shall in no case exceed the invoice value of the goods and in no circumstances shall the Company be liable for any indirect or consequential loss however caused.

#### 10. Payment

(1) Unless otherwise agreed in writing, all (1) Unless otherwise agreed in writing, all accounts shall be paid net at the Company's registered office on or before the last day of the month following the date of the Company's invoice. Cheques and money orders shall be made payable to or to the order of the Company. Only the Company's official receipt will be treated as valid.

#### Time shall be of the essence.

(2) The Company shall be entitled to charge interest on all overdue accounts at a rate of 2% per month above the base rate from time to time of National Westminster Bank plc on the outstanding balance. 11. Passing of property

(1)The goods shall remain the sole and absolute property of the Company until such time as the Customer shall have paid to the Company the agreed price together with the full price of any other goods the subject of any other contract with the Company provided that the

Company at its sole discretion may upon expiry of the six month period from the date of the Company's invoice release its title to the goods the subject of the invoice without notice to the Customer

(2) The Customer acknowledges that the Customer is in possession of goods solely as bailee for the Company until such time as the full price thereof is paid to the Company together with the full price of any other goods the subject of any other contract with the Company.

(3) Until such a time as the Customer becomes the owner of the goods, the Customer will store them on his premises separately from the Customer's own goods or those of any other person and in a manner which makes them readily identifiable as the goods of the Company (4) The Customer's right to possession of the goods shall cease if he, not being a company, commits an available act of bankruptcy or if he, being a company does anything or fails to do anything which would entitle a Tails to do anything which would entitle a Receiver to take possession of any assets or which would enable any person to present a petition for winding-up. The Company may for the purpose of recovery of its goods enter upon any premises where they are stored or where they are reasonably thought to be stored and may repossess the same.

(5) Subject to the terms hereof the Custome (b) Subject to the terms hereof the Custome is licensed by the Company to agree to sell the Company's goods, subject to the express condition that such an agreement to sell shall take place as agents and bailee's for the Company whether the Customer sells on his own account or not and that the action agreement of the section. the entire proceeds thereof are held in trust for the Company and are not mingled with other monies and shall be at all times identifiable as the Company's monies.

(6) If the Customer has not received the proceeds of any such sale, he will upon being called upon so to do by the Company, within seven days thereof assign to the Company all rights against the person or persons to whom the Customer has supplied the goods. 12. Suspension or cancellation of deliveries

(1) If the Customer shall fail to pay to the (1) If the Customer shall fail to pay to the Company on the due date any sum payable hereunder, or shall have a receiving order in bankruptcy made against him, or make any arrangement with his creditors, or being a body corporate shall have a receiver appointed or if any order shall be made or any resolution passed for winding up the same, the Company may, without prejudice to its other rights, demand immediate payment by the Customer of all upnaid accounts and by the Customer of all unpaid accounts and suspend further deliveries and cancel this and any other contract between the Company and the Customer without any liability attaching to the Company in respect of such suspension or cancellation and debit the Customer with any loss sustained thereby (2) If the Customer cancels

his order the Company shall be entitled to recover any loss

sustained thereby from him (3) The Company reserve the right to apply charges in the event of refused deliveries.

#### 13. Returns

The Company's policy on returns is covered in the "Product Returns Procedure" document, available on request, which should be considered part of these Terms and Conditions.

#### 14. Guarantee

(1) The Company undertakes to repair or replace, at the option of the Company. any goods manufactured by the Company, any goods manufactured by the Company which are shown to be defective in materials or workmanship within twelve months of delivery. Provided that the Company shall be under no liability under the said guarantee if (a) the Customer has not paid in full for the goods or (b) the Customer has executed or attempted to execute repairs or alterations attempted to execute repairs or alterations to the goods which are not authorised by the Company or has failed in any other respect to store the goods correctly or has mishandled the goods or failed to adhere strictly to the terms of hereof or (c) the Company has not been notified of any defect within one month of the defect hereomica paragraft month of the defect becoming apparent. (2) This guarantee is extended

#### only to the original

Customer purchasing the goods from the Company and may not be assigned without the prior written consent of the Company. Any claim against the Company under Condition 14 must be made in writing to which forms part of the Company's Quality procedures and will be made available by the Company in a timely manner.

(3) Should a Customer claim, made against the Company under the terms of the Guarantee, be rejected by the Company then the Company reserves the right to

levy an administration fee, equal to the levy an administration fee, equal to the costs incurred by the Company during the processing of the Claim or £100, whichever is the higher value. The Customer must pay the administration fee within 30 days of the Customer being notified by the Company that the claim has been rejected. 15. Exclusion of liability

(1) The Company's guarantee is provided by the Company and accepted by the Customer in substitution for all express or implied representations conditions and warranties statutory or otherwise as to (a) the stated quality satisfactory nature fitness for purpose durability or performance of the goods and (b) the standard of the Company's workmanship and the stated quality satisfactory nature fitness durability or performance of any materials used in connection therewith and all such representations conditions and warranties are hereby expressly excluded. (1) The Company's guarantee is provided

(2) Except for any liability which it may incur (2) Except for any liability which it may incur for death or personal injury resulting from negligence the Company shall not be liable in any manner whatsoever whether in contract, in tort, in misrepresentation or otherwise for any consequential or other loss damage or injury however caused which may arise out of or in connection with the supply of goods to or the execution of any work for the Customer (including goods supplied and the Customer (including goods supplied and work executed under the said guarantee) 16. Lien

The Company shall have a general lien in respect of all sums due from the Customer upon all goods to be supplied to such Customer or upon which work has been done on the Customer's behalf and, upon 14 days written notice to the Customer, may sell such goods and apply the proceeds towards the satisfaction of the sums due to the Company.

#### 17. Forcemajeure

If the performance of the contract by the Company shall be delayed by any circumstances or conditions beyond the control of the Company the Company shall have the right at its option (a) to suspend further performance of the contract until such time as the cause of the delay shall no longer be present or (b) to be discharged from further performance of and liability under the contract and if the Company Under the contract and if the Company exercises such right the Customer shall thereupon pay the contract price less a reasonable allowance for what has not been performed by the Company and the Company shall not be liable for any loss other then the original exerctive pair for any const than the price already paid for any goods not supplied less the Company's expenses

#### 18. Severance

If any condition herein shall be deemed void for any reason whatsoever, but would be valid if part of the wording thereof were deleted any such condition shall apply with such modifications as may be necessary to make it valid and effective 19. 'Deals as consumer'

Nothing in these Conditions shall affect the statutory rights of a customer who in relation to the Company 'deals as consumer' as defined in Section 12 of the Unfair Contract Terms Act 1977 or any amendment or modification thereof.

#### 20. Legal construction

This contract shall be constructed in accordance with English Law and shall be subject to the jurisdiction of the English Courts. and

#### 21. Export terms

(1) Where the goods are supplied for exportfrom the United Kingdom, the provisions of this clause shall apply subject to any special terms agreed in writing between the Customer and the Company.

(2) The Customer shall be responsible (2) The Customer shall be responsible for complying with any legislation or regulations governing the importation and/or sale of the goods into or in the country of destination and for the payment of any associated duties or taxes.

(3) The Customer shall arrange for testim and inspection of the goods prior to collection/ delivery and the Company shall have no liability in respect of any defect in the goods which would have been apparent on inspection and which is claimed after delivery, or in respect of any damage during transit.

(4) Unless otherwise agreed in writing the goods shall be delivered ex-works and the Company shall not be obliged to give notice to the Customer that the goods have been so delivered.

### Index

#	
1 Panel Smooth Glazed Moulded	36
1 Panel Smooth Moulded	26
2 Panel Arch Top Textured Moulded	28
2 Panel Smooth Moulded	28
4 Panel Bi-fold Textured	30
4 Panel Smooth/Textured Moulded	29-30
5 Panel Smooth Glazed Moulded	37
5 Panel Smooth Moulded	31
5 Panel Vertical Glazed Moulded	37
5 Panel Vertical Moulded	27
6 Panel Bi-fold Smooth/Textured	32 & 33
6 Panel Smooth/Textured Moulded	32-33
A	
American Black Walnut Flush Veneer	22
American White Oak Flush Veneer	23
Anegre Flush Veneer	20
Apartment Entrance Doorsets	60 & 61
Ash Flush Veneer	22
В	
Beech Flush Veneer	20
Bi-fold Interior Doors	30, 32 & 33
C	
Canadian Door Range	39
Charcoal Grey 4 Line Horizontal Portfolio Veneer Match	17
Charcoal Grey Horizontal Portfolio Veneer Match	17
Contact Us	98
D	
Defining Doors	8 & 9
Defining Spaces	10 & 11
Door-Stop International	70-75
Door-Stop International Doorsets	70-75 56-87
Doorsets	56-87
Doorsets DorFab	56-87 56-63
Doorsets DorFab Door-Stop International Fire Doorsets	56-87 56-63 64 & 65
Doorsets DorFab Door-Stop International Fire Doorsets Duel Certified Doorsets	56-87 56-63 64 & 65 64 & 65
Doorsets DorFab Door-Stop International Fire Doorsets Duel Certified Doorsets Durador Vertical Portfolio Veneer Match	56-87 56-63 64 & 65 64 & 65
Doorsets         DorFab         Door-Stop International Fire Doorsets         Duel Certified Doorsets         Durador Vertical Portfolio Veneer Match         E         European Ash Flush Veneer         External Doorsets	56-87 56-63 64 & 65 64 & 65 14 22 66-87
Doorsets         DorFab         Door-Stop International Fire Doorsets         Duel Certified Doorsets         Durador Vertical Portfolio Veneer Match         E         European Ash Flush Veneer	56-87 56-63 64 & 65 64 & 65 14 22
Doorsets         DorFab         Door-Stop International Fire Doorsets         Duel Certified Doorsets         Durador Vertical Portfolio Veneer Match         E         European Ash Flush Veneer         External Doorsets         External Fire Doorsets         External Fire Doorsets         External Fire Doorsets	56-87 56-63 64 & 65 64 & 65 14 22 66-87 64 & 65 47
Doorsets         DorFab         Door-Stop International Fire Doorsets         Duel Certified Doorsets         Durador Vertical Portfolio Veneer Match         E         European Ash Flush Veneer         External Doorsets         External Doorsets	56-87 56-63 64 & 65 64 & 65 14 22 66-87 64 & 65
Doorsets         DorFab         Door-Stop International Fire Doorsets         Duel Certified Doorsets         Durador Vertical Portfolio Veneer Match         E         European Ash Flush Veneer         External Doorsets         External Fire Doorsets         External Fire Doorsets         External Flush         External Flush         External Flush         External French & Folding Doorsets         F	56-87 56-63 64 & 65 64 & 65 14 22 66-87 64 & 65 47 82-87
Doorsets         DorFab         Door-Stop International Fire Doorsets         Duel Certified Doorsets         Durador Vertical Portfolio Veneer Match         E         European Ash Flush Veneer         External Doorsets         External Fire Doorsets         External Fire Doorsets         External Fire Doorsets         External Flush         External Flush         Fix Flush - External	56-87 56-63 64 & 65 64 & 65 14 22 66-87 64 & 65 47 82-87 47
Doorsets         DorFab         Door-Stop International Fire Doorsets         Duel Certified Doorsets         Durador Vertical Portfolio Veneer Match         E         European Ash Flush Veneer         External Doorsets         External Fire Doorsets         External Fire Doorsets         External French & Folding Doorsets         F         F1X Flush - External         F2X Flush - External	56-87 56-63 64 & 65 64 & 65 14 22 66-87 64 & 65 47 82-87
Doorsets         DorFab         Door-Stop International Fire Doorsets         Duel Certified Doorsets         Durador Vertical Portfolio Veneer Match         E         European Ash Flush Veneer         External Doorsets         External Fire Doorsets         External Fire Doorsets         External Fire Doorsets         F         FIX Flush - External         F2X Flush - External         F4X Flush - External	56-87 56-63 64 & 65 64 & 65 14 22 66-87 64 & 65 47 82-87 47 82-87 47 47
Doorsets         DorFab         Door-Stop International Fire Doorsets         Duel Certified Doorsets         Durador Vertical Portfolio Veneer Match         E         European Ash Flush Veneer         External Doorsets         External Fire Doorsets         External Fire Doorsets         External Fire Doorsets         FX Flush - External         F1X Flush - External         F2X Flush - External         F4X Flush - External         Flush Glazed Fire Doors - Internal	56-87 56-63 64 & 65 64 & 65 22 66-87 64 & 65 47 82-87 82-87 47 47 47 50 & 51
Doorsets         DorFab         Door-Stop International Fire Doorsets         Duel Certified Doorsets         Durador Vertical Portfolio Veneer Match         E         European Ash Flush Veneer         External Doorsets         External Fire Doorsets         External Fire Doorsets         External Fire Doorsets         F         F1X Flush - External         F2X Flush - External         F1xsh - External         F1xsh Clazed Fire Doors - Internal         Folding - External	56-87 56-63 64 & 65 64 & 65 22 66-87 64 & 65 47 82-87 82-87 47 47 47 50 & 51 85 & 87
Doorsets         DorFab         Door-Stop International Fire Doorsets         Duel Certified Doorsets         Durador Vertical Portfolio Veneer Match         E         European Ash Flush Veneer         External Doorsets         External Fire Doorsets         External Fire Doorsets         External Fire Doorsets         F         F1X Flush - External         F2X Flush - External         F4X Flush - External         Flush Glazed Fire Doors - Internal         Folding - External         French - External	56-87 56-63 64 & 65 64 & 65 22 66-87 64 & 65 47 82-87 82-87 47 47 47 50 & 51
Doorsets         DorFab         Door-Stop International Fire Doorsets         Duel Certified Doorsets         Durador Vertical Portfolio Veneer Match         E         European Ash Flush Veneer         External Doorsets         External Fire Doorsets         External Fire Doorsets         External Fire Doorsets         External Flush         External Flush         External French & Folding Doorsets         F         F1X Flush - External         F2X Flush - External         F4X Flush - External         Flush Glazed Fire Doors - Internal         Folding - External         French - External         G	56-87 56-63 64 & 65 64 & 65 22 66-87 64 & 65 47 82-87 47 82-87 47 47 50 & 51 85 & 87 84 & 86
Doorsets         DorFab         Door-Stop International Fire Doorsets         Duel Certified Doorsets         Durador Vertical Portfolio Veneer Match         E         European Ash Flush Veneer         External Doorsets         External Fire Doorsets         External Fire Doorsets         External Fire Doorsets         External Flush         External Flush         External Flush         F1X Flush - External         F2X Flush - External         F4X Flush - External         Flush Glazed Fire Doors - Internal         Folding - External         French - External         G         Glazed Canadian Range	56-87 56-63 64 & 65 64 & 65 22 66-87 64 & 65 64 & 65 47 82-87 47 47 47 47 50 & 51 85 & 87 84 & 86
Doorsets         DorFab         Door-Stop International Fire Doorsets         Duel Certified Doorsets         Durador Vertical Portfolio Veneer Match         E         European Ash Flush Veneer         External Doorsets         External Fire Doorsets         External Fire Doorsets         External Fire Doorsets         External Flush         External Flush         External French & Folding Doorsets         F         F1X Flush - External         F2X Flush - External         F4X Flush - External         Flush Glazed Fire Doors - Internal         Folding - External         French - External         G         Glazed Canadian Range         Glazed Flush Veneer Fire Doors	56-87 56-63 64 & 65 64 & 65 22 66-87 64 & 65 47 82-87 47 47 47 47 47 50 & 51 85 & 87 85 & 87 84 & 86 39 50, 51 & 53
Doorsets         DorFab         Door-Stop International Fire Doorsets         Duel Certified Doorsets         Durador Vertical Portfolio Veneer Match         E         European Ash Flush Veneer         External Doorsets         External Fire Doorsets         External Fire Doorsets         External Fire Doorsets         External French & Folding Doorsets         F         F1X Flush - External         F2X Flush - External         F4X Flush - External         Flush Glazed Fire Doors - Internal         Folding - External         G         Glazed Canadian Range         Glazed Flush Veneer Fire Doors         Glazed Manhattan Range	56-87 56-63 64 & 65 64 & 65 14 22 66-87 64 & 65 47 82-87 47 47 47 47 47 47 50 & 51 85 & 87 84 & 86 39 50, 51 & 53
Doorsets         DorFab         Door-Stop International Fire Doorsets         Duel Certified Doorsets         Durador Vertical Portfolio Veneer Match         E         European Ash Flush Veneer         External Doorsets         External Fire Doorsets         External Fire Doorsets         External Fire Doorsets         External French & Folding Doorsets         F         F1X Flush - External         F2X Flush - External         F4X Flush - External         Flush Glazed Fire Doors - Internal         Folding - External         G         Glazed Canadian Range         Glazed Flush Veneer Fire Doors         Glazed Manhattan Range         Glazed Moulded Range	56-87 56-63 64 & 65 64 & 65 14 22 66-87 64 & 65 47 82-87 47 47 47 47 47 47 50 & 51 85 & 87 84 & 86 39 50, 51 & 53
Doorsets         DorFab         Door-Stop International Fire Doorsets         Duel Certified Doorsets         Durador Vertical Portfolio Veneer Match         E         European Ash Flush Veneer         External Doorsets         External Fire Doorsets         External Fire Doorsets         External Fire Doorsets         External French & Folding Doorsets         F         F1X Flush - External         F2X Flush - External         F4X Flush - External         Flush Glazed Fire Doors - Internal         Folding - External         G         Glazed Canadian Range         Glazed Flush Veneer Fire Doors         Glazed Manhattan Range         Glazed Moulded Range         H	56-87 56-63 64 & 65 64 & 65 14 22 66-87 64 & 65 47 82-87 82-87 47 47 47 47 50 & 51 85 & 87 85 & 87 84 & 86 39 50, 51 & 53 40 & 41 34-43
Doorsets         DorFab         Door-Stop International Fire Doorsets         Duel Certified Doorsets         Durador Vertical Portfolio Veneer Match         E         European Ash Flush Veneer         External Doorsets         External Fire Doorsets         External Fire Doorsets         External Fire Doorsets         External Flush         External Flush         External French & Folding Doorsets         F         F1X Flush - External         F2X Flush - External         F1ush Glazed Fire Doors - Internal         Folding - External         French - External         G         Glazed Canadian Range         Glazed Flush Veneer Fire Doors         Glazed Manhattan Range         Glazed Moulded Range         H         Horizontal 4 Line Smooth Glazed Moulded	56-87 56-63 64 & 65 64 & 65 22 66-87 64 & 65 47 82-87 82-87 47 47 47 50 & 51 85 & 87 85 & 87 84 & 86 39 50, 51 & 53 40 & 41 34-43
Doorsets         DorFab         Door-Stop International Fire Doorsets         Duel Certified Doorsets         Durador Vertical Portfolio Veneer Match         E         European Ash Flush Veneer         External Doorsets         External Fire Doorsets         External Fire Doorsets         External Fire Doorsets         External French & Folding Doorsets         F         F1X Flush - External         F2X Flush - External         F4X Flush - External         Flush Glazed Fire Doors - Internal         Folding - External         G         Glazed Canadian Range         Glazed Flush Veneer Fire Doors         Glazed Manhattan Range         Glazed Moulded Range         H	56-87 56-63 64 & 65 64 & 65 14 22 66-87 64 & 65 47 82-87 82-87 47 47 47 47 47 50 & 51 85 & 87 84 & 86 39 50, 51 & 53 40 & 41 34-43
Doorsets         DorFab         Door-Stop International Fire Doorsets         Duel Certified Doorsets         Durador Vertical Portfolio Veneer Match         E         European Ash Flush Veneer         External Doorsets         External Fire Doorsets         External Fire Doorsets         External Flush         External French & Folding Doorsets         F         F1X Flush - External         F2X Flush - External         F4X Flush - External         Flush Glazed Fire Doors - Internal         Folding - External         French - External         G         Glazed Canadian Range         Glazed Moulded Range         H         Horizontal 4 Line Smooth Glazed Moulded         Horizontal 4 Line Smooth Moulded	56-87 56-63 64 & 65 64 & 65 14 22 66-87 64 & 65 47 82-87 82-87 82-87 47 47 50 & 51 85 & 87 85 & 87 84 & 86 39 50, 51 & 53 40 & 41 34-43
Doorsets         DorFab         Door-Stop International Fire Doorsets         Duel Certified Doorsets         Durador Vertical Portfolio Veneer Match         E         European Ash Flush Veneer         External Doorsets         External Fire Doorsets         External Fire Doorsets         External Fire Doorsets         External Flush         External Flush         External French & Folding Doorsets         F         F1X Flush - External         F2X Flush - External         Flush Glazed Fire Doors - Internal         Folding - External         French - External         G         Glazed Canadian Range         Glazed Flush Veneer Fire Doors         Glazed Manhattan Range         Glazed Moulded Range         H         Horizontal 4 Line Smooth Glazed Moulded	56-87 56-63 64 & 65 64 & 65 14 22 66-87 64 & 65 47 82-87 82-87 82-87 47 47 47 50 & 51 85 & 87 85 & 87 84 & 86 39 50, 51 & 53 40 & 41 34-43

Internal Flush Paint Grade	44-46
Internal Flush Veneers	18-23
Internal Moulded Door Range	24-33
К	
Koto Flush Veneer	20
L	
Ladder Smooth Glazed Moulded	37
Ladder Smooth Moulded	26
Light Grey Horizontal Portfolio Veneer Match	16
Light Grey 2 Stile Portfolio Veneer Match	16
Light Grey 4 Line Horizontal Portfolio Veneer Match	16
Lipped Paint Grade Plus	45
M	
Manhattan Glazed Moulded	40-41
Manitoba 6 Light Glazed Moulded	39
Moulded Panel Door Range	24-33
Moulded Glazed Range	34-43
Moulded Glazed Fire Doors	55
N	

0	
Oak French & Folding Doorsets	84 & 85
Oak 2 Stile Portfolio Veneer Match	14
Oak Flush Veneer	23
Oak Vertical Portfolio Veneer Match	14
Ontario 10 Light Glazed Moulded	39
Option Plus	88 & 89
P	
Paint Grade Plus	45
Paint Grade Glazed Fire Doors	54
Popular Paint Grade	46
Portfolio Collection	12-17
Pressed Glazed Moulded	42
Product Index	5
S	
Sapele Flush Veneer	22
Secured by Design Doorset	60 & 61
Sliding (Folding) Doorsets - External	85 & 87
Solidor	76-81
Solid Rebated (SRB) Doorsets	62-63
SoundSecure Doorsets	60-61
SpeedSet Plus Doorsets	58-59
SRB Doorsets	62-63
Steamed Beech Flush Veneer	20
Storage, Handling & Installation	92 & 95
Т	
Technical Information	90-95
Terms & Conditions	96
Trends	10-11
V	
Veneer Match (Portfolio) Collection	12-17
Veneer Flush Range	18-33
Vertical 5 Panel Textured Glazed Moulded	37
Vertical 5 Panel Textured Moulded	27
W	
Walnut Flush Veneer	22
Walnut Vertical Portfolio Veneer Match	15
Walnut 2 Stile Portfolio Veneer Match	15
White French & Folding Doorsets	86-87
White Oak Flush Veneer	23

### Contact Us

To place or enquire about an order use the details below:





Premdor Internal Doors, Internal Doorsets, French and Folding

Address: Premdor, Birthwaite Business Park, Huddersfield Road, Darton Barnsley S75 5JS

Telephone: 0844 209 0008

Facsimile: 0844 371 5334

For orders / order amendments email: barnsleysales@masonite.com

For general enquiries email: ukenquiries@masonite.com

Website: masonite.co.uk



#### **External Doorsets**

Address: Door-Stop International Limited Export Drive, Huthwaite Notts NG17 6AF

Telephone: 01623 446336

Facsimile: 01623 553892

#### Email:

sales@door-stop.co.uk partsorder@door-stop.co.uk customerservices@door-stop.co.uk

For orders / order amendments email: doors@door-stop.co.uk

Website: door-stop.co.uk



#### External Doorsets (Retail Enquiries)

Address: Solidor Limited, Solidor House Smithpool Road, Fenton Stoke-on-Trent NST4 4PW

Telephone: 0808 163 4774

Email: enquiries@solidor.co.uk

Website: solidor.co.uk

### How to Code Your Internal Door Order

#### **Internal Door Orders**

- 1. Select the numeric code for the chosen door; Interior 6 panel moulded 762 x 1981 x 35mm = 12411
- Select any options required e.g. white factory paint face finishing.

#### How to place your order

Orders can be placed in various ways:

- 1. Order by fax
- 2. Order by post.
- 3. Order by email.
- 4. Order by E.D.I.

(contact us for details).

The information needed to process your order:

- 1. Your company name and address.
- 2. An order number.
- 3. A postcoded delivery address (including a contact name and telephone number).

For each item ordered:

- 1. The product and any option.
- 2. The quantity required.
- 3. The price per unit.
- 4. Quotation number if relevant.

#### **Delivery Lead Times**

Delivery lead time indications are given subject to the availability of materials and production loadings. Whilst every effort will be made to achieve these dates, they may vary without notice.

#### Amendments and Cancellations

Any order amendment or cancellation will not be accepted without prior written agreement, and a charge will be levied for any specific costs incurred.

#### Delivery

Masonite in the UK delivers across mainland UK on a published multidrop schedule based on key order days for the delivery address postcode area. Please note that delivery dates may change and will vary around bank holidays. Details of the current delivery arrangements can be obtained from Masonite (UK).

Please supply post code details when ordering to avoid unnecessary delay.

Premdor Crosby Limited reserve the right to amend or implement carriage charges, minimum order quantities and storage costs for deliveries to yard or site (including charges for scheduled deliveries that are rejected at delivery point).

For site deliveries please contact the sales office for prices and terms and conditions.

#### **After Sales**

Masonite in the UK prides itself in providing a complete after sales package. Our after sales service can be contacted through the Sales Office or email aftersales@masonite.com

#### Environmental Chain of Custody

Please note that where products are supplied with third party environmental accreditation, it is the purchaser's responsibility to ensure continuity of certification as required through the supply chain.

### Marketing Information

#### Reproduction

Drawings and photographs are intended as being illustrative only and do not represent a product offering. Colours and photographs depicted are as accurate as photographic and printing processes can allow.

#### Illustrations

Products are shown glazed and fully finished for illustration purposes only. To confirm details for particular products please check within the relevant specification section.

#### **Catalogue Supplies**

For merchant customers who wish to receive copies of our catalogues, please request with your order, or email ukcatalogues@masonite.com or visit masonite.co.uk

#### Sample Swatches

Masonite in the UK offer a wide selection of sample swatches to help you make the right choice. Email uksamples@masonite.com or visit masonite.co.uk

#### **Trade Descriptions Act 1968**

In the interest of continuous product design and improvement, Masonite in the UK reserves the right to alter specifications and descriptions or withdraw products without prior notice.

The current specifications of any product are available on request and whilst every effort is made to produce up to date literature, this catalogue should only be regarded as a guide to current specifications.

It does not constitute an offer for the sale of any particular product.



**Premdor<sup>®</sup>** Internal Doors Door-Stop International<sup>®</sup>

Composite Doorsets

**Portfolio** Internal Premium Veneered Doors Solidor<sup>®</sup> Composite Doc

**DorFab** Internal & Apartment Entrance Doorsets